

Current Science



POWERFUL seven-tube radio at factory price. Test it without spending a cent. We claim the Randolph Seven will out-perform any radio and we want you to satisfy yourself that it will. To do this, we will send you this powerful radio to try for 30 Test it for distance, clearness, ease of operation, tone and every davs. other way you can. Unless it more than satisfies you, return it to us. Every Randolph set must make good before it is sold.

Battery ALL ELECTRIC OPERATION

The Randolph Seven is sold for use with batterles or connected for operation direct to electric light socket—absolutely batteryless—no chargers or bat-teries—just plug in socket and tune in. 100% efficient either way. Its construction and performance have been tested and approved by leading radio engineers and authorities and leading radio and scientific publications.

Single Control-Illuminated Drum

One drum dial operated by one simple vernier control tunes in all stations with easy selec-tivity to tremendous volume. No overlapping of stations. Illuminated drum permits opera-tion in the dark. Volume control for finer volume modulation. This is a 7-tube tuned radio frequency receiver with power transformers and power amplification. Space wound solenoid coils Full and completely shielded. A real receiver of the highest quality. Tremendous distance, wonderful tone quality, simple to operate.

The Randolph cabinets are in themselves beautiful pieces of furniture made of carefully selected solid burl walnut. Bas-relief bronze es-cutcheon plates are mounted on the dial panel. In design and appearance it is a cabinet worthy of the high-quality radio it contains. Solid walnut beauti-fully shaped surrounds the soft verdi-green panel.

Nothing has been spared to make the Randolph Seven the leading radio receiver. We are so sure that it will surpass even your best hopes that we know how safe we are in making the 30 day free trial offer.

Read What Owners Say

I have logged more than 50 stations from coast to coast.—Lloyd Davenport, Littlefield, Texas. I have logged 52 stations from Cuba to Seattle—the set is a world beater.—J. Tampkinson, Detroit, Mich. Your set is a revelation—has all others tied to the post for distance and selectivity.—Waldo Powers, Vergennes, Vermont. On strength of its performance sold two more Vergennes, Vermont. On strength of its performance sold two more sets this week. T. Scanlow, Orlando, Florida.

Beautiful Ampliphonic Console Set

Made of the finest carefully selected solid walnut. Two-tone shaded finish. Has built-in cone loud-speaker that compares with any on the market and accurately reproduces high and low notes. Send for the folder today that shows this beautiful console in full colors and gives complete details. **Compares** with most table sets in price. For battery or ali-electric operation ready to plug in and tune in. Write for complete descriptions.

Randolph Radio Corporation 711 W. Lake St. Dept. 124, Chicago, Ill.

17

onne **BIGGEST DISCOUNTS to AGENTS and DEALERS**

RETAIL PRICE Completely Assembled

SingleControl

7-Tube

ORK either full or part time and make big money. Tremendousadvertising campaign helps you sell. Regardless of whether you have ever sold before, be sure to get our proposition. The Randolph sells on first demonstration. Men and women both can make money this easy way. Get your demonstration set for thirty days FREE TRIAL.







dial 6-tube su me price. The Ru to also been tested a ding radio engineer tiful solid finish omes in a beauting tauto engineers. band-rubbed finish. Single control. uminated Drum with space for logging. beolutely dependable and very selective. int for 30 Days Free Trial. You test it if ore you hus.

Mall Coupon Now

Mail Coupon Now The Rando opportulon are ploneers in the manufacture of racios. All of ite yas and unlimited resources have been used in covers. Because of our long and successful experience in the radio business, we sre por-fectly conlident in sending out a Randulph Radio on thail. We know what it will do, Mail on the cale and your the greatest will offer over mad.

....

USE THIS COUPON TODAY!

Randolph Radio Corporation, 711 West Lake Street, Dept. 124 Chicago, Illinois.


Na

Send me full particulars about the RANDOLPH Six and Seven-Tube Table and Console Sets with details of your 30 Day FREE Trial Offer.

Name	 · · · · · · · · · · · · · · · · · ·	 ••••••	•••••
Address			

City......State.....

Mark here () if interested in Agent's proposition.



Many times in the old days, while I trudged home after work to save carfare, I used to gaze enviously at the shining cars gliding by me, the prosperous men and women within. Little did I think that inside of a year, I, too, should have my own car, a decent bank account, the good things of life that make it worth living.

I Thought Success Was For Others Believe It Or Not, Just Twelve Months Ago I Was Next Thing To "Down-and-Out"

ODAY I'm sole owner of the fastestgrowing Radio store in town. And I'm on good terms with my banker, too—not like the old days only a year ago, when often I didn't have one dollar to knock against another in my pocket. My wife and I live in the snuggest little home you ever saw, right in one of the best neighborhoods. And to think that g year ago I used to dodge the landlady when she came to collect the rent for the little bedroom I called "home"l

It all seems like a dream now, as I look back over the past twelve short months, and think how discouraged I was then, at the "end of a blind alley." I thought I never had had a good chance in my life, and I thought I never would have one. But it was waking up that I needed, and here's the story of how I got it.

WAS a clerk, working at the usual miserable salary such jobs pay. Some-how I'd never found any way to get into a line where I could make good money.

Other fellows seemed to find opportu-nities. But-much as I wanted the good things that go with success and a decent income-all the really well-paid vacancies I ever heard of seemed to be out of my line, to call for some kind of knowledge I didn't have.

And I wanted to get married. A fine situation, wasn't it? Mary would have agreed to try it—but it wouldn't have been fair to her.

been fair to her. Mary had told me, "You can't get ahead where you are. Why don't you get into another line of work, somewhere that you can advance?" "That's fine, Mary," I replied, "but what line? I've always got my eyes open for a better job, but I never seem to hear of a really good job that I can handle." Mary didn't seem to be satisfied with the answer but I didn't know what else to tell her. tell her.

It was on the way home that night that I stopped off in the neighborhood drug store, where I overheard a scrap of conversation about myself. A few burning words that were the cause of the turning point in my lifel

With a hot flush of shame I turned and left the store, and walked rapidly home. So that was what my neighbors—the people who knew me best—really thought

"Bargain counter sheik—look how that

voice. "Bet he hasn't got a dollar in those pockets." "Oh, it's just 'Useless' Anderson," said another. "He's got a wish-bone where his back-bone ought to be."

As I thought over the words in deep humiliation, a sudden the words in deep humiliation, a sudden thought made me catch my breath. Why had Mary been so dissatisfied with my answer that "I hadn't had a chance?" Did Mary secretly hadn't had a chance?" Did Mary secretly think that too? And after all, wasn't it true, that I had a "wish-bone" where my back-bone ought to be? Wasn't that why I never had a "chance" to get ahead? It was true, only too true—and it had taken this cruel blow to my self-esteem to make me see it.

With a new determination I thumbed the pages of a magazine on the table. searching for an advertisement that I'd seen many times but passed up without seen many times but passed up without thinking, an advertisement telling of big opportunities for trained men to succeed in the great new Radio field. With the advertisement was a coupon offering a big free book full of information. I sent the coupon in, and in a few days received a bandware for page book privide in terms a handsome 64-page book, printed in two colors, telling all about the opportunities in the Radio field and how a man can pre-pare quickly and easily at home to take advantage of these opportunities. I read the book carefully, and when I finished it I made my decision.

WHAT'S happened in the twelve months since that day, as I've al-ready told you, seems almost like a dream to me now. For ten of those twelve months, I've had a Radio business of my own! At first, of course, I started it as a little profirst, of course, I started it as a little pro-position on the side, under the guidance of the National Radio Institute, the outfit that gave me my Radio training. It wasn't long before I was getting so much to do in the Radio line that I quit my measly little clerical job, and devoted my full time to my Radio business.

Since that time I've gone right on up, always under the watchful guidance of my friends at the National Radio Insti-tute. They would have given me just as much help, too, if I had wanted to follow some other line of Radio besides building my own retail business—such as broad-casting, manufacturing, experimenting, sea operating, or any one of the score of lines they prepare you for. And to think that until that day I sent for their eye-

Please Mention Radio Age When Writing to Advertisers.

opening book. I'd been wailing "I never had a chance!"

N OW I'm making real money. I drive a good-looking car of my own. Mary and I don't own the house in full yet, but I've made a substantial down payment, and I'm not straining myself any to meet the installments.

Here's a real tip. You may not be as bad-off as I was. But, think it over-are you satisfied? Are you making enough money, at work that you like? Would you sign a contract to stay where you are now for the next ten years, mak-ing the same money? If not, you'd bet-ter be *doing* something about it instead of drifting.

This new Radio game is a live-wire field of golden rewards. The work, in any of the 20 different lines of Radio, is fasci-nating, absorbing, well-paid. The Na-tional Radio Institute—Oldest and largest Badio home study school in the world— Radio home-study school in the worldwill train you inexpensively in your own home to know Radio from A to Z and to increase your earnings in the Radio field.

Take another tip—No matter what your plans are, no matter how much or how little you know about Radio—clip the coupon below and look their free book over. It is filled with interesting facts, figures, and photos, and the information it will give you is worth a few minutes of anybody's time. You will place yourself under no obligation—the book is free, and is gladly sent to anyone who wants to know about Radio. Just address J. E. Smith, President, National Radio Insti-tute, Dept. M-91, Washington, D. C.

J. E. Smith, President, National Radio Institute, Dept. M-91, Washington, D. C. Dear Mr. Smith: Please send me your 64-page free bool in two colors, giving all information a opportunities in Radio and how I o quickly and easily at home to take a of them. I understand this request p under no obligation, and that no sales call on me.	dvantage
Name	i
Address	

Town.

Everyday Mechanics	
RADIO AGE Current Science	
Established March, 1922	
Volume 7 October, 1927 Number 2	
CONTENTS FOR OCTOBER ISSUE	
Current Radio Wisdom in Tabloids 4	
Bringing the Old Super Up To Date 5	
The Thompson Super Seven	1
1928 Infradyne Presents Attractive New Features12	
The New World's Record Super Ten14	
Blueprints on Super Ten18-19	,
Amateur Radio	,
Everyday Mechanics21	
Current Science	
Independents Start Battle	
Corrected List of Broadcast Stations	
Radio Age is published monthly by RADIO AGE Inc. Member: Audit Bureau of Circulations. Publication Office, Mount Morris, Ill. 404 North Wesley Ave. Address all communications to RADIO AGE, Inc. Executive, Editorial and Advertising Offices 500 N. Dearborn Street, Chicago, Ill.	
FREDERICK A. SMITH, Editor M. B. SMITH, Business Manager	
Advertising Manager HARRY A. ACKERBURG 500 N. Dearborn St., Chicago, IU.	
Eastern Representative HEVEY & DURKEE, 15 West 44th St., New York, N. Y.	
Pacific Coast Representative CONGER & MOODY, Sharon Bldg., San Francisco, Calif. CONGER & MOODY, Higgins Bldg., Los Angeles, Calif.	
Final Advertising forms close on the 20th of the 2nd month preceding date of issue	
Vol. 7, No. 2. Issued monthly. Subscription price \$2.50 a year. Octo- ber, 1927. Entered as second-class matter at post office at Mount Morris, Illinois, under the Act of March 8, 1879.	
Copyright, 1927, by RADIO AGE, Inc.	

Chats

E HAVE developed in the Radio Age laboratory a seven tube super receiver that is remarkable for the simplicity of its construction. Notwithstanding the ease with which its parts may be assembled it produces results in tone quality, selectivity and power that one would look for in the best eight tube super.

But the most important fact about the new super is that it incorporates a new piece of equipment that has never before been called to the attention of radio fans. This feature alone would be enough to command the interest of fans all over the country. We are going to tell all about the receiver in our November issue and with the editorial text we are going to print drawings, photographs and blueprints. We suspect that this set will be the one many fans will decide to build as a foundation for their winter radio adventures. Frankly, we hope thousands will build it.

R^{ADIO} AGE has always been a magazine for the man who builds his own. We pioneered in the hook-up field five years and more ago and we have been printing hook-ups in blueprints for so long that the average fan calls us the "blueprint magazine." The thought gives us some pleasure in view of the fact that the set-makers are coming into their own again. Manufacturers who for a time devoted most of their attention to making complete sets, have returned to the business of making parts. New manufacturers with solid resources and extensive experience in manufacturing have entered the parts Home experimenters are on field. the increase. We will have constructional articles in ample volume for them in each forthcoming issue.

Frederick Smith

Editor of RADIO AGE.

Restored Enchantment



This is the Eveready Layerbilt that gives you Battery Power for the longest time and the least money.

THERE is no doubt of itradio is better with Battery Power. And never was radio so worthy of the perfection of reception that batteries, and batteries alone, make possible. Today more than ever you need what batteries give—pure DC, Direct Current, electricity that flows smoothly, quietly, noiselessly. When such is the current that operates your receiver, you are unconscious of its mechanism, for you do not hear it humming, buzzing, crackling. The enchantment of the program is complete.

Batteries themselves have improved, as has radio. Today they are so perfect, and so long-lasting, as to be equal to the demands of the modern receiver. Power your set with the Eveready Layerbilt "B" Battery No. 486. This is the battery whose unique, exclusive construction makes it last longer than any other Eveready. Could more be said? In most homes a set of Layerbilts lasts an entire season. This is the battery that brings you Battery Power with all its advantages, conferring benefits and enjoyments that are really tremendous when compared with the small cost and effort involved in replacements at long intervals. For the best in radio, use the Eveready Layerbilt.





Radio is better with Battery Power

At a turn of the dial a radio program comes to you. It is clear. It is true. It is natural. You thank the powers of nature that have once more brought quiet to the distant reaches of the radio-swept air. You are grateful to the broadcasters whose programs were never so enjoyable, so enchanting. You call down blessings upon the authority that has allotted to each station its proper place. And, if you are radio-wise, you will be thankful that you bought a new set of "B" batteries to make the most out of radio's newest and most glorious season.

NATIONAL CARBON CO., INC. I Me New York-San Francisco

Unit of Union Carbide and Carbon Corporation

Tuesday night is Eveready Hour Night—9 P. M., Eastern Standard Time

WEAF-New York W WJAR-Providence W WEEI-Boston W WDAF-Kansas City W WFI-Philadelphia W

WGR – Buffalo WCAE – Pittsburgh WSAI – Cincinnati y WTAM – Cleveland WWJ – Detroit

o WGN-Chicago burgh WOC-Davenport nnati eland WCCO { Minneapolis 5t. KSD-St. Louis WMC-Memphis WRC-Washington WGY-Schenectady WHAS-Louisville WSB-Atlanta WSM-Nashville

Pacific Coast Stations—9 P. M., Pacific Standard Time KPO-KGO-San Francisco KFOA-KOMO-Seattle KGW-Portland

Have you heard the new Victor record by the Eveready Hour Group-orchestra and singers-in Middleton's Down South Overture and Dvořák's Goin' Home?

-106-

206

Current Radio Wisdom in Tabloids

Extract from a speech by O. H. Caldwell, member Federal Radio Commission, at meeting of manufacturers in Chicago.

THERE, as I see it, is the far bigger job that faces you, the radio manufacturers, jobbers and dealers of the country,—the job of putting adequate radio service into every one of America's 22,000,-000 homes! For what will it avail the American public to have good broadcast programs and clear undisturbed reception if only a small fraction of our citizens actually have radio sets in their homes, as at present?

So far, only a bare start has been made on this huge task of equipping the Great American Family with radio, for to date we have fitted up only 6,000,000 homes with radios, out of the 22,000,000 homes on the Continent—a saturation of barely 25 per cent. Yet the people of the United States have 18,000,000 automobiles, 16,000,000 wired homes, 16,000,000 telephones, and 11,000,000 phonographs, and only 6,000,000

From an address by Admiral W. H. G. Bullard, of the National Radio Commission, read to the National Electrical Manufacturers Association.

THE craze for radio broadcasting has swept Japan and in an hour's ride from Yokohama to Tokio on the trolley, an attempt to count the antennae would make one dizzy.

Broadcasting in that country is under the supervision and regulation of the government though the broadcasting companies are privately owned. The government says what stations shall broadcast and what shall not. Every purchaser of a radio receiving set is required to pay the government a tax which cannot even be considered moderate. It is a yen (50 cents in gold) a month, and the government, after retaining its share based on the cost of administration and clerical work necessary to collect it, returns to owners of the broadcast stations the remainder and prorates the amount among the different stations which it has licensed. This provides a considerable amount for each station and allows the administration of each station to acquire the best talent possible for educational and entertainment purposes. Moreover, all the transmitting stations are opened freely to any government bureau or office that wishes to broadcast events which the government desires to inform the public.

Extract from a speech by U. S. Senator C. C. Dill, author of the Senate radio bill, at the Northwest convention of the American Radio Relay League, in Spokane, Wash.

* *

WHETHER or not the law will eventually permit us to forbid ownership of frequencies is still

in question. Once started along that line it would not be long before all available frequencies would be taken up and the free development of radio rendered impossible. Of course the framers of the Constitution could have in mind no such problem, but the attempt is being made to cover it with the clause permitting regulation of interstate commerce.

From an interview with David Sarnoff, Vice-President and General Manager, Radio Corporation of America.

THE Radio Corporation of America was formed to play its own part in the development of the radio art and the radio industry. Essentially, we are an operating and sales organization, vitally concerned also with research and manufacture. We are not merely a patent holding or a licensing company.

We are licensing competitors under patents necessary for the type and character of set upon which they have built their business.

While it is true that our own line this year will cover every type of modern radio set, fact remains that we have specialized in the development and manufacture of super-heterodyne sets. It is the one element in our line that most distinguishes it from competitive radio equipment. To divide the use of our super-heterodyne patents would be almost to offer our trademark for competitive exploitation.

In the second place, the super-heterodyne is a circuit of such finely-balanced electrical precision that to give these patents to other manufacturers would be to "sell" rather than to "deliver." The high character of the several types of radio equipment now on the market is not the result of patent development alone—manufacturing experience, equipment and organization are also important factors.

The fact is significant that while a number of manufacturers have succeeded with other types of sets covered by our patents, there is no successful imitation of the super-heterodyne circuit.

* * *

From an interview with Mrs. Lotta Harrauff, who was crowned Queen of American Radio at the Radio World's Fair last year:

UR Radio Commission has had a hard task thrust upon it and we cannot be certain of the result until colder weather comes, when distant reception is to be had, and until that time comes I do not believe anyone is qualified to say that the assignment of wave lengths is, or is not a failure. Personally I do think that the best results will be gained by the changing of wave lengths.

Living in the center of the United States, I have tuned in stations from every direction consistently, and my belief is that the broadcasting stations must be put into zones and the hours divided. We will not be too harsh with our Radio Commission for their's is a tremendous task, but we would ask that they come to this part of the country and make tests. What would be perfection in New York would be chaos here.

100

From an article by E. E. Free, Ph. D. special contributor to Radio Age on Scientific subjects:

* * *

ADIO echoes that probably travel entirely around the earth before they are heard have been noticed by British radio amateurs who listen to the powerful transmitting station PCJJ at Eindhoven, Holland. This station has been relaying English broadcast programs and listeners have heard two distinct sounds for each note; one a fraction of a second later than the other, as though some kind of echo were present in the transmitting studio. A similar effect is heard sometimes in music halls the acoustic properties of which are bad, one sound coming directly from the singer or player and the echo of this sound arriving an instant later from the walls or ceiling of the room.

In the case of the PCJJ radio program, such echoes originating in the broadcasting studio have been proved not to occur and it is believed that the second sound heard by the listeners is due to a radio wave which travels around the earth. It is thus delayed a fraction of a second, so that it arrives slightly after the wave which crosses the Channel directly from Holland to England. The speed of radio waves is believed to be so great that such a wave would pass entirely around the earth in about one-seventh of a second. This would make the radio-echo that much later than the direct wave; a difference corresponding to a real echo cast by a wall about seventy-five feet away.

* * *


Transmission of tables of figures by wire in a manner to avoid errors is described in a telephone company magazine:

HE Bell Laboratories Record, an internal publication of the scientific laboratories of the Bell Telephone System, describes a recent instance in which a collection of important numerical data had to be sent hurriedly from Los Angeles to New York City. The figures were typewritten on sheets of paper and carefully checked. These sheets were then transmitted by wire, just as a photograph would be transmitted. The entire process being automatic, no mistakes in the figures were possible. The copies received in New York were unquestionably true copies of the original documents in Los Angeles. Some experts predict that methods of transmitting written or printed documents will be perfected so that all telegrams will be sent in this way instead of by the present translation into code and back again into words.

4

101

ann



Jewelers' Time Signal Amplifier incorporated in Superheterodyne receiver

Bringing the Old Super Up to Date

ARKING back to the old days of the UV-1716 transformer-when that item was the only available one at the disposal of the broadcast listener that could be used as an intermediate transformer in super-heterodyne construction, and following this circuit to the present day, it is apparent, above all other things, that a proper intermediate amplifier is the very key to the whole super-heterodyne situation. Realizing this and also taking into consideration the added density of broadcast station population it is not hard to see that receivers of this type constructed sometime ago were not built to function to the point of present day standards, especially as far as selectivity and sensitivity -which means DX reception-is concerned. Two principal factors are responsible for this, first the situation that concerns intermediate frequency transformers, the other the broadcast situation. Up to the present time the builder of a super-heterodyne was always forced to rely upon individual units for the construction of the intermediate amplifier-usually three or four transformers-most of the time selected out of random stock—and at other times on transformers which were sold as being peaked but which when assembled and in operation had entirely different characteristics in the receiver than when they were matched. This resulted not only in a lack of selectivity and sensitivity, far from the real possibilities of a super-heterodyne circuit, but in many cases resulted in a tone quality with which discriminating fans were not satisfied because of the cutting of the side bands owing to improper peaking.

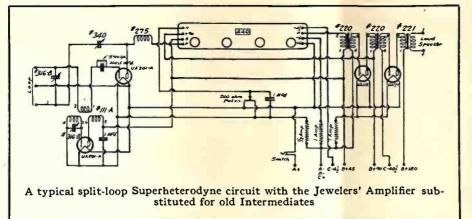
It is generally conceded by all of those who have studied the various characteristics of receiver designs on the market that the super-heterodyne principal of reception allows not only the sharpest of tuning and the ability to reach out farther than any other circuit, but to make these possibilities a reality requires 100% efficiency in each of the circuits that comprise the whole. On the other hand, a super-heterodyne that served our purpose two or three years ago with broad intermediates, is no longer able to cope with present day broadcasting conditions because where we had one station three years ago we probably have ten today. The old set with broad intermediates was sharp enough for the condition of those days but now the set probably will not even be able to break through where broadcasting stations abound, especially in localities like New York and Chicago. There is also another item that has not been mentioned before and that is the increase in power used by broadcasting stations and this in congested areas has further handicapped the older receiver while, on the other hand, this condition with a really sharp set of intermediates if anything has been "pie" for the super built for present day broadcast reception.

We now find upon the market a Jewelers' Time Signal Amplifier which adapts itself effectively to a super-heterodyne intermediate amplifier and through the use of which all of the difficulties experienced in this particular section of the receiver are overcome. This Jewelers' Time Amplifier consists of three stages of R. F. amplification and a detector-a unit designed primarily for the jewelry trade in receiving the time signals from station NAA-Arlington -whose wavelength is 2677 or 112 K.C. This unit is constructed to automatically tune in that station and no other-sharply peaked to NAA frequency and with a band so narrow as to prevent interference from any other station. As one fan remarked

recently, this amplifier used as an intermediate unit in a super in reality amounts to a "band-pass amplifier." How this works out can best be realized when we stop to consider that the signal band in this amplifier is but 10, sometimes 7 K. C. wide. As all broadcast stations are separated at least by 10 K. C. this unit is by far the most selective and sensitive that has been on the market.

The amplifier is peaked and wired and ready to hook into the circuit. The four component circuits of the amplifier are peaked as one unit instead of four, in other words, our intermediates can be treated as one unit rather than a number as previously. Large air core transformers with a tremendous amplification gain are used in every stage-the secondaries all being tuned with matched fixed condensers. Each stage is individually shielded and the entire assembly is housed in a copper and brass catacomb which does away absolutely with any possibility of interaction of circuits or the pick up of parasitic noises. The amplification gain as measured in laboratory tests exceeds considerably that of any amplifier that can be built of individual parts for here is found an amplification gain of 10 per stage or a total amplification factor of 10,000 for the unit with the unit non-critically adjusted.

This Jewelers' Time Signal Amplifier being absolutely complete in itself (with the exception of tubes) contains all of the parts that are usually found in an intermediate frequency amplifier. In the assembly in addition to the four large air core transformers are four tube sockets, four fixed tuning capacities (one across the secondary of each transformer), two bypass condensers, of 1 mf. capacity and one fixed condenser of .002 mf. capacity. 6



In adapting the time signal amplifier to super-heterodynes that have been built previously our task is very simple. The outward appearance of the old set can remain exactly as it now is, the controls in no way being different. This is of considerable importance because it means that the new catacomb can be dropped right into the receiver in place of the old I. F. amplifier. As a matter of fact there is but one control for the time signal amplifier, the oscillation control which is simply the conventional potentiometer. In substituting this efficient time signal amplifier, therefore, in place of our old intermediates the front end of our super and the A. F. amplifier remains exactly as it was. The customary first detector and oscillator stage are not affected, the catacomb merely displacing the old intermediate stage and the second detector. Inasmuch as the Jewelers' Time Amplifier is but 15" long, 5" wide and 3" deep we will usually be able to displace the units which are being removed and find room to spare. The audio amplifier system of the receiver, providing of course that it delivers the tone quality that we demand today, remains intact exactly as it is.

On the Jewelers' Time Amplifier we will find eight binding posts, four on the left hand side and four on the right. The left hand side binding posts are marked N, +90, B and P. The N terminal is connected to the center arm of the potentiometer on our panel and controls the oscillation of the intermediates (a 1/2 or 1 mf. bypass condenser connects across the arm and minus end of the potentiometer). We all know that with an intermediate amplifier the closer we approach to the oscillating point (toward the negative side), the more sensitive the receiver becomes and with a proportionate volume increase. This control works exactly the same in the time signal amplifier as it does with ordinary intermediates. The +90 terminal connects to the 90 volt B battery line. The terminal marked B connects to the 45 volt battery line and the terminal marked P is the one that is connected to the plate of the tube socket of our first detector-this carrying the signal from the detector tube to the first stage of the time amplifier. A choke coil should be included in this lead, such as the S-M 275, if a split loop circuit is used.

On the right hand end are four terminals marked $-4\frac{1}{2}$, P, -6 and +6. The terminal marked $-4\frac{1}{2}$ goes to the negative of our $4\frac{1}{2}$ volt detector C battery. Rectification of the signal in what then becomes our second detector, which is the detector in the time amplifier, is brought about by the use of a C battery rather than by a grid condenser and leak, because of the advantages of greater handling capacity. The P terminal carries our signal to the first audio transformer. The -6 terminal is negative A battery lead and the +6 terminal is the one going to the positive side of the A battery. In the time signal amplifier we will find that the negative A terminal is grounded, in other words, the entire housing as well as the shields in the housing that separate each stage from the other are connected to A-

Inasmuch as the Jewelers' Time Amplifier is completely wired the matter of bringing an old super-heterodyne up-to-date requires but a very few hours. In all probability it will take longer to tear out the old intermediates than to substitute this new unit. With this substitution the old superheterodyne is not only brought up to date but a careful search of what the market affords has also definitely demonstrated that there is nothing to be had that will give the results of the renovated receiver. As has already been said the Jewelers' Time Amplifier with an amplification factor of approximately 10,000 gives us an amplification gain in the intermediate stages far beyond that to be found in ordinary amplifiers. Comparative laboratory tests have shown that through the use of the time signal amplifier owing to its tremendous per stage gain, distant stations could be brought in with loud speaker volume barely audible with other sets with an equal number of tubes. The selectivity is such that in Chicago it will allow reception of out of town stations within 10 K. C. of powerful locals.

90,000,000 Radio People

Approximately 90,000,000 of the 1,000,-000,000 people living within the world's constant radio reception area receive radio broadcast programs, in some form according to a report on potential markets for receiving sets by Lawrence D. Batson, Electrical Equipment Division, Department of Commerce.

About 18,000,000 receiving sets are now in use, according to Batson, who estimates that 200,000,000 sets would be required to service all of the people within the constant reception area on a basis of five members to each family.

Fifty-seven foreign countries now maintain regular broadcast service with Canada, Cuba, Russia, Sweden, Australia, Germany, United Kingdom, Argentina, and Mexico ranking first in order of number of broadcasting stations maintained and regularly operated.

Radio broadcasting, according to Batson, has attained as great importance in international, national, and family life abroad as it has in the United States, all circumstances considered, and has now been recognized by all of the principal foreign governments as an important means of disseminating entertainment, information, and instruction.

Radio programs have a striking similarity all over the world and it is not without some basis of possibility that programs broadcast throughout the whole universe may be expected to prove more popular than those of local origin, the report states.

More news and some direct advertising find place in foreign programs and government communications are formally presented to the people through the microphone, but in general a typical American program is likewise typical for any part of the world, according to Batson.


Congestion of broadcasting stations has occurred so far only in the United States, Canada, and Europe. Mexico City, Buenos Aires, Sydney, and Melbourne and a few other cities having sufficient number of stations to require particular attention to wave lengths in order to prevent interference but their problem has been simplified in these places by the fact that the full wave band is available. These cities are favored, too, by the fact that there are no other stations operated in close proximity to the city limits, according to the report.

North America and Europe have broadcasting stations scattered throughout the inhabitable area. South America is well served except in the interior and the extreme northwestern part of the continent. Other developments are spotty except in Australia and New Zealand where stations are well distributed.

Some foreign countries regulate radio broadcasting on a strictly commercial basis with broadcasting corporations holding exclusive or quasi-exclusive concessions. Where such regulation is enforced, owners of receiving sets are usually assessed a fee for reception privileges, according to Batson.

In countries where monopolies do not obtain, any person or firm showing satisfactory general qualifications is granted permission to operate a broadcasting station. In a few countries where unusual political or economic conditions prevail, the possession of broadcasting and reception equipment is rigidly denied, according to the report.

> SEE NOVEMBER ISSUE FOR SUPERHET CIRCUIT WITH NEW FEATURES



Back panel and baseboard view of the Thompson Super Seven, showing the compact and neat arrangements of parts

The Thompson Super Seven

Incorporating the Latest Ideas in Tone Quality and Selectivity By SIDNEY J. THOMPSON

I N DESIGNING the seven-tube super described in this article the two main objectives were to devise a superheterodyne receiver which would possess the excellent qualities expected of this most interesting of radio receiving instruments but which would combine this satisfactory result with a low cost.

Considerable experimental work was

done and many intermediate transformers were tried. Some of these were low-priced transformers which were immediately discarded because of their lack of ability to reach the standard demanded by the designer for this receiver.

It finally appeared that the only alternative was to produce a super that could deliver the goods but to proceed blindfolded,

	List of Parts for the Thompson Super Seven		
1	Silver Marshall No. 340 Midget Condenser	.\$ 1.	50
	Silver Marshall Tube Sockets, 50c ea		
2	Silver Marshall Drum Type Dials No. 805, \$3.00 ea	6.	00
	Pair Silver Marshall Brackets		70
1	Yaxley Filament Switch		50
	Yaxley Imp. Jacks, 25c pr.		25
	Yaxley 2 L Resistance		15
	Yaxley 3 L Resistance		15
	Yaxley 30 Ohm Rheostat		35
	Tobe .006 Condenser		45
	Tobe 1 mfd. Condenser		90
	Tobe .002 Condenser		40
	Tobe .00025 Condenser		35
	Tobe .001 Condenser		40
2	Halldorson Precision Iron Core No. 540 Transformers, \$6.00 ea.	. 12.	00
1	Halldorson Precision No. 541 Filter Transformer	6.	00
2	Halldorson Overtone Audio Transformers, \$6.00 ea.	12.	00
1	Halldorson Overtone Output Transformers	6.	00
1	7x21 Panel drilled and engraved	3.4	10
1	9x20 sub panel drilled and engraved	4.	95
1	3 meg. gridleak		50
1	Resistor Mounting		35
2	Camfield .0005 mfd. Condensers, \$6.00 ea.	12.	00
10	X. L. Spring Binding Posts 15c ea.	1.	50
1	Ellis Oscillator Coupler	. 3.	00
	Spring Socket		75
		-	_
	Total	\$78.	55
W	Then aerial and ground operation is desired in preference to a loop.	Use	
1	No. 2 Ellis Antenna Coupler	\$ 21	n

so far as cost was concerned. This would have defeated us in trying to reach one of our chief objectives.

As a last resort, several manufacturers of high grade products were called upon and the cooperation of their engineering staffs requested. Then there began an elimination contest which was to result finally in the selection of a combination of quality parts to produce the two desired results. No attention whatsoever was paid to the products used, for the engineers were instructed to produce the finest reasonably priced superheterodyne that could be built with quality products.

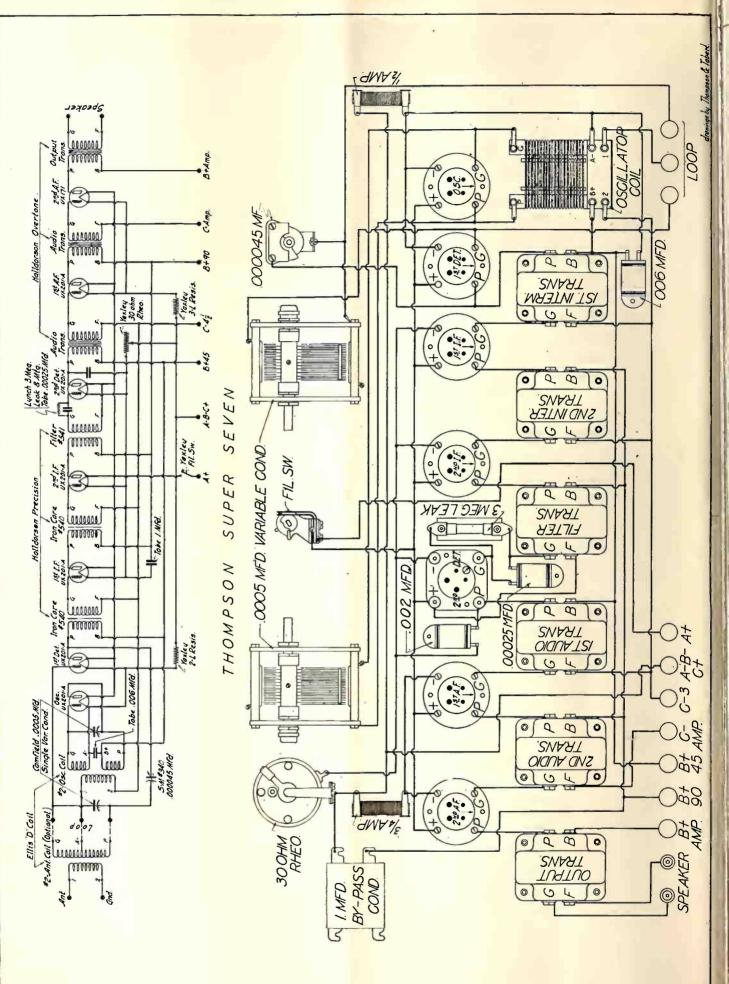
Tonal Quality and Overtones

Let us consider what is required to produce true rendition of the original broadcast. It is not a difficult matter to obtain excellent high note reproduction, likewise it is not difficult to obtain excellent low note reproduction.

Audio amplifying systems can be developed to accentuate either high or low notes. In a great many cases it is more pleasing to accentuate, for instance, the low base notes. To some this accentuation gives a soft deep tone that is rather pleasing. Other tastes for music frequently vary the other way, preference being given to accentuation of the higher notes. Obviously, neither one of these systems can produce perfect reproduction of the original broadcast and neither one would satisfy a trained musician.

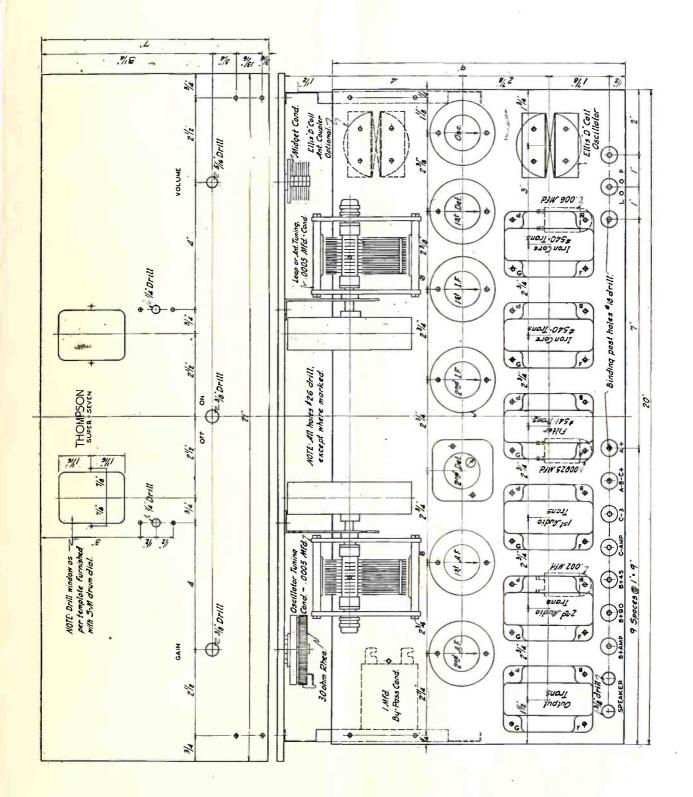
The perfect audio system then would be one wherein the loud speaker and the Audio Transformers were so balanced that a flat amplification curve is obtained not for the Audio system alone nor for the loud speaker, but for the entire combination of receiving set and speaker.

The output from the loud speaker should represent, in other words, a perfectly flat



RADIO AGE for October, 1927

8



line giving even amplification throughout the entire audible range. This range should take in at least eight thousand cycles, for in many instances true amplification of frequencies of seven to eight thousand cycles are required. Should they be left out entirely, as is frequently the case, the result is powerful base note amplification, fair amplification of the middle register, but a suppression of the high notes with a corresponding disastrous loss in shadings and overtones of the voice.

Overtone amplification is obtained in but one manner. The ability of the Audio Transformers to produce an output energy which does not over accentuate nor suppress any frequencies. This allows full amplification of both high or low notes together with any given intermediate frequencies and the overtones are recreated. Only in this way is it possible to obtain perfect amplification accurately following the true shadings of the artist's voice.

When an Audio amplifying system over amplifies some frequencies and suppresses others, the same effect will appear in the overtones where the rich deep shadings and life of music are produced. If the amplifying system does not faithfully reproduce the weak delicate shadings of the overtones they will become entirely unlike the original, for even the faintest trace of under or over amplification on a very delicate overtone gives a false reproduction of the most important element of music.

The system of amplification used in this receiver has been worked out according to the above theory. The overtones that distinguish the work of an amateur between that of our old masters have received the greatest consideration throughout the entire receiver and the result of this consideration is truly a revelation in the faithful reproduction of music that is thrilling both to the music lover and D. X. hound alike.

Precision Selectivity

The problem of selectivity alone is somewhat easily overcome, but to obtain selectivity, tonal quality and distance combined is a decidedly different problem. To obtain selectivity and still pass a wide enough frequency requires an extremely careful balancing of the component parts of the receiver. It is necessary, in order to retain amplification over the entire audible range that we have a band of at least ten kilocycles in which to work. If we increase the selectivity beyond this point, we immediately enter the field of reproduction and begin to cut side bands of the music and loss of high audio frequencies is the result.

The problem, therefore, is to get as close as possible to the point where we do not cut side bands. When this is done we have reached what might be called the peak of selectivity. We can go no further. This point can be only obtained by precision peaking of the filter transformer to cut off on either side of the ten kilocycle band, five kilocycles each side of the peak.


We continually see glowing reports of hair splitting selectivity, knife edge selectivity, and so forth, but to the seasoned engineer and I hope eventually to the fan and set builder all of these superlative adjectives mean but one thing—"hokum" —for the very simple reason that any Super can be designed so selective that a station cannot even get through.

Yes! Knife edge and hair splitting selectivity, but is it of any value to the fellow who wants to get stations with a smooth comfortable ease without interference and maintain the finest tonal quality? This can only be done, not by freakish transformers nor freakish methods of filtering, but by precision methods of calibrating.

Sensitivity

Sensitivity is rather difficult to define. It might be likened to the acceleration of a motor car. Its chief requirement is that every part in the receiver operates at maximum efficiency. Coupled with this, of course, is the number of R. F. stages used. The number of stages, or the number of tubes as one might wish to look at it, is, however, rather poor guide as to the sensitivity of a receiver.

As an illustration of this, a set may be built using ten or twelve tubes, each tube operating perhaps only 50 per cent efficient. The over all result in sensitiveness then, we will say, would be little better than a five tube receiver. For this reason, it is



The handsome simplicity of the completed receiver as enclosed in cabinet is shown above

far more important that the efficiency of each stage of amplification be taken into consideration more so than the number of tubes used in the receiver.

The machine described used only seven tubes but the efficiency of every tube is as high as it is possible to attain.

Constructional Details

The first step in the construction of the receiver is a careful study of the different diagrams.

On page 8 is the schematic from which a bird's-eye view of the receiver and circuit may be obtained.

On page 8 is the pictorial wiring diagram. A study of this diagram before beginning the wiring is advised. All parts have been marked on this drawing to conform as closely as possible with the general layout plan and no trouble should be experienced in wiring the receiver from this drawing.

On page 9 is the layout and drilling plan. Again every instrument has been marked to indicate its location in the receiver. From these drawings the builder may if he wishes build the set on a wooden baseboard, for the arrangement of parts allows sufficient room to place all parts above the sub-panel.

While the use of a wooden baseboard will decrease the cost somewhat the slight extra cost for a bakelite sub-panel is well worth while from a standpoint of appearance.

The sub-panel is not mounted directly against the front panel but should be one and one-half inches from the front to allow room for the rheostat.

• Looking at the diagram on page 9 The left hand condenser is the oscillator and the right hand one the antenna or loop.

Volume and Oscillation Control

There is only one rheostat in the entire receiver; this controls the volume and also any tendency of the R. F. tubes to oscillate. This rheostat being used in the R. F. tubes alone does not effect the tonal quality of the receiver when the volume is decreased and at the same time allows control of volume from a whisper to maximum with smooth variation.

For the sake of simplicity binding posts have been used throughout the entire receiver. A Yaxley cable could very nicely be worked in, however, at the rear of the panel and the leads all brought direct to the cable.

Antenna or Loop Operation

Either an antenna or a loop may be used. The loop will give somewhat better selectivity on local stations but of course does not have quite the range of the aerial and ground. When a straight wire antenna is used the additional coupling coil is required and should be connected as shown in the schematic diagram of page 8, however, if the set is to be operated on a loop antenna the Ellis antenna coupler may be left off the sub-panel.

The pictorial wiring does not show the connection of the antenna coupler. When this is used it should be mounted directly behind the first detector tube socket. The few simple connections required will be seen on the schematic diagram. The G. A. and P. leads of the coupler are connected to the loop binding posts or if an antenna will be used regularly the loop binding posts may be used for the antenna and ground and the coupler connections made in the receiver permanently.

Oscillator Condensers

Care should be taken to connect the rotor plates of the oscillator condenser to the plate terminal of the tube, and the stator plates to the grid. This will eliminate body capacity.

C Battery

The use of a C battery has been very liberal, a C bias being used on the R. F. tubes in preference to the usual potentiometer. This method is slightly more efficient and due to the fact that it decreases the B battery consumption there is practically no danger of the set motor boating on a B eliminator.

Intermediate Stages

One point that will probably strike the fan as being contrary to the general trend is the use of two iron core transformers and one filter. It was mentioned earlier that the sensitivity of a super depended primarily upon the efficiency of each R. F. stage. By using two long wave iron core transformers with a very high R. F. gain the efficiency or amplification is brought up very high. In order to obtain the desired selectivity with this system the filter transformer carefully designed by precision methods. Its amplification cuts off very sharp on either side of a ten kilocycle band.

Beginning the Construction

The foregoing points have been covered in order that the builder may have a more general idea of the points to watch for in the construction of the receiver. The list of parts should now be procured and then carefully examined to see that all parts are in good order. Construction can now be begun.

The front panel should be started first. The condensers should be mounted then the rheostat, filament switch and regenerative condenser. If both condensers are the same it will be necessary to reverse the shaft in one of the Camfield condensers first. This can be done by removing the cover nut at the back of the condenser, loosening up the set screw that holds the shaft and then pushing the shaft through to the other side. Tighten up the set screw again and replace the nut on the reverse side.

After the front panel has been assembled lay it aside and proceed with the assembly of the baseboard. By following the layout diagram this operation will be very simple and should not take more than an hour. The Ellis oscillator coupler should be left until the last so that it will not be damaged. When the parts are all mounted on the base board wiring can be started.

Wiring the Receiver

It is advisable to wire the baseboard first, without the front panel attached. The wiring can be done in progressive stages beginning with the first detector. The leads for the front panel must be left quite long. When the subpaned is fully wired mount the front panel and connect the

Cloyd Clevenger, world war ace and now pilot of the Alexander Airport, Denver, who gives aviation lessons to radio listeners

leads to the controls on the front panel, and the receiver is then ready to test.

Tubes

U. X. 201 A tubes or their equivalent should be used throughout the entire receiver with the exception of the last stage where a 171 power tube is recommended.

If the wiring has been carefully done, there is no reason why the set should not operate perfectly from the very start. It may be necessary to vary slightly the "C" battery voltage but it will be found in most cases, if the tubes used are O. K., that the three volt "C" bias for the radio frequency tubes as shown on the diagram will be correct.

Should a "B" battery eliminator be used, one of sufficient output should be obtained, capable of delivering at least one hundred and eighty volts at about forty mills, since this is what the Thompson Super Seven will draw when a 171 power tube is used on the last stage.

The fact that almost every tube in the receiver is biased with a "C" battery reduces the battery current consumption considerably and practically prevents any danger of the set motor boating with a "B" eliminator. Should this difficulty arise, as it might in the case of some eliminators with a high internal resistance, it can be eliminated by by-passing the output of the eliminator with from two to ten Mfd. bypass condensers.

An eliminator that was found to work exceptionally well on the new Thompson Super Seven was the Silver Marshall Reservoir B. It delivers ample current and is silent in the operation. A distinct advance forward has been made in the Silver Marshall Eliminator by the use of a glow tube to maintain the output voltage constant. The glow tube eliminates entirely the necessity for any variable adjustments, as it automatically delivers the correct voltage regardless of the current drawn by the Receiver.

Accessories

A six volt storage battery will be needed to light the filaments of the tubes. If a Trickle charger is to be used, a battery of eighty amperes capacity will be sufficient, otherwise, it would be advisable to get a little larger storage battery.

The cabinet in which the set is pictured is the well known "Fritts." It needs no introduction to set builders; it is known to all for its distinguished appearance.



"1928 Infradyne" Presents Attractive New Features

MONG the new radio receivers and equipment for the 1928 radio season we find the "1928 Infradvne" one of the most distinctive. Here is a radio set embodying really new features; interesting alike to the man who builds his own set and to the professional set builder. All the difficulties a man encounters in building, such as the tedious alignment of the tuned radio frequency stages, stabilizing, preventing inter-stage coupling, etc., have been removed before the parts for the set reach him, and he has a much better chance of immediately getting perfect and gratifying results; still there is the satisfaction which every radio fan knows, derived from having constructed one's own set. The assembly of parts and wiring is a matter of two or three hours of interesting work and the result is a receiver which not only has the appearance of the finest factory built set, costing considerably more money, but also performs like the best of them. The creation of this set is certainly a progressive step in the industry,

Ten tubes are used throughout the set, two CX301As in the first two stages of tuned radio, one in the first detector socket, one as the second detector, and also one in the first stage of audio; three CX399 tubes are used in the Infradyne Amplifier unit and one more in the oscillator socket. Either a CX112 or CX371 is recommended for the last stage of audio.

The photo, Figure 1, shows the set as it looks completely assembled and housed in an all-metal cabinet, which provides an effective shield against picking up radio frequency and other electrical disturbances by the coils and associated wiring in the set, permitting only energy which is picked up on the antenna and going through the tuned channels to be amplified. Through the efficient shielding and very selective circuits all but the desired signals are rejected. The tuning controls or selectors are the two upper knobs on either side of the voltmeter, connecting with the two drum indicators which are mounted, one on the three-in-line Remler gang condenser to the left, and the other on the single




Figure 3-Radio frequency amplifier with the metal case removed

Remler condenser to the right. A filament control is directly beneath the voltmeter, the voltage applied to the tubes being indicated on the meter. A volume control is on one side and "sensitivity" control on the other, both of these are rheostats mounted behind the condensers; extension shafts connect the rheostats with the knobs on the front panel.

A switch at the bottom of the front panel controls all the filaments. When the switch is at the "OFF" position all the filaments are out; when it is turned to "LOCAL" position the Infradyne amplifier is out of the circuit and only the radio frequency tube and audio frequency tubes are lighted, and when the switch is turned to "Distance" all the tubes are lighted and the Infradyne Amplifier is automatically put into operation.

Just above the base and to the left of the central control panel is a supplementary bronze shield carrying the antenna compensator control. The antenna compensator control knob is double, the larger part operating a three-point switch permitting variable antenna coupling and the smaller part controlling a small variometer connected in series with the secondary of the input radio frequency trans-



all-metal cabinet

former or antenna coupler. Adjustment of the antenna compensator is made when the set is first put into operation after which the antenna circuit will stay in line with the remaining circuits over the entire wavelength band. A very slight adjustment of the antenna compensator might be desirable as a last step in obtaining the best possible reception of a distant station but under ordinary conditions it can be forgotten when it has once been correctly set. In the rear of the cabinet, at the end nearest the antenna compensator controls, are the "Antenna" and "Ground" binding posts, the battery cable and the jack for the loud speaker.

The whole receiver is made up of several units which are easily assembled. One of the most interesting features is the all metal base, with holes already drilled, and the completely assembled radio frequency amplifier which constitutes the front part of the set. The photo, Fig. 2, shows the complete layout of parts and the photo, Fig. 3, the radio frequency amplifier with the metal case removed. The r.f. amplifier is unique in many respects, and shows real engineering on the part of the designers. The three transformers are tuned with the single Remler three-in-line condenser to which is mechanically connected a shaft having the primaries of the transformers mounted thereto; as the capacity of the condenser is increased the coupling between primary and secondary of the transformers is increased, in a relation which tends to keep the greatest sensitivity without oscillation over the whole wavelength range; also, provision is made for two degrees of primary to secondary coupling so that the amplifier is readily adaptable to various broadcast conditions.

The coupling can also be changed by moving the secondary coils which are mounted on brass rods extending up through the center of the coils, up or down, thus changing the relation of the secondary to the primary coils. The coils are matched with the gang condenser at the factory, this eliminating trimmer condensers to compensate for deviations in the coils as the wavelength range is covered. For greater selectivity the coils are moved upward and for less selective tuning the coils are moved down.

Shields between stages minimize interstage coupling; together with the automatic coupling scheme, the amplifier is very stable over the whole wavelength range, and also at maximum sensitivity over the whole range. The front part, or radio frequency amplifier, of last year's infradyne was in some cases rather difficult to handle. In the new Infradyne this complication is eliminated.

At the rear of the set is mounted the Infradyne Amplifier. This is the same amplifier which has become so well known during the past year for its ability to sharpen tuning and to build up volume of signal without an annoying increase in background noise. In construction and per-

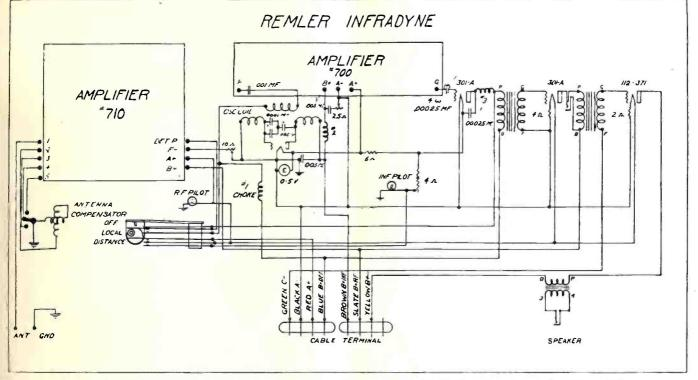


Figure 5-Wiring diagram of the "1928 Infradyne," showing also the color scheme for the battery cables


formance this amplifier has not been changed in any respect from that of last year.

Back of the bronze panel carrying the instrument controls is a pressed steel panel upon which are mounted the voltmeter, Infradyne Amplifier rheostat, two drum dials, and the oscillator tuning condenser. Located directly in back of the drums are the two rheostats for volume and sensitivity control. From the layout it is obvious that the assembly of this receiver is far from complicated, and perfectly symmetrical.

The bottom of the pressed steel base is illustrated in the photograph, Figure 4. Since the holes are already drilled for mounting the instruments and running the wires the job of building the set is greatly simplified.

All the small parts used in the Infradyne receiver, including nuts and screws, wire, etc., comprise the Infradyne Foundation Kit, saving a lot of troublesome shopping for these odds and ends. The parts are as follows:

- Infradyne Foundation Kit-Parts List. Pressed Steel base
- Pressed steel instrument panel 1
- 2 Bronze control panels
- Remler No. 110 Drum Dial (Right-1 hand) with brace and lamp
- Remler No. 110 Drum Dial (Lefthand) with lamp
- Remler Type 659 Condenser
- Remler No. 50 Sockets
- Remler No. 35 Choke Coils with special spacers
- Special coil and spacer
- 10 ohm rheostat, extension shaft and 1 bushing (Frost)
- 1 21/2 ohm rheostat, extension shaft and bushing (Frost)
- 4 ohm rheostat (Frost)
- 2 ohm fixed resistor
- 4 ohm fixed resistor
- 6 ohm fixed resistor 1
 - Electrad Type GS .00025 mfd. condenser Electrad Type P .00025 mfd. condenser



1

Figure 2-Layout of parts in the "1928 Infradyne"

- Electrad Type P .001 mfd. condenser
- Electrad Type P .005 mfd. condensers 3
- 1 Special adjustable condenser

1

1

1

1

1



Figure 4—Bottom of the pressed steel base of the "1928 Infradyne"

- 4 megohm grid leak
- Frost No. 953 Jack
- Frost No. 954 Jack
- Yaxley No. 69 Switch
- "Antenna" binding post "Ground" binding post
- Bakelite terminal strip 4" x 3/4" x 1/8" 1
- Special bakelite terminal blocks 2
- Battery cable
- 12 Lengths wire (colored as per code)

Necessary screws, nuts, washers, soldering lugs, spacers and brackets. The rest of the units are the Remler No. 710 Radio Frequency amplifier and Antenna Compensator, two Silver-Marshall Type 220 Audio Transformers, one Silver-Marshall Type 221 Output Transformer, and a Western Model 506 or Jewell Pattern 135 O-5 volt voltmeter.

A simple plan has been devised by the manufacturers for making up a cable harness. A full sized template is furnished showing the positions for the various nails on which the wires are wound to make up the panel. The plan is so simple that even a man who has had almost no experience whatever can easily complete the job.

13




Fig. 2. Rear View of World's Record Super 10. Binding posts for a. c. filament not shown. Three by-pass condensers are mounted together beneath the sub-panel instead of two as shown in this cut

The New World's Record Super Ten

An Unusually Powerful and Selective Receiver with Great Volume and Fine Tone

HROUGH the courtesy of Mr. E. H. TScott of the Scott Transformer Company, we are able to present herewith an authentic and accurate description of the new World's Record Super 10, which has just made its appearance in the autumn displays of radio dealers. We forecast that this receiver will be one of the leading contenders for the favor of the set building public this season because it includes so many unusual and worth-while features in design. We are particularly pleased over the opportunity to present to our readers this description, as we have followed the activities of Mr. Scott and his organization very closely, printing from time to time photos and descriptions of models previous to the new World's Record Super 10. We believe that Mr. Scott has an unusually fine receiver, we know that he is making a good transformer, and we know that you will like this story of a super-radio, its peculiarities, advantages and performance.

The Editor.

By FELIX ANDERSON

I N enumerating some of the advantages of the New World's Record Super 10, it is probably simplest to first discuss those most prominent, and then consider other departures of interest as they occur in our review. While there are several super-hetrodyne receivers now available, which use radio frequency preceding the first detector, the new World's Record differs from these in a number of respects, and each dissimilarity is based upon intelligent thought and thorough research. It is the purpose of this description to acquaint the reader with the New World's Record Super and such orginal char-

acteristics as set it apart from other receivers of the same general class.

The first impression upon viewing the World's Record Super 10 is that it is a truly pretty bit of radio design. Striking in appearance, the front panel controls kept down to a minimum consistent with efficiency, the receiver as a whole has that finished business-like appearance that all set builders strive to attain. The back panel is equally neat in appearance, having a symmetrical and systematic arrangement of the parts, so intriguing that even the most sophisticated radio engineer will stop to admire the effect.

The setting of the dials is easily observed through two portholes, the variation of the drums whereon the dials are located being accomplished by the rotation of two knobs slightly offset and below the portholes. These two controls form the main tuning adjustments, and are the ones most actively used. The left hand major control is that of the RF amplifier input circuit, and serves to rotate the sections of a Remled 3-In-Line-Condenser, which are all operated by the adjustment of the common shaft. This ingenious arrangement obviates the necessity of seperate adjustment of each of the RF secondaries, and simplifies operation.

The right hand major control is the condenser varying the beat frequency, and is the key, figuratively speaking, to the Intermediate Frequency Amplifier which follows the first detector and RF train:

The three refining controls on the panel are non-active in actual operation, the adjustments being made when operation is begun and then left unattended, slight adjustments being made at times when tuning for long distances. No filament switch appears on the panel, this having been built into a special Carter rheostat directly under the 0-8 volt Jewell filament voltmeter. This rheostat automatically opens the filament circuit when in the off position, cutting out the filament current to the tubes in the set. The knob on the extreme left of the panel is a Silver-Marshall No. 340 Midget Condenser (.000025 mfd) which is used to balance off any inequalities in the input tuning circuit caused by antennae of unusual characteristics. It is not a critical adjustment. The knob on the right end of the panel is the potentiometer, a Carter 400 ohm, and is labled Modifier. A scaled drawing from which a drilling template can be made is illustrated in the blueprints.

The back panel is equally as good looking as the front, especially to radio enthuiasts who admire conservative workmanship and sub-panel mounting. The base mounting Selectone Units, which appear on the market new this season, have several advantages that are readily apparent. All connections to these units are made under the sub-panel, and such connections are inconceivably short and direct. Wiring is eliminated, and the construction of the New World's Record Super 10 is greatly facilitated, even to the extent of being more simple than any other previous model. A bottom view of the receiver (Figure 3) gives an idea of the ease with which the set may be wired. The layout lends itself to the use of either bus-bar, flexible cable or Celatsite as the assembler may prefer.

Study of the back panel photo (Figure2) will disclose the use of Benjamin base mounting sockets, which directly become a part of the sub-base. These sockets and the Selectone units are so spaced as to make the plate and grid leads very short and convenient.

Eight Selectone series B units comprise the essential of this receiver, and these units can be identified as the Selectone B-530 Antenna-Coupler (looking from left to right on the photograph Figure 2) directly followed by the two Selectone B-520 RF Units, next a Selectone B-500 Intermediate Frequency Transformer, a Selectone B-510 Filter, another B-500 followed by a second B-510, which feeds the second dectector with amplified signal. These new units are the heart of the World's Record Super 10, and are the result of more than five years of constant test and experiment in an effort to obtain optimum in efficiency, appearance and sensitivity. Housed in highly polished bakelite casings, all of the same appearance, they stand majestically like soldiers in a row, each of them designed to do their utmost in intercepting and amplifying faithfully weak and distant signals as well as those of local transmitters. The oscillator unit designated as Selectone B-540, sets between the two Remler drum controlled condensers. The selectivity enables the operator to tune in stations far away through heavy local interference, with ten kilocycle separation on all but the nearest ones, when a slightly greater margin must be allowed to avoid background noise.

All these new units are laboratory matched products. While the World's Record Super 10 is a receiver made of laboratory equipment, it must not be considered as an experiment. Each unit is closely matched and peaked, and every Selectone unit is held to a rigid standard of performance, uniformity and efficiency. The assembly of such units into a working component is obviously rewarded with crowning and brilliant result.

The New Selectone B-530 and B-520 RF Couplers are manufactured with as much precision and care as though each were going to be used in a highly important piece of test equipment. The winding of the coils is done in the most careful manner as to insure high efficiency and amplification. The assembly into cases is supervised closely by engineers to detect irregularities and defects, and when completed, the units are subjected to the gruelling test of a device that detects inequalities of more than one third of a turn of wire on the coil. In this test the coils are matched to a uniformity of less than one turn, and so that the secondary inductance is practically the same. The Lorenz type of winding, is used in the RF Couplers, and the cases are so placed that losses are at a minimum. Referring to the circuit diagram, in blueprint, it will be noted that the RF Couplers are stabilized by the voltage drop across the rheostat, limiting the electronic emission from filament to plate, that is, increasing or decreasing the working efficiency of the tubes. The coils themselves are proportioned and designed to adapt themselves to this method of control so that no difficulty is experienced in obtaining stability with good tone and maximum efficiency.

The pickup coil of the oscillator is located in the grid lead of the first detector, where it has been found most efficient. A grid leak and detector is used in the frequency changer, and a proper adjustment of this detector tube avails great sensitivity for the pickup stages. One of the departures from accepted procedure is evident in the grid return of the frequency changing tube (first detector). This has been made negative instead of positive as is customary, research disclosing that this is the best connection. A Remler RF Choke in the plate lead of the tube keeps RF strays from filtering into the Intermediate train where they might be troublesome.

This brings us to the Selectone B-500 Intermediate Frequency transformer, the first in the IF train, then to the Selectone B-510 and thus on to the second detector tube, which is activated by the secondary of the B-510 connected to its grid circuit. The intermediate stages themselves are not radical in their connections, the refinements having been restricted to the Intermediate Transformers themselves. The tubes are kept at the exact amplification point by the proper ratio of primary to secondary, and the relative spacing of the coils which governs stability, amplification and tone. The amplifier in entirety is stabilized by the 400 ohm Carter potentiometer which is connected in the usual fashion across the A negative and A positive filament potential.

Many radio enthusiasts fail to fully appreciate the importance of good intermediate frequency transformers, which explains generally why the super-hetrodyne has been long considered as a complicated and difficult receiver to construct and operate satisfactorily. This erroneous conception is far from true. If the Intermediate Frequency transformers are really matched for peak frequency, regeneration and amplification, and if they are intelligently designed and wound to give




Fig. 3. Bottom view of the superheterodyne showing simplicity and neatness of wiring

the greatest sensitivity and selectivity with tone quality, the super-heterodyne becomes only a matter of the assembly of a few more pieces of equipment than the ordinary receiver, with considerably greater efficiency and enjoyment.

Just how the Selectone Intermediate Units are kept at a uniform standard is an interesting procedure. The coils of the transformers are tested before assembly onto bobbins for open windings and short circuited turns using two oscillators driving at about 100 kc with a common plate supply and headset so included in the circuit that changes can be readily detected.

One of the oscillators is adjusted slightly below or above the 100 kc oscillator so as to give a beat note of 500 cycles, easily readable in the phones. The coil is then plugged in the test circuit and variations in the frequency of the beat note are listened for, if there are such. A change in the tone of the beat note indicates imperfect winding and such are unsuitable for use in the Selectone IF Units.

The condensers used to peak the transformers are carefully tested with a stabilized oscillator and a vacuum tube volttransformer. on a standard meter Changes in capacity differing greater than five per cent above or below standard reject the condenser.

Under the close scrutiny of expert engineers, skillful assemblers put the coils on the bobbins, and affix thereto the condensers which peak the transformers. The terminals are then carefully soldered into place on the new style bases, and the transformers undergo their first tests for amplification, peak frequency and spillover point. If the units conform to the standards demanded by the specifications of design, they are removed to the impregnating and mounting department where they are dipped swiftly and skillfully in a special compound and mounted in the new highly finished bakelite housings. The impregnating operation is one of the most important of all, as a special compond is required and the mixture must be kept at the proper temperature so as not to alter the characteristics of the transformer. This operation seals the windings, the condenser and the bobbins against atmospheric influences and further serves to lock all leads and windings into place so that the characteristics cannot alter, due to dropping or handling.

The transformers are then ready for matching into sets. The apparatus used for this consists of a special stabilized oscillator with a uniform output over the entire scale of its variable capacity and an ultra-sensitive vacuum tube voltmeter. Great pains and precautions are taken to keep this oscillator stable and uniform, and the finest precision meters obtainable are used in the vacuum tube voltmeter which is also of special circuit and construction. The oscillator and voltmeter are heavily shielded to prevent pick-up of energy other than that obtained from the voltage drop across a resistor in the oscillator unit. The vacuum tube voltmeter is connected across the secondary of the transformer to be tested, the

List of Parts

- 1 Remler .00035 mfd Variable Condenser
- 1 Remler 3-gang .00035 mfd. Variable

- 1 Remler 3-gang .00035 mfd. Variable Condenser 2 Remler Universal Drum Dials 2 Remler R. F. Chokes No. 35. 2 Selectone Transformers B-510 2 Selectone R. R. Transformers B-520 1 Selectone R. F. Transformer B-530 1 Selectone Oscillator B-540 2 Thordarson Audio Transformers R-200 1 Thordarson Out-nut Transformer

- 1 Thordarson Out-put Transformer R-76
- K-76 I Carter 400 ohm Potentiometer Carter Heavy Duty one ohm Rheo-stat I Carter 15 ohm rheostate with fila-
- 22
- Carter 15 of the prostate with ment switch Carter Tip Jacks Carter .00025 Grid Condensers Carter .002 Fixed Condensers Carter .0001 Fixed Condensers Silver-Marshall Type 340 M Silver-Marsh Condenser Midget
- 10

- Condenser Benjamin sockets Pair Benjamin No. 8629 Brackets Tobe 1-mfd. By-pass Condensers Tobe 3 megohm Grid Leak Jones Multiplug, 10 contact Jewell Pattern 135 0-8 Voltmeter Pkg. Kester Radio Solder Formica 26x7x3/16 inch Drilled and Engraved Panel Formica 25x10x3/16 inch Drilled Suh-panel 1 Suh-panel
- 5017-panel 60 Kellogg Soldering Lugs 40 Ft. Acme Flexible Celestite Wire 2 X-L Binding Posts

primary of the same transformer being coupled to a standardized 201A tube, operating under actual load conditions. The signal generated by the oscillator is impressed on the grid of the test stage or first tube, and the gain between the test tube and the vacuum tube voltmeter is then observed on the very senitive milliammeter in the plate circuit of the vacuum tube voltmeter. When resonance is effected, that is, when the oscillator is driving at the peak frequency or point of maximum effciency and amplification of the transformer, the operator reads the setting of the oscillator, and with the aid of a powerful microscope observes the exact maximum deflection of the milliammeter in the vacuum tube voltmeter. The deflection of the meter is recorded as well as the setting of the oscillator con-The latter reading represents denser. the peak frequency of the transformer, and the milliammeter reading gives the gain of the transformer.

The transformers are then sorted into sets having the same oscillator reading (peak frequency) and are then sorted into sets consisting of two B-510 and two B-500 transformers having the same reading on the vacuum tube voltmeter.

The tests do not stop here however, as Mr. Scott feels that the one final and certain method to use, to absolutely prevent any defective units from leaving the laboratory, is to give them an actual air test on a standard receiver. A set of transformers can be dropped into their proper places on the special test set in less time than it takes to insert a set of tubes in their sockets. Every transformer is thus tested for selectivity, distance and tone quality before leaving the laboratory.

To continue with the description of the receiver. Grid bias rectification is

used in the second detector for the very apparent reason that the heavily amplified signal impressed on the grid would overload the tube and cause distortion. Better tone quality is thus obtainable. The second detector is also outfitted with a Remler RF Choke and bypass Condenser. to block and bypass IF strays in the plate circuit, so that only the direct current component passes into the audio amplifier transformer winding.

The audio amplifier is standard in design with the departure that the last stage employs a CX-310 power tube in order to handle the tremendous amplitudes delivered by the RF, IF and first audio stages. Thordarson R-200 Audio transformers are used in the usual cascade circuit in conjunction with an R-76 Output Speaker Coupling Transformer which protects the speaker windings from the 400 volt plate current used to actuate the CX-310. The tonal quality obtainable with this widely known amplifier is now a tradition among radio enthusiasts, and needs no further description.

Battery connections are made with a Jones Cable, having 10 leads coded as follows: A positive red, A negative green, B negative yellow, B positive 45 volts blue, B positive 90 volts pink, B positive 400 volts brown, C positive black, C 6-9 volts negative orange. The filament current for the UX-210 power tube, which is taken off the Eliminator is carried by twisted leads to two binding posts, and twisted leads connect the filaments of the 310 tube to the socket.

One of the unusual features of the New World's Record Super 10 is the specially designed eliminator to suit the receiver and its various load. Mr. Scott strongly recommends that this eliminator be used with the New Super 10 and will ensure the very finest results.

The construction of the eleminator is simple, in fact is decidedly less involved than the usual type of B power supply. The New Carter bypass condensers, (which are guaranteed to stand continuous operation at 1.000 Volts D. C.) and resistances are used in this circuit in connection with Thordarson T-2098 Power Transformer and T-2099 Choke Coil. Two CX-316 B Rectron Tubes are used, one on each side of the AC cycle so that full wave rectification is effected with ample current for all the loads required with the receiver. The circuit of connections appears in the blueprint and requires no additional mention.

The CX-301A tubes are used throughout the receiver, except as has been noted, the last stage which requires the CX-310. The filament current is from the usual storage battery. While considering this part of the circuit, it is strongly advised that a relay switch be used for automatic control of the A & B power supply. In actual practice this is almost a necessity because of the precautions that must be taken with heavy current surges in the B Power Supply if the filament current is shut off before the eliminator is disconnected. It is well to remember that good quality and sensitivity do not keep company with dead A batteries.

This generally describes the most

prominent features of the new World's Record Super 10, with the exception of the filament circuit of the nine A tubes. Referring to diagrams, it will be noted that the receiver is practically master controlled, all the tubes exclusive to the two RF tubes, being fed through the Carter l ohm Heavy Duty rheostat. The RF tubes are operated on a separate 15 ohm rheostat in order to furnish control of oscillation. A separate rheostat located on sub panel is provided for the first detector in order to avail greater sensitivity and finer adjustment, but as this and the I ohm are not critical once they have been set, it has been found convenient to mount them on the sub-panel where they are less apt to be disturbed once the proper setting has been attained. The detector rheostat is a Carter 30 ohm and is connected in series with the master, as the blueprint indicates. The 0-8 Volt Jewell Filament Voltmeter facilitates the setting of the master rheostat, the proper adjustment being between 41/2 and 5 on the scale.

The foregoing description explains to some extent just why the World's Record Super 10 differs from other radio frequency-superheterodyne combination, but hardly explains the excellent range and pickup characteristic of this new superradio. A general summary of the World's Record Super 10 is helpful in obtaining an accurate idea of what the receiver can accomplish. This is best explained by first inspecting the input circuit of the set. Here he we have two stages of RF amplification, making possible the use of a short indoor antenna of from 25 to 30 feet as the pickup medium, even for the most distant stations. This eliminates the loop antenna, provides greater sensitivity, reduces harmonics and heterodyning, and because of the amplification of the tubes and transformers, extends the range of the set, simultaneously increasing its volume. The RF pickup stages deliver to the detector of the set a greatly amplified input signal, assisting the work of the detector in producing a much better beat frequency for the IF stages to amplify. The selectivity of the set is due to the action of the RF stages in conjunction with the oscillator. Ten kilocycle separation is no longer a dream-having become a reality with the Super 10, The average radio enthusiast appreciates the sharpness of the superheterodyne as well as the popular radio frequency system and when both are combined into one working component without the loss of efficiency in either system, it can be readily appreciated that super selectivity is the result. In the World's Record Super 10, the RF and Hetrohyne systems of reception are so combined that the total output is much greater, than if one theoretically added the signal intensity of either system operated independently. Radio frequency pickup, and superheterodyne amplification when combined, actually improve each other in efficiency and in results.

Granting that we have delivered an input signal of already considerable amplitude to the first detector, the Selectone IF amplifier boosts the signals to the point where second detection be-



Fig. 1. The symmetrical arrangement of parts comprising the World's Record Super 10 gives the receiver this attractive appearance

comes a serious problem. The general sharpness of tuning, retained and aided by the careful manufacture and design of the Selectone units, is maintained throughout the amplifier bp the proper setting of the potentiometer, without loss of tone due to the transformers being peaked too abruptly. The second detector with its grid bias rectification and radio frequency blocking system delivers to the audio system a wonderful signal to amplify, which the audio amplifier truly accomplishes. The net result is a thundering signal in the loudspeaker, yet beautiful in tone and depth, delicately controlled from a whisper to full volume by the manipulation of smoothly operating, non-critical controls on the panel. Even the most distant stations roar in with a mighty punch.

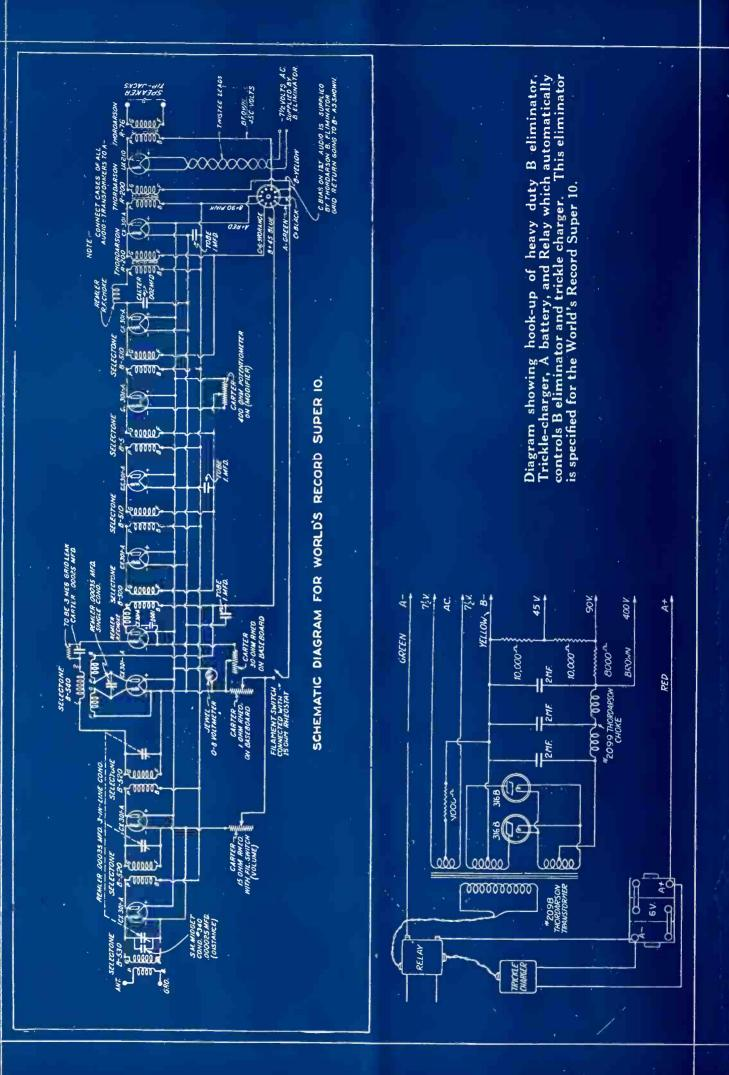
Performance is the clinching argument in any receiver. That being the case, let us turn to the file of verified receptions and notate for you just what the set will accomplish.

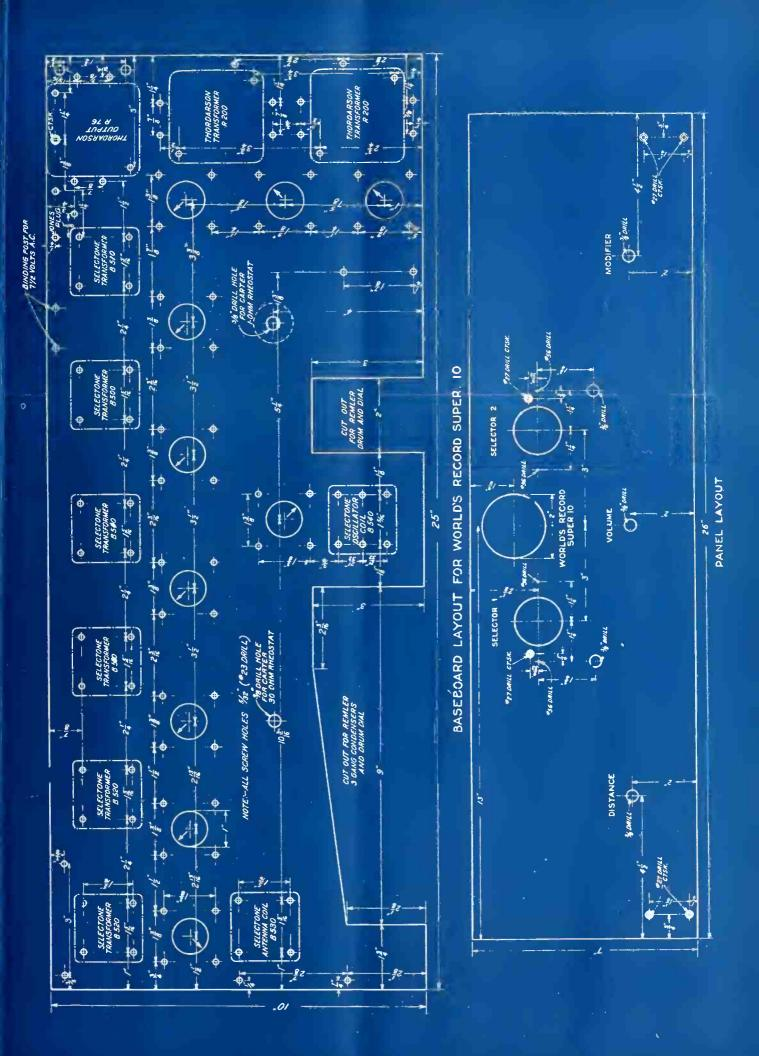
The laboratory where the World's Record Super 10 was developed is located on the north side of Chicago, and every radio enthusiast knows that Chicago has plenty of broadcasting stations. WBBM has its home just two blocks west of the laboratory location. It operates on 1000 watts. WEBH, a 1500 watt station is just two miles south. WIBO, with 1000 is about 1½ miles distant, WMAQ, KYW, WGES, WMBI, WGN, WSBC, WLTS, WENR, WTAS, WCFL, WAAF, all not less than 500 watts (and in most cases 1000) are located not less than 10 miles air line, and cover the entire broadcast spectrum on the average five tube radio frequency receiver. Within a range of 50 miles we have WLIB, WHT, WLS, WCBD, WJAZ, and numerous others, ranging from small fry to heavy power. What the Chicago stations miss in the ambition to smear the dial with local signals, these stations usually accomplish when everything is going full blast between 8 and 10 p. m.

Yet the World's Record Super 10 tunes between them! Using a 25 ft. antenna, on the ground floor of the building, this amazing radio receiver accomplished tuning that can only be duplicated with another World's Record Super 10. Between WENR and WTMJ (Milwaukee, Wisconsin 80 miles distant) The Super 10 brought in CJBC of Toronto, Canada. Twenty kilocycle separation—that is, WENR 10 kc above CJBC and WTMJ 10 kc below. Between WGN on 990 kc and WLS (870 kc) it was possible to tune in WGR (970) KDKA (950), WGHP (940), WRRS (930), WABC (920), and WBZ (900). On each side of WLS (870) a 20 kilocycle separation brought in WHB (890) and WOC (850) the former Kansas City, the latter Davenport, Iowa. The dials, when tuned to WSAI (830), completely exclude WOC (850). WEBH, two miles away and only 10 kc below (820) does not interfere even to the extent of background noise.

WGY transmitting on 790 kc rolls in with the familiar punch and power, while WBBM, two blocks distant and 20 kc below is operating with 1000 watts. Twenty kilocycles below WBBM (770) WTAM is tuned in with ample volume, good tone, and no background interference. WTAM operates on 750 kc. Through WIBO or WHT (splitting time on 720 kc) and WMAQ or WQJ (splitting time on 670 kc) the World's Record Super 10 tuned WSUI (710), WLW (700), WJR (680), and WJZ (660). WJZ was so well received that it was possible to remove the antenna and hear the signals on the speaker with such volume that it could be heard 200 feet distant. At the upper end of the broadcast spectrum, WEAF was easily separated from WCFL. These stations operate on a 10 kc separation, and WCFL is only 10 miles away. WHO (560) can be pried off the frequency of KYW (570) with comfortable margin, KYW being about 10 miles south.

World Record Circuits at 30c Send 30 cents in stamps if you want complete instructions and drawings in back issues as follows. January, 1927 Full Data on the Super 8 March, 1927 **Building Ideal Model Super 8** April, 1927 One Spot Super and Power Compact May-June, 1927 Using 9 Tubes on World's Record Super RADIO AGE 500 North Dearborn St. Chicago, Ill.







DX Reception Record

We have an interesting and convincing letter from Mr. John White who believes he holds the world's record for DX reception on regular broadcast frequencies. He has submitted for our examination a photograph of letters and cards varifying his reception of broadcasts from 4QG, Queensland Radio Service station at Brisbane Australia on 385 meters, 3AR at Melbourne, Australia, broadcasting on 484 meters and using a power output of less than one kilowatt (the station output, according to Mr. Whites letter of varification which he received from Australia, is now five kilowatts. This should be good game for DX hunters); 2FC Sydney, Australia, on 442 meters, EAJ7 at Madrid, Spain, on 372 meters, OAX, Lima, Peru, in South America, broadcasting on 380 meters, and of course the west coast stations. All the stations were picked up in Brooklyn, N. Y., where Mr. Whites lives, during the winter of 1926 and 27. He writes, "2FC, Sydney, Australia, was picked up by me the second time on Sunday morning, June 5, 1927. Held him from 3:07 a. m. to 3:20, then from 3:40 till 3:58." The letter of acknowledgement from 2FC varified the part of the program picked up.

Mr. White attributes his successful DX reception to the efficiency of his receiver which is an ordinary tuned radio frequency type. Four stages of tuned r. f. and a detector and two stages of transformer coupled audio frequency amplification comprise the set. However, each stage of r. f. is well shielded in rolled copper cans measuring 9x6x6 inches each. Every precaution was taken to minimize interstage coupling and to keep the resistance of the coils low. In each can is a variable condenser, a tube, r. f. transformer, and two by-pass condensers, 1 m. f. each. One by-pass condenser is connected across the filament and the other from the B side of the transformer to neg. filament which is grounded to the can. It is pointed out in Mr. Whites letter that absolute shielding is important in making the set highly efficient, not a single opening should be in the cans to permit any leakage of energy; also the r. f. transformers should be at least 11/2 inches away from any part of the can. A variable resistance in the B battery supply lead to control the current to the r. f. tubes is used as a volume and oscillation control in the set. Mr. White stresses the fact that his receiver employes nothing unusual, only care in building the set has made it perform so remarkably.

If anyone has a better record than Mr. White for DX reception in the United States or Canada it will be interesting to hear about it. With much of the former congestion removed and the excellent stations recently installed in different parts of the world there are new possibilities for receiving foreign stations here in North America.

Three New Radio Books

Several new books treating different phases of radio and the industry, have been published recently. Among them is the Drake's Radio Cyclopedia by Handly, a volume to provide the non-technical man with ready reference work of practical usefulness in solving their problems with radio receivers and reception. The arrangement is alphabetic, each article being complete in itself with cross references to all related subjects. The subjects are treated in a manner easily understood by the layman, with material that is useful to any experimenter or set builder: Practically every phrase and term in the radio category may be found in the reference tables. Subjects such as rejuvenating vacuum tubes, locating trouble in a receiver, etc., are treated with completeness, as well as instructions for building equipment and receiving sets. The book covers more than 1,500 subjects, with illustrations, circuit diagrams, constructional layouts and graphic curves.

Another book is "Principles of Modern Radio Receiving," by L. Grant Hector, Ph. D., Assistant Professor of Physics, University of Buffalo. Modern theories on the propagation of radio waves through space, the electron theory and the theories of practically all of the new circuits and methods of receiving radio intelligence, are discussed in a technical but simple fashion which can be understood by most people interested in the business and technical progress of radio. None of the subjects is treated mathematically, except for a few simple algebraic equations. New circuits and theories about which there has been much controversy in the past are stated in an authoritative and convincing manner. The contents of this book were compiled by a physicist who has gone into extensive research to obtain' accurate facts, and the material is not mere quotation of general beliefs. Every circuit from simple tuned detector circuits to superheterodyne and the most complicated of balanced r. f. circuits are described in detail. The Burton Publishing Co. put out this text.

A book dealing with an entirely different phase of radio is that written by Stephen Davis of the Department of Commerce-namely The Law of Radio Communication. Since the present radio laws are so new the discussion is of abstract principles. Cases paralleling those which might arise in radio broadcasting litigations are cited to illustrate the judgment of the law. The book explains clearly the rights of the broadcaster and the listener from the view point of the judge and logical reasoning. The Linthicum Foundation prize by the Faculty of Law of Northwestern University was awarded to the author who was formerly Associate Justice in the Supreme Court of New Mexico. The publishers are the McGraw-Hill Book Co., Inc.

Radio Warns of Quakes

A New Jersey radio amateur, Mr. William Andrew Mackay, believes that he has discovered an advance indicator of earthquakes in the form of some internal disturbance of the earth's crust evidenced by an alteration of radio conditions. Mr. Mackay's radio receiving apparatus is located on top of the Palisades of the Hudson, the high cliff of basaltic rock that borders the Hudson River opposite to New York City. This basaltic rock contains a high percentage of iron and is more highly conducting for radio waves than are ordinary rocks. Mr. Mackay finds that occasionally the tuning constants of his radio receiver alter unexpectedly, in much the same way as they might if the electric condition of the rock beneath were changed.

This alteration of radio conditions is invariably followed within a few hours, Mr. Mackay reports, by a severe earthquake somewhere on earth. His radio apparatus served this kind of advance notice, he states, of the unusually severe earthquake in western China in May, of the Jerusalem earthquake in July and of five other severe shocks within the past six months.

The warning is not invariable, some severe earthquakes having occurred without any detected alteration of the radio conditions. Certain common rock minerals, notably quartz which is the commonest of all, alter their electrical conditions when compressed or stretched. Geologists do not consider it impossible, therefore, that the state of stress in the earth's crust preceding a severe earthquake might have an effect on earth electricity, perhaps detectable in the way that Mr. Mackay has noticed.

RADIO AGE for October, 1927

Fveryday Mechanics

Are You Fit To Drive An Airplane?

HOW often have you said, "If this old bus just had wings I would fly over this torn-up street." It seems difficult to manage an automobile through the city's bottle-necks. It takes physical and moral stamina.

Suppose your automobile should begin to fly. Could you pilot it? Could you handle an airplane? You could learn how to drive one perhaps, but have you the physical and mental qualifications essential in a competent flyer?

Specialists in aviation medicine have come to know more definitely just what an A1 pilot must be. Several opinions held during the war have been modified. Most important of these are the age and ear requirements. It was formerly thought that only young men could fly successfuly. Twenty-four was old in aviation. Now, however, you may be as old as thirty-five and still make a good flyer.

If you can negotiate communication with your co-pilot or co-passenger, you may be deaf and still make a good aviator.

Aviation hygiene is an important new subject. Today's physician is studying the matter. Tomorrow's will advise us before we hop off and prevent our suffering from physical causes as well as from aerial diseases, dope poisoning, deafness, altitude faintness and other troubles. Day-before-yesterday's country doctor, who drove around with his horse and buggy at eight miles an hour, picked up those who had fallen from the higher plane of perfect health. More often than not, he was too late. However, he went out of fashion with his equipage. Medical men have long since seen that warnings before the fall were simpler and more efficacious than mending the troubles afterward.

Flight Surgeons New Specialists

When flight surgeons came along with the development of aviation during and since the World War, they too, at first, gave most of their attention to those who crashed. Now with their confreres, general and special practitioners, they are preaching prevention. They have proved that from the very first pilot test, preventive hygiene means a great reduction of danger to man and plane. They have found that people who walk the earth untroubled by minor variations from the normal encounter aggravated conditions in rarefied air and rapidly changing temperafures.

By GLADYS MOON JONES

Science Service Staff Writer

(Copyright, 1927, by Science Service, Inc.)


Would-be pilots are of two general classes with respect to altitude: fainters and non-fainters. The Army knows its unrestricted men, those who can go safely only to 15,000 feet and those who are still restricted to 8,000 feet. All flying above 18,000 feet must be done with oxygen. The limit of consciousness without oxygen is about 25,000 feet. This is because the effects of altitude depend not on oxygen percentage, but on oxygen pressure. If pure oxygen is breathed we may still get so high that its pressure is too low to sustain life.

If Lieut. James H. Doolittle of the Army can do an outside loop at about 350 miles an hour causing his eyeballs to be-

come so extended that they touch his goggles, it does not follow that every one should try it. The best pilots "go black" at 250 miles an hour on a turn.

Just what per cent of the youth of this country is potentially Lindberghian is a question of intelligence tests and physical tests. Out of 547 midshipmen of the class of 1927 at Annapolis, 353 passed the Navy's pilot tests. An official estimate is that fifty per cent of those who apply for training at Pensacola get there. Of these thirty per cent pass the pilot tests. And of this thirty per cent approximately twenty per cent make A1 pilots. From these estimates the ambitious boy can figure for himself that he has about one in twenty-





The Ruggles orientator in which the candidate is whirled and Itested. William Guy Ruggles is sitting at the lower right

to every 950 hours to one for every 3,460 hours.

Visual Judgment Necessary

According to Comm. Robert G. Davis, Medical Corps, U. S. Navy, the eyes are the most important factor of flying physical requirements. The flyer must see out sidewise when he is looking straight ahead.

Visual acuity alone will not suffice as there must be a perfect balance of each extrinsic muscle allowing the maximum of binocular vision with no tendencies to diplopia or nystagmus. Dust, oil, wind and glare are prone to produce congestion of the lids and conjunctivae, which if allowed to progress may greatly impair visual judgment in depth perception for landings or formations in the air.

Everyone who has learned to drive even the slow old automobile knows how important visual judgment is. It may be impaired by an attack of influenza, prolonged application of the eyes to close technical problems and by general staleness.

A typical stale flyer complains of having lost some of his keenness and flying judgment. He is discouraged, not sure of him-

five chances to succeed in aviation. A flier does not have to go into the air to learn what the pilot testers call his reaction times or how his coordination is effected by overwork, loss of sleep, exposure, digestive disturbances and alcohol.

Lindbergh, the pioneer, learned much about his remarkable physical machine by trying it out on his mail route, but many a good man has crashed to his death trying to know what could have been told on the ground after a few physiological and psychological tests. Medical officers would have us get over calling those "heroes" who unnecessarily expose themselves to mortal danger.

The hypersensitive individual is easily confused by rapid changes in position in respect to his environment. The tested pilot becomes immunized to rapid changes in motion. He is able to interpret his sensations so that he shows little reaction to rotation or other rapid changes in position. An apparatus was developed during the war known as the Ruggles orientator. Some one wrote in to the army asking for a picture of "that whirling bath tub." And that is what it looks like. An experiment is being conducted now in the Navy Bureau of Aeronautics, which predicts even more accurate success for thisorientator. Attached to the Ruggles "tub" is an instrument, operated electrically, which will make a graphic record of the testee's reaction times. Eight different pens are set to make the graphs on paper marked off in tenths of seconds. The resulting graphic demonstration shows the automaticity of the man being tested.

Aviation medicine is practiced in three directions: the selection, the classification, and the care of the flyer. As a result of this specialization in the Army and Navy, the percentage of aviation accidents due to physical causes has decreased in a surprising manner. Since we have had well trained flight surgeons and soundly based and conducted examinations, the fatalities per flying hour have been reduced in a period of four years from one fatality



Altitude classification test. Making electrocardiograms during test. Official Photograph U. S. Army Corps

self in the air, has lost his appetite and dreams of unpleasant flying experiences. He is irritable, short of breath and attributes his condition to trivial causes. If his condition becomes worse he must be permanently grounded. His symptoms are those of neurocirculatory asthenia or effort syndrome.

Edward C. Schneider, of Wesleyan University, Middletown, Conn., who years ago made experiments on Pike's Peak in a study of altitude, is one of the authoritative physiologists who have been researching in aviation medicine. He defines staleness as "a neural condition founded on chemical changes within the body."

Ear Considered Less Important

The inner ear was originally considered most important in this country, but not according to the present theory. Equilibrium is important, but it is a function of vision, deep muscle sense, sensations from bones, joints and tendons, gravity effects, and tactile sensations as well as the inner ear.

However, the ears of the flyer demand constant attention. The necessity of equal air pressure on each side of the drum is thoroughly appreciated by the aviator. Equalization of pressure can be obtained in a measure by swallowing. Experienced flyers carry out the practice on rapid descents. Unless the eustachian tubes are easily opened the flyer should be kept out of the air. Marked unequal drum pressures produce severe pains and probable perforation. Scarred or congested drums are disqualifying on selective examinations. Some

(Continued on page 37)


Lightning's Odd Trick

One of the few recorded instances in which a person was within a few feet of a lightning flash without being killed or rendered instantly unconscious has been described by the victim herself to Mr. F. M. Delano, of Paris. About noon of July 12, 1927, a thunderstorm crossed Paris. One bolt fell in a small park near the Bon Marche department store. Striking the flagstones of a small court yard, the bolt broke one of these and disappeared.

Miss Ella Dodt, a Danish woman, was less than ten feet from the landing place of the bolt. Her description of the event is that she saw the flash, was deafened by the noise and showered with fragments of stone and masses of soil. She began to run, being perfectly conscious and unhurt. Within a few yards, however, she began to feel weak and collapsed, still without losing consciousness. Later symptoms included nausea, violent headache and a tingling sensation in the hands and feet, which last persisted for over two days.

It is probable, physiologists report, that the fortunate woman was not affected by the lightning at all, the bolt passing instantly into the ground. The weakness and other symptoms were probably due to the effect of terror on the gland system, not to any electric force. Miss Dodt reports, also, that her face, hands and clothing were covered instantly with a coating of fine black dust. This dust was not analyzed but may have been powdered stone from flagstones disintegrated by the bolt.

The Romance of Cotton



Copyright by Keystone View Co.

Cotton! The very word brings to mind pictures of many centuries and countries: India, land of gorgeous potentates and many religions, where the white and yellow flowers and snow-white bolls of the cotton plant have colored the landscape for fifty or sixty or seventy centuries; Egypt, home of the finest cotton in the world; ancient America, land of Aztecs and Incas and of tobacco, potatoes, sunflowers—and cotton.

Cotton scenes of today are no less scattered. The sunny land of negroes, sunshine and song calls it king. Thousands of spindles and looms hum in New England, New York, Pennsylvania and in Southern states, transforming it into yarn and goods. Ships ply along our Atlantic coast and cross the seas to England carrying bales of the fluffy down. Ships set sail from Egyptian and British Indian coast towns for England and America laden with this fruit of their soil. And from our country and from Above—Typical scene in Southern cotton field. Circle—Men waiting their turn at the cotton gin.

England other ships with finished cotton cloths and goods clear port bound for all places that ships go.

This great movement of cotton and cotton goods received its first impetus in 1733, when an Englishman, John Kay, invented a flying shuttle. This machine enabled the weavers to turn out goods faster than the spinners could make the yarn. Hargreaves then came to the relief of the spinners and invented the spinning jenny. This made the mill race even, but created a demand for a supply of raw cotton greater than the growers could meet.

This time an American came to the rescue, and with the invention of Eli Whitney's cotton gin in 1793, cotton became the poor man's as well as the rich man's cloth. Under old methods one man was able to free sufficient lint from seed to produce one bale of cotton every two days. Now a cotton gin produces fifteen bales in a day.

As to its uses today—they are as numerous as stars on a summer's night. (Continued on page 26) Mr.E.H. Scott, himself, will tell you how he designed the original DX receiver, with which he made the four World's Records described on the opposite page-how that set has been duplicated hundreds of times, each one performing as well as the original-how later developments and refinements have enabled him to improve on the original in the New Wor d's Record Super 10-and how you can, even without any previous experience, build a World's Record Super 10 for yourself.

DISTANCE—Here is the receiver for the man who wants the most powerful and sensitive set it is possible to build. Many claim to have received far distant stations once or twice, but Mr. Scott with his World's Record Super proved his claims to record honors by bringing in consistently, night after night, stations distant six thousand miles or more. The new World's Record Super 10, in actual comparative tests with the original receiver on which the records were made, has proved that it is even more powerful and brings in the far distant stations with almost unbelievable volume.

No other receiver has approached the marvelous DX records that the World's Record Super has established, and it is safe to say none will for years to come.

REMARKABLE SELECTIVITY—Here is a receiver for today's conditions. In Chicago, where there are about forty broadcasting stations, the New World's Record Super 10 cuts through with the greatest of ease. It brings in distant stations only a few meters apart with such volume that you think you have a local station until you hear the call letters and find you are listening to a station hundreds of miles away.

NATURAL TONE QUALITY—A receiver may have great DX ability and wonderful selectivity, but what good is it if the tone is raspy or distorted? When you hear the New World's Record Super 10, you will

realize that here at last is a receiver that it is a pleasure to listen to.

EASY TO BUILD—With the parts here listed, any one can build an exact duplicate of the New World's Record Super 10. The only tools required are a screw driver, pliers, and soldering iron. The building instructions and full size blue prints show exactly where to place each part and how to run every connection, and are so simple and easy to follow that any one, even without previous experience in building a radio receiver, can duplicate this marvelous receiver and own the finest radio set available today.

- LIST OF PARTS -

1 Formica panel drilled and en-	10 Benjamin sockets No. 9044 -	5.00
graved 26x7x ³ /16 1 Formica sub panel drilled	6.70 1 pr. Benjamin brackets No. 8629	.75
25x10x1/16	7.00 1 Carter Imp. rheostat 1R-15S	1.50
1 Remier 3-in-line condenser No.	1 S. M. balancing condenser	1.00
633 00035 1 Remier condenser No.638 00035	15.00 No. 340	1.50
	9.00 I Carter power rheostat MW-1	
2 Remler R. F. choke coils No 35	1.80 ohm	.75
2 Thordarson audio transform-	1 Carter Imp. pot. 1R-400 ohms	1.25
ers R200 1 Thordarson output transform-	16.00 1 Carter fixed condenser 00025 with grid clips	.50
er No. 76	6.00 1 Carter fixed condenser 002	.50
2 Selectone L. W. transformers	1 pr. No. 10 Carter pin jacks	.20
2 Selectone L. W. transformers	12:00 1 Jewel Voltmeter 0.8v Pat. 135	7.00
	12.00 4 Tobe Bypass condensers 1 Mfd	3.60
2 Selectone R. F. transformers	1 Tobe grid leak	.50
	10.00 1 Jones 10 contact multi-plug and 4 ft. cable type BM	3.50
1 Selectone Antenna coupler No. 530	5.00 40 Keliog soldering lugs -	.25
1 Selectone Oscillator coupler	30 ft. rubber covered hook-up	
No. 540	5.00 wire	.50

Here's your chance to build a radio set that will give you all that radio has to give distance, selectivity, clear and natural tone. Experience is not required, for full instructions will be sent you by Mr. Scott himself. Don't hesitate — don't delay. Send now for full details. Then you can't forget it, and you'll never regret it.

Greatest DX Receiver World's Record Super 10 Here Are the Verified Records











Selectone Transformers cut through the local stations with ease, and their tremendous amplification brings in the distant stations with great volume.

They are supplied in perfectly matched sets, insuring maximum amplification and the finest tone quality.

The new Remler Three.in. Line Condenser with the Remler Drum Dial represents the last word in gang condenser construction. Balancing condensers are integral with the main unit, and are easily and quickly adjusted. A special staggered connection of plates makes it self-shielding, preventing interstage coupling All insulation is of genuine Bakelite.

Thordarson Amplifying Transformers were used in the original World's Record Super, designed by Mr. Scott. Because of the unusual tone quality obtained Thordarson apparatus is again selected. Two Thordarson R-200 Amplifying Transformers and one R-76 Output Transformer are used in this receiver. If you enjoy good music, insist on Thordarson amplification.

The famous Benjamin Spring **Cushioned Shock Absorbing** Socket was the choice of Mr. E. H. Scott in his original World's Record Super.

Mr. Scott has paid the very high-est tribute to the efficiency of Benjamin Shock Absorbing Sockets by again selecting them. for this newest and greatest of radio receivers.

Tobe Condensers. Only the highest grade parts were selected by Mr. Scott for the World's Record Super 10, and the fact that Tobe parts are specified is one more proof of their claim for leadership in the condenser field.

Send Coupon for Full Details

The authenticity of the startling achievements of the World's Record Super (as listed below) is based upon hundreds of verifications by leading Broadcasting Stations and Publications from Coast to Coast.

On March 17th established new World's Record for loop aerial reception-8,375 miles with Loud Speaker Volume.

2 On the night of March 29th established new World's Record with the reception of *six foreign* stations distant 6,000 miles or more.

Established new World's Record for greatest number of broadcasting stations heard that are located 6,000 or more miles away.

Established new World's Record for most con-Δ sistent reception, night after night, of Stations 6,000 miles or more distant—117 programmes from 19 different Foreign Stations, heard between December 27th and April 10th.

> scott Fastake. of Chicago

In the careful selection of parts and ac-cessories for the New World's Record Super 10, it is quite natural that a Jewell Pattern No. 138 Radio Voltmeter should be chosen. The black enameled case encloses a fine, D'Arsonval, moving coil type movement having silvered parts and equipped with a zero adjuster. The scale is silver etched with black char-acters. A special mounting arrange-ment makes it easy to mount in a radio panel. It is the ideal instrument for filament control.



Jones Ten Contact Multi-plug and 4 ft, Cable enable all batteries to be placed out of sight and simplify wiring. Now used on over one million receivers; endorsed by leading radio engineers.



Carter Rheostats are so designed that they are seifcooling and contact arm shaped so that it provides smooth contact with constant pressure at all times, making control ****** so the super source out the second se of filaments

(Continued from page 23)

One, however, might be singled out as being rather unusually ingenious. That is the use of cotton in the cords attached to telephones. These cords present an unique problem. Copper has to be used to carry the current. But copper wire breaks when bent, and these cords, of course, are bent many times in the course of a busy day of telephoning. In manufacturing these cords the Western Electric Company, the largest manufacturer of telephones, winds flat ribbons of copper no thicker than a hair spirally around a cotton thread. In this way they make cottton threads give strength to copper wires.

Other present-day uses involve the cotton seed and the waste from the gin, which formerly were thrown away. From the cotton seed is made cotton seed oil, substitutes for lard, oil cake and oil meal.

Tiniest Motor

A motor so small its rotor could be wrapped in a postage stamp is used by the Westinghouse Electric and Manufacturing Company, for timing the OB watthour meter demand register. It is the smallest synchronous motor ever manufactured for practical use. Four million of these complete motors, together with their reduction gears, would be required



Flyweight motor held between the fingers of a man, showing minute construction as compared to that of the human hand.

to balance a large 8,000 hp. motor recently built in the Westinghouse shops. The diameters of their shafts are in the ratio of 512 to 1. The rotors are still smaller in proportion as 37 million are required to equal the weight of the large one. While two men, one on the other's shoulders, could stand upright in the circular opening for the rotor in the 8,000 hp. motor, the rotor of this motor could be worn, set in a ring, on a man's little finger.

Fine Measuring

In the manufacture of certain telephone parts, machinery of an almost unbelievable accuracy is required. One piece in operation in the works of the Western Electric Company is a measuring machine that is capable of measurements within one-one-hundred-thousandth of an inch.

Kiddie Car Enters Rough Sports



E. T. Trombly of the Western Electric team demonstrating perfect scooter polo poise. Above—An exciting mêlée in which heads might easily have served for the ball.

If wishes were horses, beggars might ride. And if the horses don't materialize and horses are scarce these days—the thing now is to wish for kiddie cars.

For if you are equipped with one of those push and hop machines you can join in the new game of scooter polo. And it's great sport, as mounted on your kiddie steed, with mallet set, you charge down the field—or, rather, the gymnasium floor—for a long drive to the net and tally.


Even pony polo is scarcely fraught with more excitement or danger than was the game of scooter polo played at the sports carnival held recently in the auditorium of Oakland, California, by the Industrial Athletic Association of that city. Equipped with croquet balls and mallets and rubber-tired scooters, the crack teams of the Western Electric Company and Montgomery Ward gave an indoor exhibition of two chukkers of as exiting polo as ever was fought on field. Aside from a few skinned shins, a number of broken mallets and many spills from mounts,

Learn to Fly by Radio

Here is an absolutely new wrinkle in radio programs—a broadcast of practical lessons in airplane flying!

KOA, the Rocky Mountain broacasting station at Denver, Colo., is to put them on the air. Cloyd Clevenger, World War ace and now pilot at the Alexander Airport, is to give them.

Clevenger has had great success as a test flyer and instructor in flying. There is much that a student pilot must learn before he takes his first flight, Clevenger




you could say there were no casualties at all. Mêlées were stiff and the teams so evenly matched that the game resulted in a tie.

The only drawback that can be seen to the new game is when both father and child insist on using the family scooter at the same time.

says. It is this preliminary instruction he will give his radio flying class.

Lessons began Sept. 9. They will be continued for 10 weeks, going on the air each Friday night from 8 to 8:15 p. m., mountain standard time.

Clevenger's student flyers will sit in their own homes with perhaps electric fans blowing wind in their faces. They can set a broomstick between their knees to take the place of a "joy stick." A genuine airplane motor will be set up in the KOA studio to add greater realism to the lessons. See picture on page 11.



Venus Now Visible in Daylight!

By JAMES STOKLEY

Science Service Staff Writer

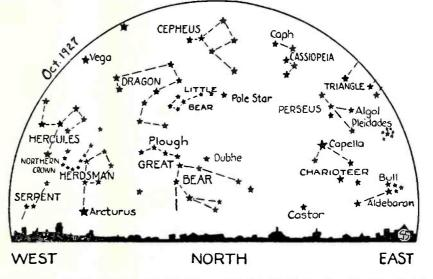
(Copyright 1927 by Science Service, Inc.)

OOK for Venus in the daytime! Ordinarily, the only astronomical body that we are privileged to observe during daylight is the nearest of all the stars, the sun. Sometimes, when the moon is near first or last quarter we see it, in the former case in the afternoon, in the latter in the morning.

But to these two this month is added the planet Venus. Brightest of all the planets when it is brightest, the brilliancy of Venus this month is inferior only to the sun and moon. On October 17, it attains its greatest magnitude, and for perhaps a week or more either side of that date it will be easily visible in the morning sky, if you know where to look for it.

One way of finding it in the day time would be to get up before sunrise. Then it will be blazing in the east, and there will be no doubt of its identity. By watching it carefully until the run rises, you can easily see it in day light. But a simpler method, and one not requiring such early rising, is to use the celestial guide, the moon, on October 21.

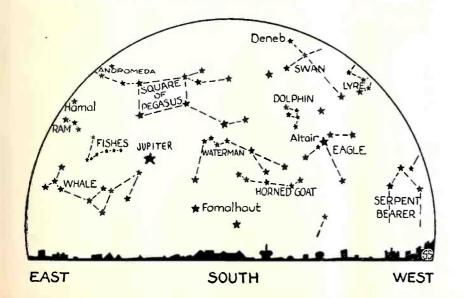
On that date the moon and Venus are in conjunction. That means that they will be as close together as they will get on this particular circuit of the moon around its orbit. At 8:00 a.m., eastern standard time, Venus will be about seven and a half degrees south of the moon. The moon itself is about half a degree in diameter, so if you



find the moon in the south on the morning of the twenty-first, and then look about fifteen times its diameter to the south, there you will see Venus. On the 15th of the month, Venus will be directly south at 9:17 a. m. local time, so that will also help you to find it.

Invisible Light Shows Star in Day Of course, Venus is not a star. It is a

planet. The only star that can be seen in the day, as was said before, is the sun. But




with the aid of the photographic plate and invisible light, the stars can be photographed in full daylight.

If we were on the moon, the stars would all be visible even if the sun were above the horizon. The sky would look black, either at day or night. The reason why the earth's sky doesn't look black is because, unlike the moon, we are surrounded by a gaseous atmosphere. It is the atmosphere that reflects the short waves of light, the blue ones, and makes the sky look blue.

All day, the stars are in the sky above us, just as at night. If you look to the north, about 40 degrees above the horizon, you are looking at the pole star just as when you look at the same part of the sky at night. But in the daytime, the blue light from the sky enters your eye also. It is much more intense than the light from Polaris. The star is therefore invisible.

But the sky light consists predominantly of the short waves of light—the blue, and ultraviolet ones. The light from the star contains these rays, but it also contains a large proportion of longer waves, the wave that we call the infra red. These are invisible, because the retina of the human eye is not affected by their relatively slow vibrations, but a photographic plate can be treated so that it will record their impressions. And a dyed filter can be made that

(Continued on page 30)



Halldorson Overtone Audio Transformers, each \$6.00

3,000 MILES THOMPSON

Power-Selectivity-Distance-Volume-Overtone amplification

You'll be amazed at the results that this receiver will give you. Halldorson Precision long wave transformers and Overtone audio transformers are the heart of the Thompson Super Seven. Because they are built like the finest watches they will give you results that you never dreamed possible. The ability to detect and reproduce weak signals is so acute that the set has un-

limited range. Overtones that give depth and life to all music are brought to the fore-ground with a richness that is astonishing. The selectivity is so marked that powerful local stations can be tuned out and distance brought through with ease. Get your parts today, a few hours work and your set is ready to be initiated in the realms of distant stations, and you'll be surprised at the low cost of the complete parts for so efficient a receiver.

The HALLDORSON CO., 223 W. Jackson, Chicage, Ill.



RADIO AGE for October, 1927

WITH THE SUPER SEVEN

J Fitzgerald, Chicago, Ill., writes: On Monday night August 29 J logged 35 stations in two hours and the next night when all powerful locals were on the air went hack and pulled in 18 of the same stations. The THOMPSON SUPER SEVEN is some receiver.

Henry Stuerzl, Chicago, Ill., Says:

I have owned many supers hut the Thompson Super serve for tonal quality and distance has everything beat. I can cover the country from coast to cosst al-most every ereming. The tonal quality and volume on distance stations is uncanny. Precision hull apparatus sure make a big difference.

And now on top of all the good news comes still more praise, Louis Buck, Winnipeg, Can-ada, adds the final proof

Have had the THOMPSON SUPER SEVEN working now for about 3 wecks and have had several stations over three thousand miles regular. Can set the dials at ten o'clock (eight o'clock Pacific Time.) and KFI comes through with enough volume to dance to. Can always pick up PWX, Havana, Cuba, when they are on the air and have also had CYX, Metico City two or three times. Even up here where reception is fairly good I have never heard a receiver perform the way this one will.



Halldorson Precision Long Wave Transformers each \$6.00


Camfield Equaltune Condensers SPECIFIED FOR THOMPSON SUPER 7 THEY ARE MANUFACTURED IN ALL POPULAR CAPACITIES AND IN UNITS OF ONE TO FIVE GANGS. Capacity .00015 .00025 Туре 151 (Single) (Single) (Two Gang) radio set \$ 5.00 5.50 .00025

201	(Sille)	.00040	0.00
252	(Two Gang)	.00025	10.00
253	(Three Gang)	.00025	14.00
351	(Single)	.00035	5.75
352	(Two Gang)	.00035	10.50
353	(Three Gang)	.00035	15.00
354	(Four Gang)	.00035	18.00
355	(Five Gang)	.00035	21.00
501	(Single)	.0005	6.00
502	(Two Gang)	.0005	11.50
503	(Three Gang)	.0005	16.00
	Mounting Brackets	(per pair)	20.00
11	mounting Drackets	(per pair)	

CAMFIELD RADIO MFG. CO.

FOR BEST RESULTS With the Thompson Super-Heterodyne

use the Bodine Deluxe Loop




The characteristics of this loop meet perfectly the require-ments of the Thompson hookup described in this issue, and all

Order model L-500 for .0005 mfd., and L-350 for .00035 mfd. condensers. Either model \$12.00.

MAIL THIS COUPON!

BODINE ELECTRIC COMPANY, 2258 W. Ohio St., Chicago. Send me full information on the Bodime De-Luxe Loop for super-heterodyne sets.

Nаше Address



Member R. M. A.

Immediate Delivery of Complete Parts

For the New THOMPSON SUPER SEVEN

Write Today

For your cost on this receiver and a copy of our latest big radio catalog. Listing everything in radio at big savings.

WESTERN RADIO MFG. CO. 128 W. Lake St., Chicago, Ill. "Dept. A"

Exclusively Specified For the Thompson Super Seven



The smallest details in Tobe Conden-

sers have been studied to make them the choice of every engineer. If you want to be sure you have the best use

Tobe Condensers.



TOBE DEUTSCHMANN CO. Cambridge Mass.

A Universal Condenser designed to give better operation in any

CAMFIELD CONDENSERS UNEQUALED FOR ACCURACY, MECHANICAL DESIGN, ELEC-TRICAL EFFICIENCY, WORKMANSHIP AP-PEARANCE AND GENERAL UTILITY.

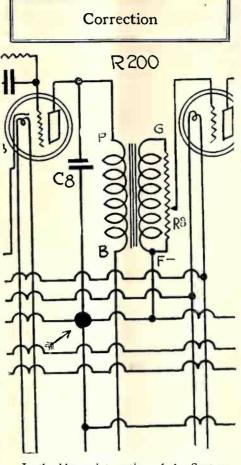
WRITE FOR LITERATURE ON COMPLETE LINE OF CAMFIELD RADIO PRODUCTS.

35 E. Wacker Drive, Chicago



Electricity For Colds

A new way of curing colds by applying electric heat to the inflamed interior of the nose is advocated by Dr. H. Bordier. of Lyons, France. The method is credited ~~~ to a physician of Athens, Greece, Dr. Tsinoukas: but Dr. Bordier has improved and perfected it and has subjected it, he reports, to extensive trial. The method depends upon the electric treatment called diathermy. This is really the application of heat, not of electricity, but } electricity is used to generate the heat. High-frequency electric currents, not unlike the currents used in radio, are sent through the body or parts of it and are so controlled that a part of their electric energy is converted into heat just where the physician wishes that heat to be applied. A hot poultice or a hot water bottle applies the heat chiefly at the surface of the skin. Interior tissues are heated only by inward conduction of the The diathermic methods, on the heat. other hand, can apply internal heat without heating the outer skin at all. In Dr. Bordier's method of treating colds metal plates are applied at either side of the nose and the diathermic current is sent between them so that the inner membranes of the nose, not the skin, receive the major part of the heat produced. The Lyons physician reports remarkable successes from a few minutes of such treatment. As might be expected, the treatment is more successful when a cold is just beginning than after it is well on its way. Physicians now regard the common cold as one of the most dangerous diseases, because of the more serious troubles for which it may open the way. The new treatment will probably be tried widely and soon.



In the blue print section of the September issue, page 19, the circuit diagram of the Radio Age 6-Tube A C Receiver does not show the grid returns connecting to negative B lead. The correction is illustrated in the accompanying section of the original circuit lay-out.

VENUS NOW VISIBLE IN DAYLIGHT (Continued from page 23) will stop the blue waves, but will pass the slow infra red ones.

This gives the means of photographing stars in full sunlight. A photographic telescope, which is nothing but a huge camera, is employed. At the end opposite the lens is placed a plate sensitized to the infra red. Over the plate is placed a filter that stops all the sky light. Then the star's light, or at least a large part of it, gets through, and leaves its impression on the sensitive emulsion.

At best, however, infra red plates are not very sensitive compared to ordinary plates. and so long exposures are required to record even the brightest stars. During this exposure, the telescope is driven by clockwork to follow their motion. Faint stars can hardly be recorded at all, so the method of photographing stars in the daytime is principally of interest as an interesting stunt. As long as we have dark nights, astronomers will continue to take most of their star pictures between sunset and sunrise.

Jupiter Also Visible

Jupiter, largest of the planets, is also visible this month, but in the evening sky, as it has been for many weeks. It is directly south about ten o'clock. If one were to watch it night by night, as it moves among the stars, and note its position carefully, a peculiar feature of its motion would be apparent. Jupiter, like all the planets, moves around the sun from west to east. But this month it seems to move from east to west. It is in the constellation of Pisces, the fishes, and at the end of the month it will be about three and a half degrees to the west of its position at the beginning of the month. Yet a few months ago, it could have been seen moving from west to east, and in November it will seem to turn around and start moving east again.

How is this? Four centuries ago, as for two thousand years previously, it was interpreted as an actual change in the motion of the planet. According to the Ptolemaic theory, which was then universally ac-cepted, Jupiter moved in a small circle. This was called the epicycle, and its center moved in a larger circle around the earth. Though the motion of the center of the epicycle was always from west to east, the motion of the planet itself was sometimes in the opposite direction.

Explained by Copérnicus

In 1543, with the publication of the theory of Copernicus that the sun was at the center of the solar system, and that the earth, like the other planets, revolved around it, a new explanation was offered. This is the one which we now know to be true.

Copernicus showed that we do not observe Jupiter from a stationary object. The earth, and we with it, are moving. The combination of the motion of the earth and the motion of Jupiter is to be blamed for the backsliding of that orb. Anyone who has been on a train in a station when another came in on the adjoining track can appreciate the situation. Often, it is impossible to tell whether the train we are on, or the other one, is moving. Frequently we are greatly surprised, when we have been quite sure that our journey had started, to look out the other side, and find ourselves still in the station.

The situation with Jupiter is the same. This month Jupiter, as always, is moving from west to east. So is the earth. But we are moving faster than Jupiter, and so we leave it behind. We are not aware of the motion of the earth and so the effect is that Jupiter moves backwards.

Square in Pegasus Conspicuous

As for the stars this month, the "Great Square" in Pegasus is conspicuous and is indicated on the map. This figure is one of the most familiar in the autumn and early winter sky. Over to the west, the "Northern Cross," or Cygnus, the swan, is now magnificent in its upright position, with the brilliant Deneb at the top.

Below Deneb, and to the North, is the bright Vega, in Lyra, the lyre. To the south is Altair, in Aquila, the eagle. Like the great square, the triangle formed by Deneb, Altair and Vega, is a useful guidepost in finding stellar objects. Low in the east there appears the ruddy Aldebaran, the eye of Taurus, the Bull, which in the coming months will be a prominent constellation in the evening sky.



Save 50%

No better "A" Socket Power Unit can be obtained even at twice this amazingly low price. Combines all the efficiency of plate current with the undoubted con-venience of socket power. No bothersome hauling around of batteries to be charged. No hum or noise. Highest quality West-inghouse electrical equipment. Operates on 50 or 60 cycles at 110 volts A. C. Thousands of satisfied users prove the worth of World Power Units. Approved by rigid tests of Radio News and other leading Laboratories.

Send No Money Just name and we will ship day order is received by express C. O. D. subject to examination on arrival. 5% discount for cash in full with order. NOW is the time to do it.

WORLD BATTERY COMPANY

50. Wabash Ave., Dept. 61, CHICAGO, ILL. Station WSBC owned and operated by World Battery Company



Ö 0

Ê

Big Discount to Agents

From this Price

Has Complete A-B Power Unit

Has Complete A-B Power Unit A REAL ALL ELECTRIC Radio with one of the beat A-B power units on the market—no batter-ies needed—at the world's lowest price. This Marwood can't be excelled at ANY price. If you has electricity in your home, just plug nice the lectricity in your home, just plug nice the lectricity in your home, just plug nice the lectricity in your home, just plug nice the day to operate. Always have 100% volume. ALL ELECTRIC Radios are high priced because they are new. We cut profit to the bone and offer a \$250.00 outfit for \$98.00 retail price. Big dis-count to Agents. Don't buy any Radio 'til you get details of this sensational new ALL ELECTRIC Marwood.

14/11

Sone Only

MARWOOL

All Electric Or Battery Operation

AGAIN Marwood is a year ahead-with the Radio sensation of 1928-at a low price that smashes Radio profiteering. Here's the sensation they're all talking about-the marvelous 8 Tube Single Control Marwood for BATTERY or ALL ELECTRIC oper-ation. Direct from the factory for only \$69.00 retail price-price far below that of smaller, less powerful Radios. Big dis-count to Agents from this price. You can't beat this wonderful new Marwood and you can't touch this low price. Why pay more for less quality? To prove that Marwood can't be beat we let you use it on 30 Days Free Trial in your own home. Test it in every way. Compare it with any Radio for tone, quality, volume, distance, selectivity, beauty. If you don't say that it is a wonder, return it to us. We take the risk.

New Exclusive Features

Do you want coast to coast with volume enough to fill a theatre? Do you want amazing distance that only super-power Radios like the Marwood 8 can get? Do you want ultra-selectivity to cut out interforence? Then you must test this Marwood on 30 Days Free Trial. An amazing surprise swaits you. A fip of your finger makes it ultra-selective-or broad-just as you want it. Every Marwood is perfectly BALANCED-a real labora-tory job. Its simple one drum control gets ALL the stations on the wave band with ease. A beautiful, guaranted, super-efficient Radio in handsome walnut cabinets and consoles. A radio really worth double our low price.

Buy From Factory-**Save** 1/2

Why pay profits to several middlemen? A Marwood in any retail store would cost practically three times our low direct-from-the-factory price. Our policy is high-est quality plus small profit and enormous sales. You get the benefit. Marwood is a pioneer, responsible Radio, with a good reputation to guard. We insist on the best-and we charge the least. If you want next year's improvements NOW-you must get a Marwood -the Radio that's a year ahead.



Make Big Spare-Time Money

Get your own Radio at wholesale price. It's easy to get orders for the Marwood from your friends and nabors. Folks buy quick when they compare Marwood quality and low prices. We want local agents and dealers in each territory to handle the enormous business created by our national advertising. Make \$100 a week or more in spare time demonatrating at home. No experience or capital needed. We show you how. This is the biggest season in Radio history. Everybody wants a Radio. Get in now. Rush coupon for 30 Days Free Trial, beautiful Catalog, Agents' Confi-dential Prices and Agents' New Plan.

MARWOOD	RADIO CORP.	
5315 Rave Dept. A-3	nswood Ave. Chicago, Ill.	

Get Our Discounts Before Your Buy a Radio

Bie Discount

a om Thu

1119

...

11700

14/11

23(03

Don't buy any Radio't il you get our big discounts and cat-alog. Save half and get a Radio that IS a Radio. Try any Marwood on 30 Days Free Trial at our risk. Tune in coast to coast on loud speaker with enormous volume, clear as a bell. Let your wife and children operate it. Compare it with any Radio regardleas of price. If you don't get the surprise of your life return it. We take the risk. Don't let Marwood low prices lead you to believe Marwood is not the higheat quality. We have smashed Radio prices. You save half.

6 Tube – 1 Control

This is the Marwood 6 Tube, 1 Control for BATTERY or ALL ELECTRIC operation. Gets coast to coast on loud speaker with great volume. Only \$47.00 retail. Big dis-counts to Agenta. Comes in handsome walnut cabinets and consoles. This low price cannot be equalled by any other high grade 6 tube Radio. Has the volume of any 7 tube set. If you want a 6 tube Radio you can't beat a Marwood and you can't touch our low price.



Uncle Sam Needs More Radio Reports from Ships to Aid Fliers

ToWARD the end of April, when preparations were started for transatlantic flights by airplane, the number of ocean weather reports received by the Weather Bureau of the United States Department of Agriculture from ships plying the north Atlantic steamer lanes took a jump. It increased from four or five a day to twenty-five or thirty when interest in the flight projects was at its height. As a result, it was possible to keep the flyers well advised as to the winds, storms and fogs they would be likely to encounter.

This weather service, without which the hazards of the flights would have been enormously increased, was made possible largely by the voluntary co-operation of shipmasters and of the radio companies, which collected ocean weather information twice daily and delivered it to the Weather Bureau for charting and analysis. In future transatlatic flying, such voluntary co-operation will hardly be as readily forthcoming, since the novelty of the enterprise will be gone and public interest in it less keen.

Officials of the Weather Bureau are accordingly figuring out what can be done to stimulate interest in ocean weather reports, which are valuable in forecasting weather conditions on land as well as in adding to the safety of flying and of navigation. It is their hope that shipmasters who have been sending out weather reports in the last two months will have formed the habit and will continue the work when the present flying season is over. Nevertheless, something more permanently dependable is essential.

One obstacle is the cost of taking observations and making them available by radio and telegraph to the weather forecasters. This cost has to be met by someone, even if it is voluntarily assumed and widely distributed as it was during the period in which weather service was maintained for the transatlatic flyers. The Weather Bureau's funds do not suffice for payment of observer, services and radio tolls from all ships.

That a more complete and extensive organization of ship service is necessary is shown by the fact that on some days while the flyers were waiting for favorable conditions the Weather Bureau did not get a single ship report from areas a thousand miles wide in the Atlantic. Even on May 18, two days before Lindbergh made his successful flight, no report was received from any ship between longitude 40 west and the Irish coast. It was not until he had started that weather reports from ships became nearly adequate. When Chamberlin made his flight the amount of information coming in was more abundant than in any previous period and continued so even after his successful landing in Germany.

Although the cost of getting ocean weather reports is a difficulty, perhaps a greater one is the fact that often there



Ensign S. V. Edwards, U. S. N., seen at the radio set he will operate in the huge Sikorsky plane recently built for trans-Atlantic flights. The set is designed to be capable of sending and receiving messages from France or the United States as soon as it takes the air, having both a low and long wave length. The set weighs 125 pounds and was built by the Washington Navy Yard.—*Pholo copyright by Henry Miller*.

are no ships in areas where dangerous conditions exist. Moreover, when ships are warned of storm areas they avoid them. The hurricane that struck Florida last year, for example, was forecast by the Weather Bureau, and ships in the hurricane area were advised of its approach. They got out of the way so promptly that for twenty-four hours before the storm struck the coast not a single weather report was received from a ship in the hurricane area, for the good reason that none were there. Another difficulty is heavy competition for the use of Atlantic radio facilities. Ships on the regular traffic lanes in the Pacific much more commonly and regularly send weather reports than those on the New York to Europe routes in the Atlantic.

Apparently, moreover, the value of weather forecasts to Atlantic shipmasters is not a sufficient inducement to them to make regular weather reports, since most ocean liners are well able to cope with ordinary storm conditions. Nevertheless, information of big blows would be of value to ocean liners,

Eventually, when funds and facilities permit, the Weather Bureau hopes to get reports twice daily from all the ships in the Atlantic lanes. Such reports, supplemented by reports from land stations in this country, in Canada, in Greenland and Iceland, and also in Europe would make possible the preparation of complete ocean weather charts and dependable forecasts every day.

It is easy for shipmasters to give the required information. They are asked merely to state the position of their vessel, the barometric pressure, the barometric change in the preceding two hours, the force and direction of the wind, the kind, quantity, and movement of clouds, the presence or absence of fog, and brief remarks on any unusual weather conditions that may prevail, such as squalls, storms, or heavy seas. Radio transmission is simplified by the use of a code.

Loud Speakers a Thief Trap

A new burglar alarm which will call for help if the wall of a bank vault is merely tapped once or twice with a hammer has been perfected by the Bell Telephone Laboratories and is described in a recent issue of the Bell Laboratories Record, circulated privately by that institution. The device does not respond to the sound of the blow, as an ordinary telephone would, but to the vibration set up by the hammerstroke in the steel or concrete of the vault. This vibration is made to move a delicate electric apparatus, first developed during the war for the purpose of detecting enemy submarines. This device then operates a second instrument which is a modification of the unit used in radio loudspeakers. This, in turn, sends an alarm signal over a wire to a central office, from which help is sent. The vibrations set up in the vault by drilling into it or even by the sputtering of the steel while being melted with an oxy-hydrogen torch or with an electric arc, will also be detected by the apparatus. On the other hand, the vibration-detector is so constructed that it does not respond to vibrations caused by persons walking nearby or by railway trains or passing vehicles. The device is "tuned" only to those particular vibrations which indicate danger, just as a string of a violin is tuned to one particular note. The new system has been installed by the Holmes Electric Protective Company in two cities, New York and Philadelphia.

Radio's Acute Ear

The superiority of modern radio apparatus to the human ear, considered as a listening device, was demonstrated recently in England during an attempt to broadcast the song of that seldom-heard bird, the nightingale. A feathered songster far off in the distance burst into song while the experiment was going on. The engineers at the microphone heard nothing. The distant song was too faint and the engineers were trying to hear and to broadcast the song of another bird, believed to be near at hand but silent. However, the distant song, missed by the human ears that were on the spot, was picked up by the specially sensitive microphone that was being used and was broadcast, without the knowledge of the engineers directing the experiment. Radio listeners

many miles away heard it perfectly, although the sounds themselves seem to have been quite inaudible to the nearby ears. Modern radio apparatus can act as a magnifier for sounds, much as a microscope can magnify objects too small to be visible to the naked eye.

Radio's Record Order

The largest order for radio sets ever written was recently given to John L. Limes, assistant sales manager of the Crosley Radio Corporation, by R. B. Austrian and R. B. Rose of the R. B. Rose Company, New York City. The order called for \$1,000,000 worth of Crosley radio sets to be sold through radio departments operated by the Rose Company in

stores throughout the country. Fortyeight radio departments were included in the contract in twenty-eight large cities extending from coast to coast.

According to Limes, in taking this order the Crosley Radio Corporation acted only as agent for its distributors. The sets will be delivered to the Rose retail departments by local Crosley distributors and the orders handled through them.



We Carry a Complete Line of Parts for the Following Circuits:

Worlds Record Super Ten

Thompson Super Seven

1928 Infradyne

Melo-Heald Fourteen Tubes Electrically Operated T. R. F. Receiver

St. James Super A Portable ''B'' Eliminator Tester

Tyrman Ten Victoreen Super Q. R. S. ABC Unit Aerodyne Raytheon ABC Power Unit Camfield Super 9 Strobodyne Silver-Marshall Magnaformer 9-8 Improved Remler 45 KC Super Heterodyne Aero Short Wave Improved Nine-in-Line Receiver Aero Seven Tube Phasatrol Eight-in-Line Super Ultra Powerful Distortionless Amplifier The "Best Lincoln" Nine Super Heterodyne Two Tube Browning Drake Amertran Power Supply Camfield Seven Chicago Daily News Receiver Karas Equamatic Two Dial



Independent Radio Manufacturers Start Battle

By OSWALD F. SCHUETTE, Executive Secretary, Radio Protective Association

THE case of the so-called "independent" manufacturers radio against the Radio Corporation of America rests upon a vital and fundamental principle that is important to all American industry. Ever since the Sherman Anti-Trust law passed in 1890, attempts have been made to evade its purpose by private corporations, under the pretext of patent ownership. The fundamental social doctrine of the United States, guarded zealously by its statutes and its courts, is that monopoly destroys both industry and democracy.

There is voluminous evidence in the archives of Congress and in such text compilations as Vaughn's "Economics of our Patent System" (MacMillan, 1925) that the concentration of control over an industry under one balance sheet stifles and suppresses the art of the industry. Developments which threaten to make existing assets obsolete are placed on the shelf and inventors find it useless to deal with the one existing customer.

Under the Constitution of the United States, the patent laws are written to promote the progress of science and the useful arts. The patent statutes are designed to stimulate invention and the use of patents to obtain a contrary effect is a perversion of these laws. Furthermore, the courts have held that patents do not give a license to any one to escape the prohibitious of the Sherman and Clayton Anti-Trust statutes, and have held therefore that the pooling of competing patents, resulting in the restraint of trade, is illegal.

In this light, let us examine the position of the Radio Corporation of America and the independent radio manufacturers. Almost a year after the Armistice, in the turmoil still existing in the Washington departments of the government, the Radio Corporation of America came into being, and now the Radio Corporation claims it was created "at the request of the government." As a matter of fact, the report of the Federal Trade Commission on the Radio Industry, made in 1923 (page 16) reveals that Secretary Daniels refused to sanction the Radio Corporation plan, stating that he believed in government ownership of radio and that only Congress could sanction such a move. Apparently the officials of the War Department also refused to sanction this plan.

According to this report, when the formation of the Radio Corporation of America was first discussed with navy officials in the spring of 1919 it was planned only to authorize the General Electric Company to buy existing Marconi patents and pool them with the General Electric Company's inventions. This was actually accomplished in October, 1919, and the Radio Corporation was incorporated. It was not until July, 1920, that the patents of the American Telephone and Telegraph Com-

pany and its subsidiary, the Western Electric Company, were put into the pool, and another year—in June, 1921—that the patents of the Westinghouse Electric and Manufacturing Company and its subsidiary, the International Radio Telegraph Company, were absorbed under a series of agreements which practically divided the ownership and control of the Radio Corporation among the General Electric Company, the Westinghouse Company and the American Telephone and Telegraph Company.

As a result, there were pooled in the hands of the Radio Corporation approximately 1,000 radio patents and the parent companies entered into a series of agreements with the Radio Corporation and with each other that are of the greatest significance and importance to the radio industry, and to which we will refer, in detail, hereafter.

With reference to whether the patents so pooled were competing patents, let us consider here only a few radio circuit The alleged superheterodyne, the patents. tuned radio frequency, and the regenerative patents were among those pooled. David A. Sarnoff, Vice President of the Radio Corporation of America, in referring to the superheterodyne sets in a public statement declared that "it is the one element of our line that most distinguishes it from competitive radio equipment. Judge Thacher, in the Atwater Kent case, in supporting the contention of the Radio Corporation, held that the Westinghouse Company's Armstrong circuit, alleged to cover regeneration, was "utterly different" from the Alexanderson patent, owned by the General Electric Company, alleged to cover tuned radio frequency.

It certainly should not be difficult for radio engineers to conclude that among 1,000 patents there must be a number of similarly interesting examples of competitive inventions.

As conclusive evidence of the total disregard by the Radio Corporation of America and its parent companies of this fundamental and far-reaching principle of our anti-trust laws, we point to the clause recurring with startling and significant emphasis in all the agreements between the R. C. A. and the parent companies and between the parent companies themselves, providing for the pooling of "all future inventions." It is hard to imagine any future radio invention which would not be competitive with what has already been developed.

Another important detail in these agreements was the careful division in the activities of the parent companies, whereby they eliminated competition among themselves. To the General Electric Company was apportioned 60 per cent of all the manufacture of commercial receiving apparatus, including tubes. To the Westinghouse Company was allotted 40 per

cent. The American Telephone and Telegraph Company was given the exclusive right to all commercial activity in wireless telephony. What does this promise for the development of wireless telephony in the United States? We are still using telephone apparatus developed thirty years ago, although many improvements have been made in the art and have long been in use in Europe. Wireless telephone service is already installed on fast German trains for the use of passengers.

Now, after all these steps toward a monopoly, we find the Radio Corporation, according to Mr. Sarnoff's statement, "licensing competitors under patents necessary for the type and character of set upon which they (the competitors) have built their business." Mr. Sarnoff has announced also that "it is the policy of the Radio Corporation to encourage legitimate competition."

Mr. Sarnoff says that the terms of the licensing agreement are well known to the radio trade. What are they? In substance, a licensee agrees to pay a royalty of 71/2 per cent of his invoice price of radio sets, including cabinets, speakers, socket power equipment or batteries, and other accessories, with a minimum guarantee of \$100,000 for a period of four and one-half years; this, for the privilege only -and this is of the utmost importanceof making tuned radio frequency receivers. They are licensed to use only their present manufacturing facilities and the license agreement cannot inure to the benefit of assigns, successors or legal representatives of the licensee without the written consent of the R. C. A. In other words, consolidation and amalgamation by a licensee are at the option of the R. C. A. Mr. Sarnoff has said he intends to control the entrance of any new aggregation of capital into the radio business, and that is the meaning of this particular paragraph.

The licensees, further, must license the Radio Corporation of America, or any of the parent companies, under any patents they may have or may obtain, in any field, during the term of agreement, at a reasonable price. And if one cannot be agreed upon, the value is to be fixed by the *New York* Statute of Arbitration.

Another clause requires the licensee to purchase sufficient tubes from the Radio Corporation of America initially to actuate all the sets made by the licensee. In defending this clause, Mr. Sarnoff points out the importance of tubes in the operation of sets and adds that "the tube is the neck of the bottle in the modern radio set." Mr. Sarnoff's metaphor is a particularly happy one: No bottle can rise higher than its neck! Under this clause in the license agreement, the Radio Corporation of America will control the type and efficiency of the sets manufactured by the licensee. Under this clause, the development and engineering of the sets of the

RADIO AGE for October, 1927

licensees will be dictated by the R. C. A. Furthermore, although Mr. Sarnoff concedes, undoubtedly by advice of counsel, the right to other manufacturers "not in-fringing patents" to compete for the replacement market, it needs no argument in a magazine read by the radio trade to prove that this clause is intended to assure to the Radio Corporation a complete monopoly of the tube business.

Mr. Sarnoff may claim that this is fostering "legitimate competition," and it is probably true that this fostering has been carefully guided by his legal department because it is obviously designed to give the Radio Corporation control of its competitors and to keep them in subservience. How many radio manufacturers in the past three years could have met an additional 7½ per cent cash outlay at the end of each radio season? How many could have paid the \$100,000 a year minimum? Each year the ranks would have decreased. All the commercial uncertainties of the past are still with us, and now the licensees have the additional one of making the public pay the increased price necessitated by these royalties. No one knows better than Mr. Sarnoff the financial vicissitudes





At the San Francisco Radio Exposition the new 1928 Infradyne "stole the show." It proved that the real radio enthusiasts want something better, something that will out-perform all competition. Of course, interest focused on the Infradyne. Here is a circuit-built in a few hours-easy to operate -which will roam the ether and pick out station after station which no one else can get. And yet its ability to snare stations thousands of miles away means no sacrifice of selectivity or tone purity. This is 1930 radio today, "for the man who looks and thinks ahead.

The following Remler units, plus a few incidental parts, will give you a complete Infradyne.

Remler Foundation Kit No. 750	52.00
Remler Infradyne Cabinet, No. 760	15.00
Remler R. F. Amplifier, No. 710	55.00
Remler Infradyne Amplifier, No. 700.	27.50
Write for complete descriptive information	

260 First Street San Francisco



Best Hookups—Thirty Cents Each!

We have laid aside a limited number of back issues of RADIO AGE for your use. Below are listed the best hookups and diagrams to be found in them. Select the ones you want and enclose 30 cents in stamps for each one desired

March, 1926 -Improving the Browning-Drake. -Rheostatless Tubes in a Set. -How to Make a Wavemeter-Blueprint. January, 1927 —Full Data on Worlds Record Set. —Dual TC Receiver. —Clough Super Design. May, 1926 -Short Wave Transmitter—Blueprint. -Simplifying Battery Charging. --Protecting Your Inventions. February, 1927 —Building the Hammarlund-Roberts. —Making a 36 Inch Cone Speaker. —Browning Drake Power Operated. June, 1926 -Simple Srystal Set. -Golden Rule Receiver-Blueprints. August, 1926 —Receiver, Transmitter and Wavemeter. —Beginners 200 mile Crystal Set. —Changing to Single Control. March, 1927 September, 1926 -Loop and Four Tubes. -How to Make a Grid Meter Driver. -Short Wave Wavemeter. April, 1927 -Inexpensive B. Eliminator. -One Spot Superhet. -Power Amplifier for Quality (Blueprint) October, 1926 Crystal Control Low Power Transmitter (Blue--Raytheon Design for A B C Elimination -What Type Loud Speaker to Use. -Nine Tube Super Brings Back Faith. November, 1926 -Blueprints of the Henry-Lyford. -Worlds Record Super With Large Tubes. -How to Use a Power Tube in Your Set. (b.ue prints.)

December, 1926

- -Starting Radio with Crystal Set. -Six Tube Shielded Receiver. -Types of Rectifiers Discussed.

- -Ideal Model Worlds Record Super. -Building the Hammarlund-Roberts.
- Ridding Supers of Repeat Points.
- May-June, 1927 —Complete Trouble Shooter for Supers. —9 Tubes for Worlds Record Super.
- July-August, 1927 —Building Vacuum Tube Voltmeter —Low Power Crystal Control Transmitter.
- September, 1927 —New A. C. Tubes in a Six-Tube R. F. Receiver

Radio Age, Inc., 500-510 N. Dearborn St., Chicago

35

Chicago

New York

of the manufacture of radio sets. He must therefore know of the power which the Radio Corporation of America will gain over the radio industry by its position as a creditor under these license agreements with its competitors.

In other words, how can the Radio Corporation of America claim that it is fostering competition by placing its competitors in a frame of mind where they must be ever conscious that they have to meet a fixed cash liability of $7\frac{1}{2}$ per cent of their billings with \$100,000 as the annual minimum; that their engineering must be built around the R. C. A. tube characteristics and their production around R. C. A. tube deliveries; that if they desire to consider their business as a realizeable or negotiable asset they must keep themselves in good standing with the Radio Corporation of America?

And at all times, every signatory of one of these licensing agreements must have before him the possibility that new inventions may destroy the commercial value of the ruined radio frequency circuit. But the \$100,000 a year minimum would remain in force. Even the R. C. A. might embarass its licensees by such an invention or it might put the invention on the shelf and keep the royalty income, is another evidence of the power which a monopoly has to throttle the development of an inindustry.

So we have the picture of three of America's greatest corporations in the electrical field pooling their patents to build a radio monopoly. That is the Goliath which the independent manufacturers are called upon to meet. It has licensed such as it chooses among its competitors, and if it can carry out its program it will condemn to death by far the largest majority numerically of the manufacturers of receiving sets, as well as 75 per cent of the manufacturers of tubes, accessories and parts. And the few it permits to remain will be compelled to live in the same subservience which it now imposes by its license agreements upon those of its competitors who pay their loyalties, into its treasury. If the Radio Corporation is allowed to carry out these plans, the independent dealer will be forced to go the same way as the independent manufacturer, for it is the history monopoly that the destruction of competition makes the few dealers that remain mere hired salesmen of the trust.

So far as the listening public is concerned, the consummation of this monopoly will mean higher prices for sets. Under the battle-cry of "stabilization" there will be stagnation in the development of the radio industry; under the pretense of the patent laws there will be a stifled art; in defiance of the anti-trust laws, there will be the destruction of competition.

The future of radio is still untouched. Before us there opens a broad vista of partially explored fields of radio science —television, wireless telephony, telephotography, broadcasting of power, the breaking down and building up of the electrons in food, the transmission of the life-giving ultra-violet rays, and the many ramifications that lead from these. Yet in all of these there is to be no commercial basis

for independent or competitive development.

It was to meet this crisis in the radio industry that the Radio Protective Association was formed by outstanding representatives among the independent manufacturers to secure the protection of the laws for this great and growing industry; to mobilize public opinion on behalf of a free art; to appeal to Congress and the other federal authorities at Washington as well as the courts against the menace which threatens them. The Federal Trade Commission is already investigating the Radio Corporation of America. Resolutions are pending in the Senate to investigate the great aggregations of capital in holding companies in the electrical industry and it will not be difficult to broaden these to cover the power which such an aggregation of capital could obtain, through monopoly of the radio industry, over the welfare, the happiness and even the politics of the American people.

Sandstorms Affect Aerials

That the sandstorms which occasionally annoy the residents of western Texas are remarkably good generators of electricity as well as of discomfort was announced to the recent meeting of the American Physical Society, in Reno, Nevada, by Messrs. E. F. George, W. M. Young and Harry Hill, of the Texas Technological Persons College, at Lubbock, Texas. caught in these storms have frequently experienced, the Texas physicists report, severe electric manifestations. Sharn shocks may be felt from radio antennas, fence wires or other metal objects. The electric ignition systems of automobiles sometimes refuse to work while such a Using the antenna storm is going on. wire of a large radio station, the three scientists have made actual measurements of the amounts of electricity involved. Voltages as high as 40,000 volts have been observed; amply high enough to cause death if the amount of current obtained were sufficient. Fortunately, the current discharged by the storm into such a single wire is too small, in most cases at least, to be dangerous to life, although it may reach a hundred million times the electric current normally present in the atmosphere. The source of the electricity generated by standstorms is supposed to be the friction between the flying grains of sand in the air and between these sand grains and stationary objects. The air of western Texas is usually so dry that this frictional electricity is not dissipated, as it would be in moist air.

Independents Organize

The battle against radio monopoly in the United States has been brought nearer to a crisis by the organization of the Radio Protective Association, with headquarters in Chicago. That conflict promises to be of decisive importance to the future of the entire radio industry—not only to manufacturers and dealers, but to the listening public as well.

Representatives of about thirty manufacturers, from all parts of the country, took the initial steps in the formation of this anti-trust organization early in August by obtaining a charter of incorporation from the Secretary of State of the state of Illionis. This charter declared the purpose of the association to be "to promote the progress of science and the useful arts insofar as they apply to radio and to preserve the freedom of said science and useful arts."

The following were named as the original board of directors:

Harvey Cory, Neutrowound Radio Manufacturing Company, Homewood, Ill.

Fred S. Armstrong, Vesta Battery Company, Chicago, Ill.

R. W. Augustine, Joy-Kelsey Corporation, Chicago, Ill.

Allen G. Messick, Indiana Manufacturing and Electric Company, Marion, Ind. Harry Sparks, Sparks-Withington Company, Jackson, Mich.

Oswald F. Schuette of Chicago was elected executive secretary and offices have been opened at 134 South LaSalle Street, Chicago, as the headquarters for the fighting.

Organized opposition to all efforts to create a radio monopoly under the pretense of an alleged patent situation will be carried on vigorously and in all quarters, say sponsers for the new organization. The battle is to be taken to Congress, to the Department of Justice, and to the Courts. The Radio Corporation of America and the testimony which it is taking promises startling revelations when it is made public.

As one of the first steps in the progress of the Radio Protective Association, it has carried the fight direct to the 33,000 radio dealers of the United States. These dealers occupy a vital position in the coming battlefield for they must stand between the radio manufacturers and the purchasing public. Anything that increases the price of radio sets will be reflected in the business of these dealers, declare the independent leaders. And anything which destroys competition in the industry by eliminating independent manufacturers will destroy the business lives of the independent dealers as well, and leave those who survive at the mercy of the monopoly.

British Invent Radio Game

A new outdoor sport for radio fans enlivened the recent field day of the Golders Green and Hendon Radio Society, in England. Instead of hunt-the-button it was hunt the radio set. A small radio broadcasting station was set up in secret in the buildings of a farm house. At intervals this station.sent out radio signals. Members of the Society mobilized in the neighborhood and attempted to find the secret station, much as radio scouts in wartime might hunt for the secret radio transmitter of a spy. Mr. Maurice Child, using an apparatus to detect the direction from which radio waves were arriving, made three readings of this direction at different points a few miles apart combined these on a map according to the wellknown surveyor's method of "triangulation" and was thus the first to locate the hidden station winning a prize offered by the British radio magazine, the Wireless World. Four other contestants succeeded in finding the secret station within the time limit set by the rules.

New Aero Circuits Worth Investigating

The Improved Aero-Dyne 6 and the Aero 7 and Aero 4 are destined to be immensely popular this season!

Here sre three new Aero circuits of unusual merit. Each is constructed around a set of improved Aero Universal Coils-the finest and most adaptable inductances ever offered! Learn about them NOW if you are interested in securing finest selectivity, greatest range and Power, truest tone quality and best all-round radio reception.



AERO UNIVERSAL TUNED RADIO FREQUENCY KIT

Especially designed for the Improved AERODYNE 6. Kit consists of 4 twice-matched units. Adaptable to 201-A, 199, 112, and the new 240 and A. C. tubes. Tuning range below 200 to above 550 meters. This kit will make any circuit better in selectivity, tone and range. Will eliminate losses and give the great-est receiving efficiency.



AERO SEVEN TUNED RADIO FREQUENCY KIT

Especially designed for the Aero 7. Kit consists of 3 twice-matched units. Colls are wound on Bakelite skeleton forms, assuring a 95% ait di-electric. Tuning range from below 200 to above 550 meters. Adaptable to 201-A, 199, 112, and the new 240 and A. C. Tubes.



AERO FOUR KIT

An exceptionally efficient kit for use in the Aero 4 and other similar circuits. Consists of one Aero Universal Radio Frequency Transformer and one Aero Universal 3-circuit Tuner. Uses 201-A. 112, 199 and new A. C. Tubes.

A NEW SERVICE

We have arranged to furnish the home set builder with complete Foundation Units for the above asmed Circuite and for the Chicago Daily News 4-Tube Receiver and the Aero Transmitter Bet. drilled and engraved on Westing-house Micarta. Detailed blueprints and wiring diagram for each circuit Included in foundation units free. Write for information and prices.

You should be able to get any of the above Aero Coils and parts from your dealer. If he should be out of stock order direct from the factory.

AERO PRODUCTS, Inc. 1772 Wilson Ave., Dept. 106, Chicago, Ill.



Are You Fit to Be an Aviator?

(Continued from page 23)

aviators have found protection in a powder puff sewed in each flap of the helmet.

Sound Nervous System Necessary

Defects of nerves constitute the commonest causes of accidents and removal from flying status. Army and Navy fliers are subjected to a psychoanalytic test. By a complete study of the personality and a review of the entire life, the tendencies, resistances and potentialities of the nervous system can be 'determined.

Therefore, when you go for your examination a conversation like this will be in order:

"What is the first, the very first memory you have?"

"I remember falling off the garden fence," answers the would-be aviator.

"Do you find yourself thinking of falling when you are on high places?" asks the examiner anxious to follow up and unearth a possible complex.

"No, never."

"Well, how about your early life in school? Did you enter into all games? Did you engage in fist fights with your playmates?"

So the questions go. The trends and reactions to stresses in the past life form the basis of a prophecy of the probable reactions to the stress of flying.


Much has been written about the abstinent, non-drinking, non-smoking life of Lindbergh. His cool-headedness was proved long before he hopped the Atlantic by no less than four parachute jumps from unmanageable planes. Such quick reaction time is essential in a flyer. There is often a situation where almost automatic reaction is necessary. Reaction includes coordination of complicated arm and leg movements.

Chilling Must Be Prevented

It is necessary to prevent body chilling. Clothing is a most essential consideration. It varies according to the flight undertaken. Altitude, weather conditions and the degree of protection afforded by the type of plane are all to be considered. The temperature drops five degrees Fahrenheit for 1,000 feet of altitude. At thirty to forty thousand feet a temperature of seventy below zero is encountered. The body must be kept surrounded with warm layers of air between several layers of loose-fitting wool or silk. The mesh and not thickness prevents heat loss. Freedom of movement is essential and ready removability must be insured by a metallic rip arrangement. A thin layer of cold cream on the face is a marked protection.

Adequate physical exercise is necessary for every one and indispensable for fliers. During the war physical trainers were attached to all aviation units and sports and games were part of the daily routine. A good athlete has much toward becoming a good aviator. Eye and limb coordination mental alertness, high efficiency in respiration and circulation and morale are all to be gained by enjoyable exercise. The tone of thoracic and abdominal muscles is increased and metabolic activity of the tissues stimulated by swimming, rowing, golf,

RADIO'S Greatest Triumph



Size: 26" high: 12" wide: 27" long (over all)

THE MELODY SHIP You can put these ship model loud speakers together in a few hours of pleasant pastime

hours of pleasant pastime. You need not know anything about ship building or loud speakers to assemble one of never seen a ship you can put the ship model our diagrams and instruction sheet which is so written that a school boy can understand it. All you need is a small hammer. The parts are numbered on the diagram to make the process even more simple. As long as you can understand taken from assembling chart that is included with every model) you cannot fail: "Take No. 57, place it in front end of No. 56 and tap lightly with hammer. Next take No. 58 and place it up against No. 57 and tap with hammer to bring it into place." The MELODY SHIP is made entirely of wood. A positive free edge cone speaker with a unit of the electro magnet type, powerful enough to porate a 72-inch cone, is attached to the main-mast. This insures splendid service and ample olume with no distortion. The loud speaker is made in the shape of a sail and does not alter or change the appearance of the ship in any way. The sails are artistically planted with the various designs and figures of the period represented by the models. The tone of this loud speaker is far superior to any cone of its size on the market today. This is is made possible by our patented_melody.

Write for our beautiful illustrate Fill in the coupon below and rite for our beautiful illustrated catalog. we will act upon it immediately.

Miniature Ship Models, Inc.

3818-20-22-24 Baring Street

Philadelphia, Pa.

Canadian Branch 1485 Bleury St. Montreal, Canada

MINIATURE	SHIP	MODELS,	INC.,
DEPT. Z 3818-20-22-2	4 Barin	g St., Phila.	Pa.
Please send the loud spea and ready to as shown abe \$12.50 plus po	assembl	le for the La will pay po	to fit, Pinta
PLEASE PRIM	NT NAM		DRESS
Name			
Street or R. F.	. D		
City			••
State			

Correct List of Broadcast Stations

KDKA	Westinghouse Electric & Mfg. CoE. Pittsburgh, Pa. 315
KDLR	Radio Electric CoDevils Lake, N. D. 206
KDYL	Intermountain Bdcstg CorpSalt Lake City, Utah 258
KELW	Farl I. White Burbank Calif 229
KEX	Earl L. WhiteBurbank, Calif. 229 Western Broadcasting CompanyPortland, Ore. 222
	Western Broadcasting Company
KFAB	Nebraska Buick Auto CoLincoln, Neb. 309
KFAD	Electrical Equipment CoPhoenix, Ariz. 273
KFAU	Independent School DistBoise, Idaho 285
KFBB	F. A. Buttrey & CoHavre, Mont. 275
KFBC	W. Z. AzbillSan Diego, Calif. 248
KFBK	Sacramento BeeSacramento, Calif. 535
KFBL	Leese Bros
KFBS	School District No. OneTrinidad, Colo. 238
	Bishan N. C. There is the A29
KFBU	Bishop N. S. ThomasLaramie, Wyo. 428
KFCB	Nielson Radio Supply Co
KFCR	Santa Barbara Broadcasting Co. Santa Barbara, Calif. 211
KFDM	Magnolia Petroleum Co
KFDX	First Baptist ChurchShreveport, La. 236
KFDY	South Dakota State CollegeBrookings, S. D. 394
KFDZ	Harry O. IversonMinneapolis, Minn. 216
KFEC	Meier & FrankPortland, Ore. 214
KFEL	Eugene P. O'Fallon, IncDenver, Colo. 248
	Scroggin & Course Inc. Deliver, Colo. 240
KFEQ	Scroggin & Co
KFEY	Bunker Hill & SullivanKellogg, Idaho 233
KFGQ	Boone Biblical College
KFH	Hotel Lassen
KFHA	Western State College of ColoGunnison, Colo. 254
KFHL	Penn. CollegeOskaloosa, Iowa 212
KFI	E. C. Anthony, IncLos Angeles, Calif. 468
KFIF	Benson Polytechnic InstitutePortland, Ore. 214
KFIO	North Central High School
KFIU	Alaska Electric Light & Power CoJuneau, Alaska 226
KFIZ	Commonwealth ReporterFond du Lac, Wis. 268
	Marshall Electric Control Marshall Anna 248
KFJB	Marshall Electric Co
KFJF	National Radio Mfg. CoOklahoma City, Okla. 272
KFJI	E. E. MarshAstoria, Ore. 250
KFJM	University of North DakotaGrand Forks, N. D. 331
KFJR	Ashley C. Dixon & SonPortland, Ore. 283
KFJY	Tunwall Radio Co
KFJZ	W. E. Branch
KFKA	Colo. State Teachers CollegeGreeley, Colo. 400
KFKB	J. R. BrinkleyMilford, Kan. 242
KFKU	The University of KansasLawrence, Kans. 254
KFKZ	State Teachers College
KFLR	University of New MexicoAlbuquerque, N. M. 416
KFLU	San Benito Radio Club
KFLV	
	Swedish Evangelist Church
KFLX	George Roy CloughGalveston, Texas 270
KFMR	Morningside CollegeSioux City, Iowa 441
KFMX	Carlton CollegeNorthfield, Minn. 337
KFNF	Henry Field Seed CoShenandoah, Iowa 270
KFOA	Rhodes Department StoreSeattle, Wash. 447
KFOB	KFOB, IncBurlingame, Calif. 225
KFON	Nicholas & Warriner, IncLong Beach, Calif. 242
KFOR	Tire & Electric Co
KFOX	Tech. High School
KFOY	Beacon Radio ServiceSt. Paul, Minn. 285
KFPL	C. C. BaxterDublin, Texas 275
	The New Euro C
KFPM	The New Furniture Co
KFPR	Los Angeles County Forestry DeptLos Angeles, Cal. 232
KFPW	St. Johns M. E. Church
KFPY	Symons Investment CoSpokane, Wash. 246
KFQA	The PrincipiaSt. Louis, Mo. 322
KFOB	Lone Star Bdcast CoFort Worth, Texas 261
-	
KFQD	Anchorage Radio Club Anchorage, Alaska 345
KFQU	W. E. RikerHoly City, Calif. 250
KFQW	C. F. KnierimSeattle, Wash. 217
KFQZ	Taft Products Co
KFRC	Don Lee, IncSan Francisco, Calif. 254
KFRU	Stephens College
KFSD	Airfan Radip CorpSan Diego, Calif. 441
KFSG	Echo Park Evan. AssnLos Angeles, Calif. 275
KFTL	C. C. BaxterDublin, Tex. 252
KFUL	Thomas Groggan & Bros
KFUM	W. D. Corley

1	
KFUO	Concordia SeminarySt. Louis, Mo. 545
KFUP	Fitzsimmons General HospitalDenver, Colo. 227
KFUR	Peery Bldg. Co., Inc
KFUS	Louis L. Sherman
KFUT	University of UtahSalt Lake City, Utah 500
KFVD	Chas. & W. J. McWhinnieVenice, Calif. 208
KFVE	Benson Broadcasting CorpSt. Louis, Mo. 234
KFVG	First M. E. ChurchIndependence, Kans 225
KFVI	KFVI Broadcasting Co
KFVS	Cape Girardeau Battery Sta_Cape Girardeau, Mo. 224
KFWB	Warner Bros. Pictures
KFWC	L. E. WallSan Bernardino, Calif. 222
KFWF	St. Louis Truth CenterSt. Louis, Mo. 214
KFWI	Radio Entertainments, IncSan Francisco, Calif. 268
KFWM	Oakland Educational SocietyOakland, Calif. 236
KFWO	Lawrence MottAvalon, Calif. 218
KFWV	KFWV StudiosPortland, Ore. 229
KFXB	Bertram C. HellerLos Angeles, Calif. 353
KFXF	Colorado Radio CorpDenver, Colo. 283
KFXJ	Mt. States Radio Dis., Inc(Portable) Colorado 216
KFXR	Classen Film Finishing CoOklahoma City, Okla. 224
KFXY	Harry M. CostiganFlagstaff, Ariz. 205
KFYF	Carl's Radio DenOxnard, Calif. 238
KFYR	Koskins-Meyer, IncBismarck, N. D. 240
KGA	Northwest Radio Service CoSpokane, Wash. 261
KGAR	Tucson Citizen
KGBS	A. C. DaileySeattle, Wash. 203
KGBU	Alaska Radio Co
KGBX	Foster Hall Tire CoSt. Joseph, Mo. 288
KGBY	Dunning & TaddikonShelby, Nebr. 203
KGBZ	George R. MillerYork, Nebr. 213
KGCA	C. W. Greenley Decorah, Iowa 248
KGCB	Wallace Radio InstituteOklahoma, Okla. 216
KGCG	Moore Motor Co
KGCH	Wayne HospitalWayne, Nebr. 294
KGCI	Liberty Radio SalesSan Antonio, Texas 220
KGCL	Louis WasmerSeattle, Wash. 231
KGGN	Concordia Bdcstg. Co
KGCR	Cutler's Broadcasting ServiceBrookings, S. D. 208
KGCU	Mandan Radio Assn
KGCX KGDA	First State BankVida, Mont. 225 Home Auto CoDell Rapids, S. D. 234
KGDA	Jaren Drug Co
KGDL	R. RathertCresco, Iowa 203
KGDJ	V. G. KopingStockton, Calif. 217
KGDP	Boy Scouts of America
KGDR	Radio EngineersSan Antonio, Tex. 203
KGDX	William Erwin AntonyShreveport, La. 213
KGDY	J. Albert LoeschOldham, S. D. 207
KGDW	Frank J. Rist
KGEF	Trinity Methodist ChurchLos Angeles, Calif. 263
KGEH	Eugene Broadcast StationEugene, Ore. 201
KGEK	Beehler Elect. Equipment Co
KGEN	E. R. Irey & F. M. BowlesEl Centro, Calif. 225
KGEO	Raymond D. ChamberlainGrand Island, Nebr. 205
KGEQ	Fred W. HerrmannMinneapolis, Minn. 203
KGER	C. Merwin DobynsLong Beach, Calif. 216
KGEU	L. W. ClementLower Lake, Calif. 227
KGEW	City of Fort MorganFort Morgan, Colo. 219
KGEY	I. W. DietzDenver, Colo. 201
KGEZ	Flathead Broadcasting Ass'nKalispell, Mont. 205
KGFB	A. G. DunkelIowa City, Iowa 224
KGFF	Earl E. Hampshire Alva, Okla. 205
KGFG	Full Gospel ChurchOklahoma City, Okla. 216
KGFH	Frederick RobinsonLa Crescenta, Calif. 224
KGFI	M. L. Eaves Fort Stockton, Texas 220
KGFJ	Ben S. McGlashanLos Angeles, Calif. 208
KGFK	Kittson County Enterprise Hallock, Minn. 224
KGFL KGFM	Trinidad Broadcasting Co
KGFM	Haraldson & ThingstadAneta, North Dakota 200
KGFP	Mitchell Broadcast CoMitchell, South Dakota 212
KGO	General Electric Co
KGRC	Gene Roth & Co
KGRC	Gish Radio Service
KGRS	Glad Tidings Tabernacle, IncSan Francisco, Cal. 207
ROLL	Giad Fidings Fabernacie, Inc



NEW YEAR - NEW IDEA I PATENT YOUR IDEAS FREE-Inventors Recording Blank Confidential Advice. Send Sketch 4. POLACHEK Constit Engineer 1234 Broadway; NEW YORK tennis, handball and other favorite recreations. A body kept hard by outdoor life, covered with loose clothing and given sufficient rest has the greatest known preventives against a tendency to circulatory asthenia. Before making a flight dietary indiscretions must be avoided and liquids limited to reduce kidney stimulation from cold.

Poisoning by dope presents a health hazard. Amyl and butyl acetate, gasoline, denatured alcohol and cellulose make up the standard dope used on the surface of fabrics, covering the wings and bodies of airplanes. These are dangerous chemicals. Their concentrated fumes produce headaches and nausea. Death may occur suddenly with symptoms of vertigo. Soluble dope reaching the bowels is best eliminated by a persistent milk diet.

Another recent addition to aviation hazards has resulted from the employment of ethyl fluid which has as its base tetraethyl lead. Danger of lead poisoning requires the usual precautions taken in the lead trades.

Aeronautics in its progress is incorporating the modern equipment of technology and psychology, as well as preventive medical principles. The flight surgeon should keep him men physically and mentally fit to fly. He should know his men intimately and be quick to recognize any condition which the flyer himself may not think important.

Length of Flying Life

Every aviator should be examined every six months and after every illness. This will greatly prolong his usefulness. The English found during the early part of the war that stress of work at the front meant a limited amount of work in the air; that the limit of every flyer was approximately 150 to 300 hours. At the end of the war these figures were greatly improved and now they are better still. Lindbergh has spent around 2,000 hours in the air.

The International Medical Requirements for Air Navigation have been adopted by practically all countries except the United States. The requirements of our Army and Navy are along the same lines. The medical requirements are stricter for pilots engaged in public transport. They are all required to be examined every six months.

The civil flight surgeon is the man of tomorrow. Aviation medicine is a specialty and only those with special training are qualified to make special examinations. With civilian transport companies carrying both passengers and freight; with the air full of commuters, the civilian physician will need to know aviation medicine. There are opportunities now for him.

There is no doubt that we shall all want to fly. Ernest L. Smith, Emory B. Bronte and Lieuts. Lester J. Maitland and Albert F. Hegenberger tested the radio beacon as a guide to a diminutive goal in the sea to prove that we can fly anywhere. The trans-Atlantic fliers tested engine-endurance to prove it. Lieut. Al Williams is trying to show how fast we can do it, and Lieut. James Doolittle, by his amazing outside loop, has shown how sportively we can fly.

The world is moving on at a great rate toward our getting up over the traffic-



-NEW!-

fy the ever increasing demand for improved quality of reception. A split secondary 550 volts either side of center, makes possible full wave rectification, using two 216-B or two 281 tubes. Current capacity, 130 milli-amperes. The low voltage secondary, 7½ volts, will supply two UX-210 power tubes, enabling the use of push-pull amplification in the last audio stage.

The Double Choke Unit 2099 is designed for this power unit. Contains two individual chokes of 30 henries, 130 milli-amperes capacity each.

T-2098 Transformer, \$20⁰⁰ 4½"x5¼"x5¾" List Price \$20⁰⁰ T-2099, Choke Unit, \$14⁰⁰ 3¼"x4¾"x5¾" List Price \$14



The new R. C. A. and Cunningham A. C. filament tubes will be very popular with the home constructor this season. The Thordarson Transformer T-2445 is designed especially for these tubes. Three separate filament windings are provided.

Sec. No. 1, 11/2 volts, will supply six UX-226 amplifier tubes.

Sec. No. 2, 2½ volts, will supply two UX-227 detector tubes.

Sec. No. 3, 5 volts, will supply two 5-volt power tubes.

In addition to the above, this transformer is equipped with a receptacle for the B-supply input plug. Supplied with six-foot cord and separable plug for attachment to the light circuit. Transformer in compound filled, crackle-finished case. Dimensions: 23/4"x53/4"x43/4".

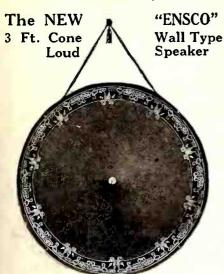
A. C. Tube Supply, \$1000 T-2445. List Price

THORDARSON ELECTRIC MFG. CO. World's Oldest and Largest Transformer Makers Transformer Specialiste Since 1895 500 W. Huron St. Chicago, Ill.

KGU	Marion A. Mulrony	K
KGW	Oregonian Publishing CoPortland, Ore. 491	K
	Ci Mantin Callere	
KGY	St. Martins CollegeLacey, Wash. 244	K
KHJ	Times-Mirror CoLos Angeles, Calif. 405	
KHQ	Louis WasmerSpokane, Wash. 370	K
KICK	Atlantic Automobile CoAnita, Iowa 461	K
KJBS	J. Brunton & Sons Co	KZ
KJR	Northwest Radio Service CoSeattle, Wash. 348	W
KKP	City of Seattle, Harbor DeptSeattle, Wash. 265	w
	Reorganized Ch. of Jesus Christ, Independence, Mo. 238	
KLDS		W
KLIT	Lewis Irvine ThompsonPortland, Ore. 207	W
KLS	Warner BrothersOakland, Calif. 246	W
KLX	Tribune Publishing CoOakland, Calif. 508	W
KLZ	Reynolds Radio Co Denver, Colo. 268	W/
KMA	May Seed & NurseryShenandoah, Iowa 270	W
KMED	W. J. Virgin	W
KMIC	J. R. FouchInglewood, Calif. 224	W
KMJ	Fresno BeeFresno, Calif. 366	W
KMMJ	M. M. Johnson CoClay Center, Nebr. 379	W
	Laur Elastria Co	
KMO	Love Electric Co	W
KMOX	Voice of St. LouisSt. Louis, Mo. 300	W
KMTR	Radio CorpHollywood, Calif. 526	W
KNRC	C. B. JuneauSanta Monica, Calif. 375	W
KNX	Los Angeles ExpressLos Angeles, Calif. 337	W
KOA	General Electric Co	W
KOAC	Oregon Agriculture College Corvallis, Oreg. 326	W
KOB	N. Mex. College of Agric State College, N. Mex. 394	W
KOCH	Oamaha Central High School	W
KOCW	Oklahoma College for Women	w
KOIL	Mona Motor Oil CoCouncil Bluffs, Iowa 278	W
KOIN		W
	KOIN, Inc	
KOMO	Fisher's Blend Station, IncSeattle, Wash. 307	. W.
KOWW		W
KPCB	Pacific Coast Biscuit CoSeattle, Wash. 231	W
KPJM	Wilburn Radio ServicePrescott, Ariz. 214	W]
KPNP	Central Radio Co	W
КРО	Hale Bros., IncSan Francisco, Calif. 422	W
KPPC	Pasadena Presbyterian ChurchPasadena, Calif. 229	W
KPRC	Houston Printing Co	W
KPSN	Star-NewsPasadena, Calif. 316	w
	First Baptist Church See Loss Call 207	W
KQW	First Baptist ChurchSan Jose, Calif. 297	
KQV	Doubleday-Hill Electric CoPittsburgh, Pa. 270	W
KRAC	Caddo Radio ClubShreveport, La. 220	W
KRE	Berkeley Daily GazetteBerkeley, Calif. 256	W
KRLD	Dallas Rado Laboratories	W
KRLO	Freeman Lang & A. B. ScottLos Angeles, Calif. 216	W
KROX	N. D. BrownSeattle, Wash. 211	W
KRSC	Radio Sales CorpSeattle, Wash. 211	W
KSAC	Kansas State Agricultural College. Manhattan, Kans. 333	W
KSBA	W. G. PattersonShreveport, La. 268	W
KSD	Pulitzer Publishing Co	w
KSCJ		w
	The JournalSioux City, Iowa 244	
KSEI	Broadcasting AssociationPocatello, Idaho 333	W
KSL	Radio Service CorpSalt Lake City, Utah 303	W
KSMR	Santa Maria Valley Railroad	W
KSO	Berry Seed CoClarinda, Iowa 227	W
KSOO	Sioux Falls Bdcst. Ass'nSioux Falls, S. D. 210	W
KTAB	Associated BroadcastersOakland, Calif. 280	W]
KTAP	Robert B. BridgeSan Antonio, Texas 229	W
KTBI	Bible Institute Los Angeles, Calif. 283	W
KTBR	M. E. BrownPortland, Ore. 283	W
KTCL	Amer. Radio Tel. Co	W
KTHS	New Arlington HotelHot Springs, Ark. 384	w
KTNT	N. Baker	w
KTUE	Uhalt Electric Houston Torres 212	
KTW	Uhalt Electric Houston, Texas 213	W
	First Presbyterian Church	
KUJ	Puget Sound Broadcasting Co	W
KUOA	University of Arkansas	W
KUOM	University of MontanaMissoula, Mont. 375	W
KUSD	University of South DakotaVermillion, S. D. 484	W
KUT	University of Texas	W
KVI	Puget Sound Broadcasting Co	W
KVOO	Southwestern Sales CorpBristow, Okla. 349	W
KVOS	L. KesslerSeattle, Wash. 210	W
KWBS	Schaeffer Mfg. CoPortland, Ore. 201	W
KWCR	H. F. ParrCedar Rapids, Iowa 384	W
KWG	Portable Wireless Telegraph CoStockton, Calif. 345	w
KWKC	Wilson Duncan StudiosKansas City, Mo. 222	w
KWLC	Luther College	
KWSC	State College of Washington	W
121120	State Conege of Washington	t w

WTC	J. W. HancockSanta Ana, Calif. 35.	3
WUC	Western Union CollegeLe Mars, Iowa 244	4
WWG XL	Chamber of CommerceBrownsville, Texas 278 KXL BroadcastersPortland, Ore. 220	5
YA	Pacific Broadcasting Corp	,)
YW	Westinghouse Electric & Mfg. CoChicago, Ill. 520	6
ZM	Preston D. Allen, Oakland, Calif, 240	6
VAAD	Ohio Mechanical InstituteCincinnati, Ohio 268	8
VAAF	Chicago Daily Drovers Journal	9
VAAM	Isaiah R. NelsonNewark, N. J. 349)
VAAT	F. V. BremerJersey City, N. J. 240	5
VAAW	Omaha Grain Exchange	
VABC VABF	Atlantic Broadcasting Corp)
VABI	1st Universalist Church) 0
VABO	Hickson, Electric Co., Inc	>
VABO	Keystone Broadcasting CoPhiladelphia, Pa. 261	i
VABŴ	College of WoosterWooster, Ohio 248	8
VABY	John Magaldi, JrPhiladelphia, Pa. 248	8
VABZ	Colis Place Baptist ChurchNew Orleans, La. 248	8
VADC	Allen Theater	7
VAFD	Albert P. Parfet	2
VAGM VAGS	R. L. MillerRoyal Oak, Mich. 22 Willow Garage, IncSommerville, Mass. 21	5
VALT	A H. Waite & Co Taunton Mass. 21	1
VAIU	A. H. Waite & Co	3
VALK	Albert A. WalkerBathayres, Pa. 204	1
VAMD	Raddison Radio CorpMinneapolis, Minn. 22	5
VAPI	Alabama Polytechnic InstituteAuburn, Ala. 32	6
VARS	Amateur Radio Specialty CoBrooklyn, N. Y. 22	7
VASH	Baxter Laundry Co	6
VATT	Edison Elec. Illum	1
VBAA VBAK	Purdee UniversityW. Lafayette, Ind. 27 Pennsylvania State PoliceHarrisburg, Pa. 30	5
VBAL	Consolidated Gas & Power Co	5
VBAO	James Milliken University	8
VBAP	Ft. Worth Star TelegramFt. Worth, Texas 50	0
VBAW	Waldrum Drug CoNashville, Tenn. 24	8
VBAX	John H. Stenger, JrWilkes-Barre, Pa. 25	0
VBBC	Brooklyn Bdcstg. CorpBrooklyn, N. Y. 22	7
VBBL	Grace Covenant Presbyterian Church. Richmond, Va. 24	8
VBBM	Atlass InvestmentChicago, Ill. 38 Beteelen: High SchoolReteelen: Mich 24	9
VBBP VBBR	Petoskey High School Petoskey, Mich. 24 People's Pulpit Assoc Rossville, N. Y. 25	0
VBBW	Ruffner Junior High School	6
VBBY	Washington, Light Inf	õ
VBBZ	C. L. Carrell Chicago, Ill. 20	4
VBCN	Great Lakes Broadcasting CoChicago, Ill. 28	8
VBES	Bliss Electrical SchoolTakoma Park, Md. 29	7
VBET	Boston Transcript Co	5
VBKN	Arthur FaskeBrooklyn, N. Y. 26	8
VBMH	Braun's Music House Detroit, Mich. 21	
VBMS VBNY	G. J. SchowererNorth Bergen, N. J. 26 Baruschrome Corp. New York, N. Y. 23	
VBN	Baruschrome Corp	
VBRC	Birmingham Broadcasting CoBirmingham, Ala. 24	
VBRE	Baltimore Radio ExchangeWilkes-Barre, Pa. 25	
VBRL	Booth Radio Laboratories	2
VBRS	Universal Radio Mfg. CoBrooklyn, N. Y. 21	1
VBSO	Babson's Statistical OrgWellesley Hills, Mass. 38	
VBT	Charlotte Chamber of Commerce Charlotte, N. C. 25	
VBZ VBZA	Westinghouse Elect. & Mfg. CoSpringfield, Mass. 33 Westinghouse Elect. & Mfg. Co	
VELA	Westinghouse Elect. & Mfg. CoBoston, Mass. 33 Connecticut Agricultural CollegeMansfield, Conn. 27	
VCAC	St. Lawrence University	
VCAE	Pittsburgh Press	
VCAH	C. A. EntrekinColumbus, Ohio 53	
VCAJ	Nebraska Wesleyan UniversityUniversity Pl., Nebr. 37	9
VCAL	St. Olaf College Northfield, Minn. 23	6
VCAM	City of Camden, N. J. 22	4
VCAO	Monumental Radio Inc	
VCAU	School of Mines. Rapid City, S. D. 24	
VCAU VCAX	Universal Broadcasting Co. Philadelphia, Pa. 27 University of Vermont Burlington, Vt. 25	
VCAZ	Carthage CollegeCarthage, Ill. 34	1
VCBA	Queen City Radio StationAllentown, Pa. 22	2
VCBD	Wilbur Glenn VolivaZion, Ill. 34	5
VCBE	Uhalt Radio Co New Orleans, La. 22	7
VCBM	Hotel ChateauBaltimore, Md. 38	4
NCBR	C. H. Messter Providence, R. I. 20	1

RADIO AGE for October, 1927



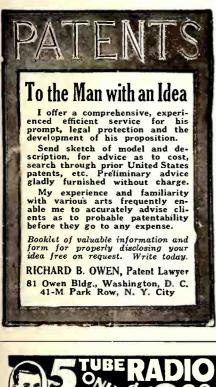
Standard "ENSCO" Kit \$10.00 With Hardwood Wall Frame, \$11.00

It contains "Ensco" Direct-drive unit, designed and Patented by Clyde J. Fitch. Beautifully decorated Alhamhra FON-O-TEX Cone Material; Metal Apezes; Extension Pin and 12page illustrated Book of Instructions for easy assembly of any of six styles of Cone or Roll Shape, Wall, Pedestal or Console Speaker, sizes 24, 30 or 36 inches. You can huild it in less than an hour. Static materially reduced—winter results all summer.

Endorsed by the leading engineers, magazines and newspapers Endorsed by the leading engineers, magazines and newspapers as the outstanding development in radio speakers. Guaranteed to be the equal of any manufactured speaker. Regardless of price. The "Ensco" produces the truest tones you ever heard.

heard. "The World's Finest Loud Speaker" Now within the means of everyone. At your dealer's or direct from any of the offices listed below. Bend check, money order or C, O. D. Shipping: charges paid. In Canada prices are \$11.50 and \$12.50. Absolute (money hack) guarantee.

ENGINEERS' SERVICE COMPANY 25 Church St., New York 28 E. Jackson Blvd., Chicago 331 Bay S., Toronto, Ontario





choked streets, where there is more room. Our children are going to consider travel by air as safe, perhaps safer, than travel on foot. Moreover health, airships and flying sanatoriums are going to be afloat.

The Telephone's Progeny

The telephone, most widely used of communication devices, has become the father of an illustrious family of communication instruments. These include the Vitaphone which furnishes a voice to the motion picture screen; an audiometer to test hearing; an audiphone to aid the hard of hearing; an electrical stethoscope which amplifies the faintest heart sounds; a public address system which carries a speaker's voice to crowds of thousands and tens of thousands; and the microphone—the heart of the radio.

Electric Darts

A tree trunk actually blown to bits by lighting, as though by a dynamite bomb placed inside it, is described by Dr. N. Ernest Dorsey, of Washington, D. C., in a recent issue of the Monthly Weather Review, official publication of the United States Weather Bureau. The tree was struck by a lightning bolt in Jacksonville, Illinois, on the afternoon of April 13, 1927. Photographs made immediately were sub-mitted to Dr. Dorsey by Mr. Frank P. Norbury, a cooperative observer of the Weather Bureau at Jacksonville. The lightning did not strip off the bark or knock off a limb or two; it literally blew the tree to bits. The incident supplies, Dr. Dorsey believes, support for his theory that lightning does not consist of ordinary electric sparks but of "darts" of concentrated electricity, shot down from the clouds like bullets from a gun. Ordinary electric sparks would merely follow the outside of the tree into the ground. The imagined dart of lightning, on the other hand, might penetrate the trunk, just as a bullet would do. Inside the wet wood this electric bullet would cause a powerful steam explosion, disrupting the trunk exactly as did happen in this instance.

Airplanes of the Future

That the airplane of the future will be large enough to carry a hundred passengers; able to land almost vertically, so that any field will serve for emergency landings; capable of taking off or landing on the roofs of city buildings; fireproof, and equipped for flying at a speed of three hundred miles an hour and at a height of 30,000 feet above the ground, are predictions made by Professor Alexander Klemin, head of the Daniel Guggenheim School of Aeronautics, in a statement issued by New York University.

Air planes as large as ocean liners, Professor Klemin considers improbable, as the theory of the support of aircraft in the air calls for a limit of size at about the point of a fifty-ton machine with the hundred-passenger capacity. The higher speed at high altitudes will be attained by the super-charger, a device already in use to compress the air before supplying it to the engine.



WCBS	U. I. Jowing	Springfold III	210
WCCO	H. L. Lewing. Washburn-Crosby Co.	Anoka Minn	405
WCFL	Chicago Fed. of Labor	Chicago III	403
WCGU	C. G. Under	Lakewood, N. L.	211
WCLO	C. E. Whitmore	Camp Lake, Wis.	227
WCLS	WCLS, Inc		
WCMA	Culver Military Academy	Culver, Ind.	258
WCOA	City of Pensacola	Pensacola, Fla.	250
WCOC	Crystal Oil Co	Columbus, Miss.	231
WCOT	Jacob Conn	Olneyville, R. I.	225
WCRW	Clinton R. White	Chicago, Ill.	224
WCSH	Congress Square Hotel Co	Portland, Maine	361
WCSO	Wittenberg College	Springfield, Ohio	256
WCWK	Chester W. Keen	Fort Wayne, Ind.	229
WCWS	Bridgeport Bdcst. Sta	Bridgeport, Conn.	214
WCX	Detroit Free Press	Pontiac, Mich.	441
WDAD	Dad's Auto Accessories, Inc	Nashville, Tenn.	225
WDAE	Tampa Daily T mes	Tampa, Fla	268
WDAF	Kansas City Stair	Kansas City, Mo.	370
WDAG	J. Laurence Martin	Amarillo, Texas	263
WDAH	Trinity Methodist Church	El Paso, Texas	234
WDAY	Radio Equipment Corp Richardson Wayland Elec. Corp	Fargo, N. D.	301
WDBJ WDBO	Orlando Broadcasting Co		
WDBU WDBZ	Boy Scouts of America	Kingston N V	200
WDEL	Wilmington Elec. Specialty Co	Wilmington Del	265
WDEL	Dr. George W. Young	Minneapolis Minn	262
WDGT	Chattanooga Radio Co., Inc	Chattanooga Tenn	246
WDRC	Doolittle Radio Corp	New Haven Conn	275
WDWF	Dutee Wilcox Flint, Inc	Cranston R. I.	375
WDWM	Radio Industries Broadcast Co	Newark, N. I.	361
WDZ	I. L. Bush		278
WEAF	National Broadcasting Co	New York, N. Y.	491
WEAM	Bor. of N. Plainfield No.	orth Plainfield, N. J.	240
WEAN	The Shepard Co	Providence, R. I.	319
WEAO	Ohio State University	Columbus, Ohio	283
WEAR	Willard Storage Battery Co	Cleveland, Ohio	400
WEBC	Head-of-the-Lakes Radio Station	Superior, Wis.	242
WEBE	Roy W. Waller	Cambridge, Ohio	248
WEBH	Edgewater Beach Hotel		366
WEBJ	Third Avenue Railway Co		
WEBQ	Tate Radio Corp	Harrisburg, Ill.	225
WEBR	H. H. Howell.	Buffalo, N. Y.	242
WEBW	Beloit College	Beloit, Wis.	259
WEDC	E. Denemark Station	Chicago, Ill.	242
WEEI	The Edison Elec. Illuminating Co	Boston, Mass.	448
WEHS	A. T. Becker	Evanston, Ill.	216
WEMC	Emanuel Missionary CollegeBe		
WENR	Great Lakes Broadcasting Co		
WEPS	Matheson Radio Co., Inc	Gloucester, Mass.	297
WEW	St. Louis University	Dollar Tavas	333
WFAA WFAM	Dallas News & Dallas Journal	St Cloud Min-	252
WFAM	Times Publishing Co First Baptist Church	Knowville Tonn	232
WFBE	Garfield Place Hotel Co.	Cincinnati Ohio	234
WFBG	The Wm. F. Gable Co	Altoona Pa	280
WFBJ	St. John's University	Collegeville, Minn	273
WFBL	The Onondaga Co	Svracuse, N. V	259
WFBM	Indianapolis Power & Light Co	Indianapolis. Ind	225
WFBR	Fifth Infantry National Guard	Baltimore. Md.	
WFBZ	Knox College	Galesburg, Ill.	248
WFCI	Frank Crook, Inc	Pawtucket, R. I.	225
WFDF	F. D. Fallain	Flint, Mich. 3	349
WFHH	Chamber of Commerce.	Clearwater, Fla.	366
WFI	Strawbridge and Clothier	Philadelphia, Pa.	405
WFIW	The Acme Mills, Inc	Hopkinsville, Ky.	280
WFKB	Vesta Battery Corp	Chicago, Ill.	224
WFLA	Boca Raton Radio Corp	Boca Raton, Fla.	213
WFRL	Flatbush Radio Labs	Brooklyn, N. Y.	219
WGAL	Lancaster Elec. Supply & Const.		
WGBB	H. H. Carman	Freeport, N. Y.	246
WGBC	First Baptist Church	Memphis, Tenn.	278
WGBF	Fink Furniture Co		
WGBI	Scranton Broadcasters, Inc.	Astorio I I N N	231
WGBS	Gimbel Brothers	Astoria, L. I., N. Y.	549
WGCP	Lanter Piano Co.	Chicago III	280
WGES WGHP	Oak Leaves Broadcasting Corp		
VV L TIP			
	G. H. Phelps	Seconorio N. V.	204
WGL WGM	International Broadcasting Corp. Verne and Elton Spencer	Secaucus, N. Y. 1	294

The Tribune......Chicago, Ill. 306 Federal T. and T. Co.....Buffalo ,N. Y. 303 WGN WGR

 WGST
 Georgia School of Technology______Atlanta, Ga. 270

 WGWB
 Radiocast Corporation______Milwaukee, Wis. 219

 WGY
 General Elec. Co______Schenectady, N. Y. 379

 WHA WHAD Stromberg-Carlson Tel. Mfg. Co.....Rochester, N. Y. 278 WHAM W. H. Taylor Finance Corp......New York, N. Y. 236 F. D. Cooks Sons......Atlantic City, N. J. 273 WHAP WHAR WHAS Courier-Journal & Louisville Times...Louisville, Ky. 461 WHAZ WHB WHBA C. C. Shaffer......Oil City, Pa. 261 WHBC WHBD WHBF Beardsley Specialty Company......Rock Island, Ill. 222 James H. Slusser......Chicago, Ill. 204 WHRI. WHBM WHBN First Ave. Methodist Church......St. Petersburg, Fla. 297 WHBP Johnstown Automobile Co.....Johnstown, Pa. 229 WHBQ WHBÙ Bings Clothing-Riviera Theater.....Anderson, Ind. 219 WHBW WHBY WHDI WHEC WHFC Triangle Broadcasters_____Chicago, Ill. 216 The Radio Air Service Corp......Cleveland, Ohio 265 Loew's State Broadcasting Station...New York, N. Y. 395 WHK WHN WHO Banker's Life Co.......Des Moines, Ia. 535 Radiophone Broadcasting Corp..........Deerfield, Ill. 416 Howard R. Miller.......Philadelphia, Pa. 220 WHT WIAD WIAS Home Electric Co.....Burlington, Iowa 476 WIBA WIBG St. Paul's Protestant E. Church.....Elkins Park, Pa. 441 WIBI C. L. Carrell Chicago, Ill. 201 WIBJ WIBM C. L. Carrell Chicago, Ill. 201 WIBO Broadcasters, Inc......Chicago, Ill. 416 **WIBO** WIBS WIBU WIBW WIBX, Inc......Utica, N. Y. 238 A. D. Trum...........Montgomery, Ala. 231 WIBX WIBZ Bridgeport Bdcst. Station_____Bridgeport, Conn. 214 WICC WIL Benson Radio Co._____St. Louis, Mo. 258 WIOD WIP WJAD WJAG WJAK D. M. Perham.....Cedar Rapids, Iowa 384 WJAM The Outlet Co.....Providence, R. I. 484 WJAR WJAS Pittsburgh Radio Supply House......Pittsburgh, Pa. 270 City of Jacksonville.................Jacksonville, Fla. 337 Cleveland Broadcasting Corp.......Cleveland, O. 227 American Bdcast, Corp........Mt. Prospect, Ill. 263 WJAX WJAY WJAZ D. H. Lentz, Jr.....Joliet, Ill. 322 Financial Journal......St. Petersburg, Fla. 345 Hummer Furniture Co.....LaSalle, Ill. 227 **WJBA WJBB** WJBC WJBI E. F. Goodwin_____Ypsilanti, Mich. 220 WJBK WJBL **WJBO WJBR** Gensch and Stearns.....Omro, Wis. 227 John S. Boyd......Chicago, Ill. 389 Bucknell University.....Lewisburg, Pa. 214 WJBT **WJBU WJBW** WJBY WJBZ Supreme Lodge, L. O. of Moose.......Mooseheart, Ill. 266 WJJD WJPW J. P. Wilson_____Ashtabula, Ohio 208 WJR Station WJR, Inc.....Pontiac, Mich. 441 Radio Corp. of America......Bound Brook, N. J. 454 Radio Corp. of Porto Rico......San Juan, P. R. 341 Michigan State College......East Lansing, Mich. 285 WJZ WKAO WKAR Laconia Radio Club......Laconia, N. H. 224 WKAV WKBB Sanders Bros.....Joliet, Ill. 216

Announcement

IN making a report on tests of a new seven-tube super-heterodyne which has been developed in the Radio Age laboratories our technical department brought in such good news about the circuit that we decided to pass it on to our readers. Full instructions on how to build the set, with illustrations, including blueprints, will be published exclusively in the November issue of this magazine.

THE Quadrode (Four Element) Superheterodyne does not merely present something new and different in the arrangement of parts. It is not merely a modification of the reflex. It is not a reflex. It introduces an element into superheterodyne construction that has never before been used. This new method makes it possible to obtain power, selectivity and tonal quality equal to those of the best eight-tube sets. The fans will readily recognize the economy in time and effort and money in this elimination of one tube.

THE editors believe that this circuit will arouse the interest and eventually the enthusiasm of fans everywhere. Simplicity, compactness, excellent performance—those are characteristics sufficient to make the Quadrode popular, but it has *that new feature* which makes it an outstanding phase of this season's radio development.

DO not miss this illustrated article in the November Radio Age. If you are unable to obtain it at the newsstands send 30 cents in stamps and we will mail a copy direct The November issue will be on the stands Nov. 1.

44	RADIO AGE JOJ OCIODEI, 1927	
WKBC	H. L. AnsleyBirmingham, Ala. 219	1
WKBE	K. & D. Electric Co	
WKBF	N. D. WatsonIndianapolis, Ind. 252	
WKBG	C. L. CarrellChicago, Ill. 201	
WKBH WKBI	Callaway Music CoLaCrosse, Wis. 220 F. L. SchoenwolfChicago, Ill. 322	
WKBL	Monrona Radio Mfg. Co	
WKBN	Radio Electric Service Co	
WKBO	Camith CorporationJersey City, N. J. 219	
WKBP	Enquirer and NewsBattle Creek, Mich. 213	
WKBQ	Starlight Amusement Park	
WKBS	P. M. Nelson	
WKBT WKBV	First Baptist Church	
WKBW		
WKBZ	K. L. AshbackerLudington, Mich. 200	
WKDR	Edward A. Dato	
WKJC	Kirk Johnson & Co Lancaster, Pa. 252	
WKRC	Kodel Radio CorpCincinnati, Ohio 333	
WKY	WKY Radio CoOklahoma City, Okla. 288	
WLAC WLAP	Life & Casualty Ins. Co	
WLAF	University of Minnesota Minneapolis, Minn. 246	
WLBC	D. A. BurtonMuncie, Ind. 210	
WLBF	E. L. Dillard	1
WLBG	R. A. GamblePetersburg, Va. 214	
WLBH	Joseph J. Lombardi Farmingdale, N. Y. 232	
WLBI WLBL	Legion Broadcasters, Inc	
WLBL	Wisconsin Dept. of MarketsStevens Point, Wis. 31 Browning Drake CorpBoston, Mass. 231	
WLBN	William Evert Hiler	
WLBO	Frederick A. Tribbe, JrGalesburg, Ill. 217	
WLBP	R. A. Fox	
WLBQ	E. Dale TroutAtwood, Ill. 203	
WLBR	Alford Radio CompanyBelvidere, Ill. 322	
WLBT WLBV	Harold Wendell Crown Point, Ind. 322 John F. Weimer & D. A. Snick Mansfield, Ohio 207	
WLBW	Petroleum Telephone Co	1
WLBX	John N. BrahyLong Island City; N. Y. 204	l
WLBY	Aimone Elec Iron Mountain, Mich. 210	I
WLBZ	Thompson L. GuernseyDover-Foxcroft, Maine 208	Ì
WLCI	Lutheran Association	1
WLIB WLIT	Liberty Weekly, IncElgin, Ill. 306 Lit BrosPhiladelphia, Pa. 405	
WLS	Sears Roebuck & Co	l
WLTS	Lane Technical High School	
WLW	Croslev Radio Corp. Harrison, Ohio 428	1
WLWL	Paulist Fathers	l
WMAC	C. B. Meredith	
WMAF WMAK	Round Hills Radio Corp Dartmouth, Mass. 428	
WMAL	Norton LaboratoriesLockport, N. Y. 545 M. A. LeeseWashington, D. C. 303	l
WMAN	First Baptist Church	l
WMAQ	Chicago Daily News	
WMAY	Kingshighway Presbyterian ChurchSt. Louis, Mo. 248	
WMAZ	Macon Junior Chamber of CommerceMacon, Ga. 270	1
WMBA WMBB	LeRoy Joseph Beebe	
WMBC	Michigan Broadcasting Co., IncDetroit, Mich. 244	
WMBD	Peoria Heights Radio Lab	1
WMBE	Dr. C. S. StevensSt. Paul, Minn. 208	
WMBF	Fleetwood Hotel CorpMiami Beach, Fla. 384	
WMBG	Havens & MartinRichmond, Va. 207	ľ
WMBH	Edwin Dudley AberChicago, Ill. 204 Moody Bible InstituteChicago, Ill. 263	
WMBI WMBJ	Wm. Roy McShaffrey	
WMBL	Bonford Radio Studios	
	Seventh Day Adventist ChurchMemphis, Tenn. 210	
WMBO	Radio Service Laboratories Auburn, N. Y. 220	
WMBQ	Paul J. GollhoferBrooklyn, N. Y. 204	
	Premier Electric Co	Î
WMBS WMBU	Mack's Battery CoHarrisburg, Pa. 234 Paul J. MillerPittsburgh, Pa. 217	
	rau j. minet	
WMBU	Youngstown Bdcstg, Co., Inc. Youngstown U. 214	
WMBW WMBY	Youngstown Bdcstg. Co., Inc	
WMBW WMBY WMC	Robert A. IsaacsBloomington, Ill. 200 Commercial Pub. CoMemphis, Tenn. 517	
WMBW WMBY WMC WMCA	Robert A. IsaacsBloomington, Ill. 200 Commercial Pub. CoMemphis, Tenn. 517 Greely Sq. Hotel CoHoboken, N. J. 370	
WMBW WMBY WMC WMCA WMPC	Robert A. Isaacs Bloomington, Ill. 200 Commercial Pub. Co. Memphis, Tenn. 517 Greely Sq. Hotel Co. Hoboken, N. J. 370 First Methodist Church Lapeer, Mich. 234	
WMBW WMBY WMC WMCA	Robert A. IsaacsBloomington, Ill. 200 Commercial Pub. CoMemphis, Tenn. 517 Greely Sq. Hotel CoHoboken, N. J. 370	

WNAC	Shepard StoresBoston, Mass.	353
WNAD	University of Oklahoma. Norman, Okla.	240
WNAL WNAT	Omaha Central High SchoolOmaha, Nebr. Lenning Brothers CoPhiladelphia, Pa.	258
WNAX	Dakota Radio Apparatus Co	303
WNBA	M. T. Rafferty	208
WNBF	Howitt-Wood Radio Co Endicott, N. Y.	207
WNBH	New Bedford Hotel	
WNBJ	Lonsdale Baptist Church Knoxville, Tenn.	207
WNBL WNBO	Gray, Trimble & Smith Electric CoBloomington, Ill. John Brownlee Spriggs	200
WNBR	Popular Radio Shop	229
WNBO	Gordon P. BrownRochester, N. Y.	203
WNJ	Herman Lubinsky	280
WNOX	Peoples Tel. & Tel. Co	265
WNRC	W. B. Nelson. Greensboro, N. C.	224
WNYC WOAI	Dept. of Plans & StructuresNew York, N. Y. Southern Equipment CoSan Antonio, Texas	303
WOAN	J. D. VaughnLawrenceburg, Tenn.	286
WOAX	Franklin J. Wolff	240
WOC	Palmer School of ChiropracticDavenport, Iowa	353
WOCL	A. D. NewtonJamestown, N. Y.	224 ·
WODA	O'Dea Temple of Music	
WOI WOK	Iowa State CollegeAmes, Iowa Chicago Beach HotelHomewood, Ill.	205
WOK	Harold E. Smith	216
WOKT	Titus-Ets CorporationRochester, N. Y.	210
WOMT	Mikado Theater	222
WOO	John Wanamaker	508
WOOD	Walter B. Stiles, Inc. Fernwood, Mich.	261
WOQ WOR	Unity School	337
WORD	People's Pulpit Assn	275
WOS	State Market Bureau	469
wow	Woodman of the WorldOmaha, Nebr.	508
wowo		229
WPAP	(See WQAO)	395
WPCC WPCH	North Shore Cong. Church	224
WPEP	Maurice Mayer	216
WPG	The Municipality of Atlantic City. Atlantic City, N. J.	273
WPRC	Wilson Printing & Radio Co	210
WPSC	Pennsylvania State College, Pa. State College, Pa.	300
WPSW WOAA	Philadelphia School of Wireless Tel., Philadelphia, Pa. Horace A. Beale, Jr., Parkersburg, Pa.	
WOAM	Electrical Equipment Co	322
WQAN	Scranton Times	261
WQAO	Calvary Baptist ChurchCliffside, N. J. Calument Rainbo Broadcasting CoChicago, Ill.	395
WQJ	Calument Rainbo Broadcasting CoChicago, Ill.	448
WRAF	The Radio Club (Inc.)	208
WRAH WRAK	S. N. ReadProvidence, R. I. Economy Light CoEscanaba, Mich.	200
WRAM	Lombard College	248
WRAV	Antioch College	341
WRAW	Avenue Radio & Electric Shop	238
WRAX	Beracah Church, Inc	283
WRBC WRC	Immanuel Lutheran Church	238
WRC	Wayne Radio Co	217
WREC	WREC, Inc	
WRES	H. L. Sawyer	217
WRHF	Wash. Radio Hospital FundWashington, D. C.	
WRHM	Rosedale Hospital, Inc	252
WRK WRM	Doron BrosHamilton, Ohio University of IllinoisUrbana, Ill.	205
WRMU	Atlantic Bdcasting Co	201
WRNY	Experimenter Publishing CoCoyetsville, N. Y.	309
WRR	City of Dallas, Tex.	353
WRRS	F. G. Leavenworth Racine, Wis.	
WRSC	The Radio Shop	205
WRST WRVA	Radiotel Mfg. Co., IncBay Shore, N. Y. Larus & Brother Co., IncRichmond, Va.	
WSAI	United States Playing Card CoCincinnati, Ohio	361
WSAJ	Grove City CollegeGrove City, Pa.	224
WSAN	Allentown Call Publishing Co. IncAllentown, Pa.	222
WSAR	Daughy & Welch Electrical CoFall River, Mass.	252
WSAX WSAZ	Zenith Radio Corp	204
WSAZ WSB	Atlanta Journal	476
WSBC	World Battery Co	232
		-

Radio Industry Standards

H. B. Richmond, of the engineering division of the Radio Manufacturers Association sends the following interesting information on standardization of radio products :

"Much confusion has formerly existed in the radio industry, because of two separate technical standards set up by two organizations within the industry. Each of these standards had been set up in good faith, and represented the accepted practice of its particular group.

"Radio has been phenomenal in its growth. It is, therefore, only natural that organizations within the trade should show a similar growth. Within a period of a few years the Radio Manufacturers' Association, which is the leading trade association of the industry, has grown from a dozen to three hundred members. It now has ten times the membership of any other manufacturers' trade association within the industry.

"Inasmuch as the Association now is so nearly 100% representative of the entire industry, it feels that any standardization work it may do will be truly representative of the industry. Under the direction of the Engineering Division, meetings are being held, at which not only are members welcome, but every interested manufacturer is invited. At these meetings all previous standards, regardless of their origin, are being reconsidered. Out of this previous duplication of effort, the RMA is drawing up, a new set of standards which, while sponsored by the RMA, will no longer be known simply as the RMA standards, but will be designated 'The Radio Industry Standards.' "

Chicago Radio Show

The sixth annual Chicago Radio Show, one of the most important milestones in the progress of the radio industry, will take place in the Coliseum from Monday, October 10, to Sunday, October 16, being open to the public each afternoon and evening. Jobbers and dealers will have special hours from 11 a. m. to 1 p. m.

The show will have an especial appeal to the public this year for several reasons. The Trade Show in Chicago last June gave the manufacturer the opportunity to get into contact with his distributors and the dealers. Now he can bend his every effort to make a display which will be primarily for the benefit of the general public. Coming so soon after the Dempsey-Tunney fight, when radio will reach

such a height in public interest, the show will be doubly interesting to the fan.

This year, too, the display of radio apparatus staged by the manufacturers will be backed up by the "Theater of Wireless Wonders" in which will be displayed the latest achievements in scientific research. These exhibits, or at least many of them. had their first public demonstration at the Radio World's Fair in New York.

The exhibits, which will be grouped on the balcony of the main exposition hall, will include devices by which the infinitismal atom can be measured, seen and even heard. Amplifiers which build up sound to millions of times its original volume will make flowers "talk" and other devices will touch them with a wireless ray which will instantly freeze them into brittleness.

Cold heat will be transmitted through the air and a cake of ice burned up before the eyes of the spectators. Another machine using 350,000 volts of electricity will send a ray at the speed of 150,000 miles an hour. Scientists will show how they measure one-ten-millionth of an inch.

J. Elliott Jenkins, radio engineer, is installing a model broadcasting station in the ballroom of the annex from where nearly a score of Chicago stations will give special programs for the benefit of their millions of listeners. Jack Nelson, pioneer announcer and station manager, has been placed in charge of arranging the programs to be given at the show and in co-ordinating the work taking part in the hook-up

Mayor William Hale Th cago and Lieutenant Gove ling of Illinois will take p ing exercises at the show. lander, who went to Atlant Illinois" and came back Joliet as "Miss America," a specially honored guest of ing the show.

U. J. Herrmann, who cago radio show when enough sets in the entire fill the Coliseum, is again the managing director of the exposition, and G. Clayton Irwin, Jr., is general manager.

Many jobbers and dealers in the middle west are planning to attend the Chicago show to see what developments have been achieved since the R. M. A. trade show held in Chicago in June.

> SEE NOVEMBER ISSUE FOR SUPERHET CIRCUIT WITH NEW FEATURES

Miss Lois De- ic City as "Miss to her home at is expected as	Mailine List Catalog No. 55
one evening dur-	POLK'S REFERENCE BOOK
started the Chi- there weren't community to	FOR DIRECT MAIL ADVERTISERS Shows how to increase your business by the use of Direct Mail Advertising, 60 page full of vital business facts and figures. Who where and how many prospects you have

Write for your FREE copy. R.L.POLK & CO., Detroit, Mich. 599 POLK DIRECTORY BUILDING Branches in principal cities of U. S.



RADIO AGE SUBSCRIPTION BLANK			
Radio Age, Inc. 500 North Dearborn Street, Chicago	\$2.50 A	A YEAR	
Gentlemen: Please enter my subscription for RADIO the	AGE, for one	year, beginning with	
Name			
Street Address			
CitySend cash. money order or draft	ate	10-27)	





Quick, easy tuning-more volume, clearness, with an X-L VARIO DENSER in your circult. Endorsed by experts, specified in all latest and best hook-ups. stability

MODEL "N" - Micrometer adjustment easily made, assures exact oscillation con-trol in all tuned radio frequency circuits. Neutrodyne, Roberts 2-tube, Browning-Drake, Silver's Knockout, Capacity Range 1.8 to 20 Mid. Price \$1.00.



0-page

erence

Dook

1.8 to 20 Mid. Price \$1.00. MODEL "G"—Obtains the proper grld capacity on Cockaday circuit filter and In-termediate frequency tuning in super-heterodyne and positive grld bias in all sets. Capacity rarge. Model G-1 .00002 to .0001 Mfd. Model G-5 .0001 to .0005 Mfd. Model G-10 .0003 to .001 Mfd. Price each with grid clips \$1.50. X-L PUSH POST—Push It down with your thumb. In-sert wire. remove pressure, wire 1s firmly held. Vibra-tions will not loosen, releases instantly. Price each. 15c Also in strlp of 7 on black panel marked in white. Price \$1.50. FREE-New, pp-to-date book of wiring disgrams showing nes of regency circuit, and in other popular book-ops. Write today. X-1 RABOID LABRORATORUS

X-L RADIO LABORATORIES 2424 N. Lincoln Ave., Chicago, III.

WSBF	BroadcastersSt. Louis, Mo. 441	WTAC	Worcester Telegram
WSBT	South Bend TribuneSouth Bend, Ind. 238	WTAL	Toledo Broadcasting Co
WSDA	City TempleNew York, N. Y. 227	WTAM	Willard Storage Battery CoCleveland, Ohio 400
WSEA	Virginia Beach Broadcasting CoVirginia Beach, Va. 219	WTAO	Gillette Rubber Co
WSIX	638 Tire & Vulc. CoSpringfield, Tenn. 213	WTAR	Reliance Electric CoNorfolk, Va. 275
WSKC	World's Star Knitting Co		Richmond Harris & CoBatavia, Ill. 275
WSM	Nashville Life & Accident Ins. CoNashville, Tenn. 341	WTAW	A. & M. Coll. of TexasCollege Sta., Texas 309
WSMB	Saenger Amuse. CoNew Orleans, La. 322	•	Williams Hardware CoStreator, Ill. 322
WSMK	S. M. K. Radio Corp. Dayton, Ohio 297		Travelers Insurance Co
WSOE	School of Engineering		
	Union Course Laboratories	WTRL	Technical Radio LaboratoryMidland Park, N. J. 207
WSRO	Harry W. Fahrlander	WWAE	L. J. Crowley
		WWJ	Evening News Assn
	Tremont Temple Bap. Church		
WSUI	State University of Iowa	WWL	Loyola UniversityNew Orleans, La. 275
WSVS	Seneca Vocational SchoolBuffalo, N. Y. 205	WWNC	Chamber of Commerce
WSYR	Clive B. MeredithSyracuse, N. Y. 252	WWRL	Woodside Radio LaboratoriesWoodside, N. Y. 268
	Ill. Stock Medicine CorpQuincy, Ill. 236	WWVA	John C. Strobel, JrWheeling, W. Va. 389

Dominion of Canada

CFAC	Calgary HeraldCalgary, Alta. 434	CKCD	Vancouver Daily Province
CFCA	Toronto Star Pub. & Prtg. Co		Leader Pub. Co
		CKCK	
CFCF	Marconi Wireless Teleg. Co., (Ltd.) Ca. Mont., Que. 411	CKCL	Dominion Battery Co
CFCH	Abitibi Power & Paper Co. (Ltd.) Iroquois Falls, Ont. 500	CKCO	Ottawa Radio Association
CFCK	Radio Supply CoEdmonton, Alta. 517	CKCX	Int'l Bible Students Ass'nToronto 291
CFCN	W. W. Grant (Ltd.)	CKFC	First Congregational ChurchVancouver, B. C. 411
CFCR	Laurentide Air ServiceSudbury, Ont. 410	CKNC	Canadian National Carbon Co
CFQC	The Electric Shop (Ltd.)	CKOC	Wentworth Radio Supply Co
CFRC	Queens University	CKY	Manitoba Tel. System
CFXC	Westminster Trust CoWestminster, B. C. 291	CNRA	Canadian National Railways
CFYC	Commercial Radio (Ltd.)Vancouver, B. C. 411	CNRC	Canadian National Railways
CHCS	The Hamilton Spectator	CNRE	Canadian National RailwaysEdmonton, Alta. 517
CHIC	Northern Electric Co	CNRM	Canadian National Railways
CHNC	Toronto Radio Research Society	CNRO	Canadian National RailwaysOttawa, Ont. 434
CHUC	International Bible Ass'nSaskatoon, Sask. 329	CNRQ	Canadian National RailwaysQuebec, Que. 341
CHXC	R. Booth, JrOttawa, Ont. 434	CNRR	Canadian National Railways
CHYC	Northern Electric CoMontreal, Que. 411	CNRS	Canadian National Railways
CJCA	Edmonton JournalEdmonton, Alta. 517	CNRT	Canadian National Railways
CJGC	London Free PressLondon, Ont. 329	CNRV	Canadian National RailwaysVancouver, B. C. 291
CKAC	La Presse	CNRW	Canadian National RailwaysWinnipeg, Man. 405

November Styles in Supers

The next issue of Radio Age will present a new group of constructional articles on superheterodyne circuits. Full details on how to assemble, with drawings, photographs and a specially interesting blueprint feature.

> How to build a super for A. C. tubes. How to make a seven-tube circuit (involving an entirely new method) How to make the Camfield 9-tube super. Other technical information of timely value. Complete corrected list of stations. Everyday Mechanics and Current Science.

Readers of Radio Age write to us every day praising our "bright little magazine" and reporting that they have built sets from our instructions with happy results. The November issue will be on the stands about Nov. 1, or send 30 cents in stamps to insure getting one.

> Radio Age 500 N. Dearborn Street Chicago

RADIO AGE for October, 1927



WALUNE LXXXVI-NO. 97

Public Welcomes News

-36 PAGES ATTANA TEN St.)* PRICE TWO CENT"

The problem of high cost gasoline has apparently been solved by a mysterious little device that can be installed in a few minutes on any car. With this device installed the saving in gasoline effected will be so great that the cost of gas, as compared with previous cost, will be even less than 11c. It is estimated that if every car were equipped with this invention, millions and millions of dollars would be saved a year. Autoists also report an immediate increase in power and pick-up when this device is installed. Instant starting is also noticed.

Motor Runs Much Smoother

Carbon forming disappears. The inventor claims that this is the outstanding automobile invention of the decade and has grounds for his claim.

Thousands of motorists have already equipped their cars. They report mileage tests that seem almost unbelievable. Thirty, forty and more miles on a gallon is nothing unusual. Motorists who have not already equipped their cars with this gas saver should get one just as soon as possible so that this season their gasoline bills will not worry them.



To sell the Whirlwind, you have to have one of the devices to show. We have arranged a plan that supplies you with this device free so that you can get out and take orders right off the jump. If you have a car, you can equip your own car and make the experiment first. Your experiment will make you so enthusiastic that it will make you a doubly successful salesman. If you have no car, just carry it with you. A newly invented device has actually made it possible for automobile owners to ride on 11c gas. This device, by utilizing air, cuts down the gas consumption amazingly. 11c gas is really a conservative estimate, as in many cases bona-fide reports have been received on cars running as high as

60 Miles on a Gallon of Gas

With the high cost of gasoline, this new Whirlwind device is the greatest thing of its kind ever discovered for auto owners. It is not an experiment, but the outcome of years of accurate tests. Car after car equipped with this marvelous device has shown amazing mileage tests.

This little device is worth its weight in gold, yet costs such a minimum sum that it pays for itself in just a short time in the gasoline it saves alone, not counting the more pleasurable driving it produces.

\$100 a Week Territory Open

When you sell a device that actually saves gasoline, you overcome the one big point that makes selling difficult—that is, sales resistance.

Every auto owner wants to save gasoline. The Whirlwind is so practical, so easily explained, that it does not require a high-pressure, experienced salesman to make big money introducing it. On the contrary, the less sales talk used, the more sales you make. The literature we supply and the device itself do the selling. All you do is to take the orders. Word-of-mouth advertising brings you tremendous repeat business. For those who can devote full time, this is a knock-out proposition. It means a sure road to independence with an ever increasing future. Auto registration shows the number of cars is increasing daily. Every new car in your territory is a prospect for you. We stand back of you 100% and supply constant sales helps to increase your business. When you get big enough to handle it, we then forward to you business in your territory that comes to us direct.

Even if you are not in a position to devote full time, the Whirlwind agency offers big possibilities to you. It is easily possible to make as high as \$20.00 in an hour with this device. It sounds like a lot of money, but it has been done and it can be done by you if you will just push it as actively as other salesmen have done.

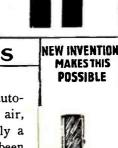
Big opportunities wait for no man, and this is a big opportunity. You have to decide, now, if you want to make some real money yourself supplying the demands for the livest agency item of the year. Here is your chance. Just fill in the coupon and mail it today.

FREE SAMPLE COUPON

WHIRLWIND CARBURETOR CO. 999-495-E. Third St., Milwaukee, Wis.

Gentlemen: I want to make big money supplying the demand for Whirlwind Carburetors. Please send me your free sample offer and full particulars of your sales proposition.

Name	
Local	
City	
County	••••••
State	



Whirlwind Carburetor Co., 999-495-E. Third Street, Milwaukee, Wisconsin

LASSIFIED ADVERTISEMENTS

If you have anything to buy or sell, don't overlook RADIO AGE'S classified advertisements.

The classified advertising rates are but four cents per word for a single insertion. Liberal discounts are allowed on six and twelve-time insertions, making rate of 3 and 2 cents a word per insertion respectively. Unless placed through an accredited advertising agency, cash should accompany all orders. Name and address must be included at foregoing rates. Minimum contract charge \$1.00.

All Classified ads for November issue must be sent in by Sept. 25.

AGENTS

RADIO AGENTS—Make Big Money—Easyl selling Mar-velous New Sets and Accessories. Buy frem factory at lowest prices. Get New Catalog with thousands et na-tionally advertised bargains. FREE Call Book. Write today. American Auto and Radio Co., Dept. 138, Ameri-can Radio Bidg., Kansas City, Mo.

AIRPLANES

SEND FOR free illustrations and plans of our won-derful two-place, companion type, small, high lift wing, menoplane, and information on how to build this ship, and be sure it will fly; also promeller illerature. Craw-ford Airplane Manufactory, 2225 American Avenue, Long Beach, California.

BOOKS AND MAGAZINES

Judge Lindsey's "companionate marriage" hoax ex-posedi Rich debatel Flays other "doctrinee". Exponent ISc. Orlando, Fla. Consigned: Newsdealers, Agents.

FREE-Two big New Magazines and information worth hundrede of dollars to you. Enclose 2s stamp. Sales-manager, Box 74-R. Beaver Dam. Wissensin.

What could be better than magazine subscriptions for elifts. Send stamp for our special list of subscrip-tion bargains. Midland Products, Deett. R. A., 524 Courtland Av., Park fildge, illinois.

Twentleth Century Boek of Receipts, Fermulas and processes, an 807 cloth bound book containing 10,600 preven formulas fer the manufacturer, workshop, labor-atory, office and home. Sent prepaid upon receipt of \$4.00. Scool dime for our 48 page exhibing of latest and best prastical, scientific mechanical and industrial books. Midland Products Ce., Dept. RA, 524 Courtiand Ave., Park Ridge, III.

BOYS

Boys get a three foot model aeroplane free. No sciling. Write for particulars. Aero Shop, 3050 Huribut Ave.,

Detroit, Michigan.

DOGS

BEAUTIFUL REGISTERED BULL PUPS \$15. Bull-dogs, 501 Rockwood, Dallas, Texas.

ELECTRICAL

ELECTRIC FUNI Seventy stunts, 110 volts, \$1. Cocut-ting, Campbell, Callf.

FORMULAS

20c—Any Fermula, 20c. "Hawkins," 215R Lasanimas, Celorado Springs, Colorado.

MISCELLANEOUS

NEUTRODYNE AND HETERODYNE ARE GOOD AS FAR AS THEY GO. THE BEST ONE TUBE SET FOR PYORRHEA IS 21-O-DINE (tooth-paste). SATIS-FACTION GUARANTEED. FIFTY CENT TUBES BY MAIL. IODINE PRODUCTS COMPANY, LAUREL. MISS.

"MUSIC Composed" to words, Bauer Bree., (formerly of Sousa's Band). Oshkesh, Wis.

GILLETTE STYLE Razor with 10 Biades 69e Prepaid. Loud Speaker \$3.89, Speaker Unit \$1.10 prepaid. Trans-former 25s, Mele Station A, New Haven, Conn.

PANEL ENGRAVING

SINGLE PANEL and medium quantity engraving of highest quality. Also panel drilling, meter cuteuts and machine engraving on small parts. Careful attention to single panels and special work. Write for price-list. A. L. Woody, 19 S. Wells Street. Chicago.

PERSONAL

LONELY HEARTS: Exchange letters: make lateresting new friends in eur jelly einb. Particulars fros. Eva Moore, Bex 508, Jacksonville, Fierida.

RADIO

EXTRA HEAVY Antonna wire 7 Ne. 18 \$1.50 100 feet. 17 No. 22 braided 3/8" wide \$2.00 100 feet all pre-paid. George Schuiz, Calumet. Michigan.

Radie Bosks-Construction of a medera Super Hetere-dyae Type Receiver including Testing and Operation \$1.06; Heeley's 222 Radie Cirsuit Designs. 267 pages. \$1.00; The ABC of Vacuum Tubes used in Radio Recep-tion 132 pages. 75 seats; Henley's Warkable Radie Re-ceivers 196 pages \$1.00; Experimental Wireless Statess 392 pages \$2.00; Wireless Telegraphy and Teleghony Simply Explained 154 pages \$1.00. Seat prepaid en re-ceipt of price. Send dime for our 45 page extaled of latest and best practical, scientific, mechanical and in-dustrial aceks. Midiand Products Ce., Dept. RA. 524 Courtland Ave., Park Ridge, Illinele.

SILIGON Transformar Steel cut to order .014", 10 lbs. 25 conts, 5 lbs. 30 conts, less than 8 lbs. 35 conts por 1b. 4 cubic inches to the lb. postage extra. At least % cash with order—balance C. 0. D. Bee. Ssholz, Calu-met. Michigan.

CONDENSERS. 890 VOLT FILTER. .1 mid 45e, .25 51e, .5 68e, 1, 75e, 2. \$1.20, 3, \$1.80, 4, \$2,40, 156 VOLT FILTER, 1, 51e, .25 60e, 5 75a, 1, \$1.85, 4 \$1.95, 3, \$2.76, 4, \$3.60. ELIMINATOR BLOCKS, \$2, 2, and \$ \$5.76, 2, 2, 8 and 1 \$8.15, 2, 8, 1 and \$6.60, 1, and -1 in series 90e. Many ether capaeities. Acme transfermers and chokes. THE RADIO GLUB, INC. La Porte. Ind.

Large Core 3-1 Audio Transformers \$1.50, Raythein "BH" Kit \$16.75, 50H-125 MA choke \$5.75, 30H-60MA shielded thoke \$2.25, 30H-85 MA choke \$2,50, 110V-50V Raytheen Transformer \$3.50, Write for spetial lists chokes, Transformers, Meters, etc. Radio Parts Sales Ce., Oranges, N. J.

Genuine RCA UV 202 5 watters, brand new in originai cartons. Can be used as transmitting tubes or power tube. Only \$2.25 each prepaid. Mitchell Radio Co., 3520 Sheridan Read, Chicago. III.

IVORY RADIO PANEL beats them all. Write fer FREE Sample. Ivorylite Radio Panel Co., 3330 Ave. G, Fort Wortb, Texas.

Complete kit fer 8-M 7 tube Super including every part --Panel, dials, etc. Guarantee new and perfect. First \$41.50. P. E. Chapman, 841 Preston, Philadelphia, Pa.

10% eff all standard radio apparatus laboratory tested radietren UV 201A's at only \$1.70. Pestage prepaid. Petste Radie Laboratories, Wauwatosa, Wiscensin.

METERS—CONDENSERS—"B" eliminator parts. Power transformers \$2.00 up. High grade ehokos \$2.25 up. Write for lists of specials. We can quete prices on any material you reguire. Radio Parts Sales Co., Orange, N. J.

CHOKES 100,—50, or 30 Henry 125 M. A. \$5.75, 30H, 50H, 85 M. A. \$2.75, 420V and 6V transformers \$4.00. 550V \$3.50. 280V—82.00. 5-1 Ratio Audio Transform-ers 10 for \$5.00. Write for lists. Radio Parts Sales Co., Orange, New Jersey.

RUBBER STAMPS

RUBBER STAMPS and eupplies. 20c per line. Cushion Mounted. Catalog for stamp. Newman & Son, Auburn, Nehraska

RUBBER STAMPSI Name, Address, two lines 25e. Three Lines 35e. C. Brush Company, Auburn, Nebraska.

SALESMEN WANTED

75 MILES ON I GALLON-New Molsture Gas Saver, Ali Cars. I Free. CRITCHLOW, A2-91, Wheaton, III.

STAMPS

1000 different \$1.00, 500 different 50e, 50 French colon-jals 14c, Kochler, 642 Meredith St., Dayton, Ohio.

100 foreign stamps & hinges free to appreval schil-cants; postage four cents. Bafs, 1135 Riverview Ave., Dayten, Ohio.

TYPEWRITERS

TYPEWRITERS, all standard makes, \$10 up. Fully Guaranteed. Free Trial. Write for COMPLETE lilus-trated lists. Northwestern Typewriter Exchange, 121 N. Francisco Ave., Chicage.

WANTED TO BUY

Full value paid for eld GOLD Jewelry, eliver er plati-num. Packages reterned if eur effor not satisfastery. Elaine Speelalty Cempany, 3330 Ave. G. Fort Worth, Texas.

Radio Age Classified Ads Bring Results

RADIO SET FREE, form magazine clubs among triends. Club list free. Spensorian Agenciee, Los Angeles, Brentwood Heigbts, California.

BUSINESS OPPORTUNITIES

PEOAN-Orange-Fig Greves "On the Guif", Monthiy payments. Guaranteed care. Big, quick returns. Sub-urban Orchards, Dept. R, Biloxi, Mississippi.

MAKE RADIO PANEL LAMPS. Inventer can supply necessary parts. Easily assembled. Reste on top of radio cabinet. Lights dlais. Information free. Sample Lamp \$1.25. Pestpaid. Robert Stevenson, Lancaster, Ohio.

LAND FREE if planted to bananas. Bananas bear a fuli crop the second year. \$5.00 monthly will plant five acres, which should pay \$1.500 profit annually. Reilable Companies will cultivate and market your bananas for i-3. Bananas ripen every day and you get your check every 90 days. For particulars address Jantha Planta-tion Co., Empire Building, Block 980, Pittsburgh, Pa.

FOR SALE—Patent en fountain mop and duster. I have party offerod to take five hundred dozen per month. Lester Doak, McMinnvlile, Tennessee.

87% at 30 Cycles.



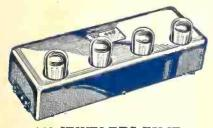
SM

In this standardized black shielding case are housed the famous 220 audio and 221 output transformers, 222 out-put, 230 push-pull input, 231 push-pull output, 325 fila-meat, 329, 329A and 330 power transformers, 331 Uni-choke and 332 condenser bank. And a new super-power full wave ABC supply transformer is on the way-type 328, at \$18.00. for one or two 216B or 281 tubes.



Silver-Marsball now offers two smaller size audio trans-ormers for replacement work in old sets, wherever price and size is a consideration. Type 240 audio transformer is equal or superior to the majority of high-grade audio transformers, but does not reproduce frequencies below 80 cycles to the extent that the famous 220 does. Its singlestage amplifier curve is shown a hove—in two stages, the 240°s afford practically the same 5000 cycle cut-off as do 230°s, although this is not evident in the single stage curve above. 241 output transformer offers the same low frequency compensation as type 221 and 222. Due to their small size, these transformers will fit in almost any of the older receivers, and once installed, will work wonders in tone quality improvement, for their per-formance nearly equals that of 220°s and 221's. Size 37-16° high, 21-4" wild; 25-5" deep, weight 2 lbs. 4 os. each. Price, 240 audio, 36.00, 241 output \$5.00.

Laurence Cockaday, for the preferred audio amplifie or the LC-28 receiver, uses two 240's and a 241 with a for the LC-28 recei S-M power supply!



440 JEWELERS TIME SIGNAL AMPLIFIER

The S-M 440 Amplifier is a three-stage tuned R. F. amplifier and detector completely wired and sealed in a copper and brass catacomb and tuned exactly to 112 K. C., the 2677 meter wavelength of the U. S. Naval Observa-tory Station at Arlington, (NAA).

tory Etation at Arlington, (NAA). Each of the four circuits of the amplifier is sectionally shielded. The selectivity is so great that interference from other wavelengths is impossible, while with large low resistance tuned air core transformers, hermetically sealed, the amplification is tremendous—bigher than that of any 3-state long wave amplifier that, can be constructed from standard parts today. The 440 simplifies receiver construction and eliminates all guess-work in transformer matching. Price \$35.00.

T 30 cycles, an S-M 220 audio transformer in a standard amplifier circuit gives 87% of the amplification obtained at 1000 cycles, while its curve is substantially flat from 100 to 1000 Above 2000 cycles, the curve for a single stage falls off graducvcles. ally, while in a standard two stage amplifier circuit, the curve is substan-

tially flat up to 5000 cycles above which frequency it falls off rapidly to keep static, heterodyne squeals and "set noise" at a minimum. The above paragraph sums up at once the desirable characteristics of an

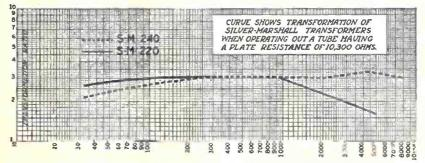
audio amplifier for realistic recreation of broadcast programs, and the actual performance of S-M audio transformers. It is just this fact that has made 220's the choice of over half of the designers of the new 1927-28 circuits, for engineers know that the short cut to the finest of quality is to use S-M audios. Experienced fans know this too, as is proven by the fact that 220's have outsold every other transformer in their class by a wide margin for over a year. And S-M audios are signally favored by being used in more broadcasting stations than any other types. WCAE, WBBM, WEBH, KFCR, WTAQ, KGDJ, WLBF and many others. WCFL, the "Voice of Labor", checks quality of all programs with them. Nathaniel Baldwin, Inc., famous speaker experts, test with 220's and 221's.

Your guarantee of quality is to use S-M 220's and 221's in every circuit you build, and you'll find that over half the popular 1927 and 1928 circuits will give you just this same guarantee of quality. But S-M promises unconditionally that you can improve any set by using 220's and 221's, and backs the promise by the offer of your money back if 220's and 221's don't give you more satisfactory quality than you've ever heard before.

The 220 audio is the biggest value on the market, and its performance measures up to its 4 pound size. It contains more steel and copper than any other transformer-the measure of transformer merit. Price \$8.00.

221 output transformer not only protects loud speakers against power tube plate currents, but compensate low frequencies for all loud speakers. Price \$7.50, or with cord and tip jacks, No. 222, \$8.00

230 push-pull input and 231 push-pull output transformers are priced at \$10.00 each.



The New Shielded Six Is Ready!

The Improved Shielded Six is ready, the very latest model of this excellent receiver which has over a year of successful and satisfying performance to its credit. The Improved model has has over a year of successful and satisfying performance to its creat. The improved model has vasily increased selectivity, greater distance getting ability, and the same fine tone that has made almost every builder say of the original "That's the finest set I've ever heard!"


This year the Six offers the additional possibilities of push-pull amplification with 210 tubes for the man who wants the utmost. All in all, the Six deserves the reputation as the finest tuned R. F. kit you can buy, equalled only by \$200 to \$400 factory built sets. Yet it's priced at but \$95.00 for the complete kit, or \$142.00 assembled, in cabinet, and guaranteed to satisfy you. S-M will be glad to tell owners how last year's model can be converted to the Improved Six, or push-pull 210 amplification installed with simple changes.

We can't tell you the whole story of new S-M develop-ments, so if you'll just fill in the coupon, and mail it with 10 cents to cover postage. we'll send you free more up-to-the-minute advance radio information than you could huy in a text book.

Dents, so if you il Just hi in the coupon, and mai it with O cents to cover postage. we'll send you free more up-to- he-minute advance radio information than you could uy in a text book.	Silver-Marsball, Inc., 850 West Jackson Blvd., Cbicago, Ill. Please send me information on new S-M develop
SILVER-MARSHALL	ments, for which I enclose 10 cents.
850 West Jackson Boulevard CHICAGO, U.S. A	Address.

Southen the crown stands or falls

You're there with a Crosley ..."



The BANDBOX A 6 Tube Receiver of unmatchable quality at

Many features of this set have been found heretofore only in the most expensive radio. Since Crosley is licensed to manufacture under nearly all important radio patents, this combination with Crosley leadership and experience naturally produced an amazing radio, the remarkable value of which can be judged by the following features incorporated and by seeing it and hearing it at your dealers.

ing it at your dealers.
1. Completely shielded coils, condensers and wiring. 2. Acuminators for sharper tun-ing. 3. Completely balanced genuine neu-trodyne. 4. Volume control. 5. Single tuning knob. 6. Illuminated dial. 7. Single cable outside connections. 8. Designed for easy installation in consoles. 9. Beautiful frosted brown crystalline finished cabinet. AC model using new R.C.A. AC tubes and work-ing directly from electric light socket through Crosley Power Converter is \$65. Power Con-verter \$60 extra. Hear this wonderful new con-tribution to the enjoyment of radio. If you

tribution to the enjoyment of radio. If you cannot find one of the 16,000 Crosley dealers near you, write Dept. 63 for his name and literature.

The Crosley Radio Corporation: Folks who buy radio are visily in-terestly. Why don't you go to man discutters not taking the sol of doctors and equides words What's about in our form that is an and the "shieldor" business anyway. Yours truly. Fobse Supply Co., Seattle, Wash. The Crosley Radio Corporation:

Shielding is necessary in a modern radio receiver. The more sensi-tive the set is, the more you need it. Some sets are merely housed

APPROVED CONSOLES

CONSOLES Selected by Powel Cross-ley, Jr., as ideal, acous-tically and mechanically for the installation of the Crosley "Bandbox" Genuine Musicane built in. Crosley dealers secure them from their jobbers through H. T. DOPEPTS CO.

H. T. ROBERTS CO. 914 S. Michigan Ave., Chicago, Ill.

Sales Agents for Ap-proved Console Factories

Showers Brothers Com-pany The Wolf Mfg. In-dustrice

\$65

\$85

Prices slightly higher west of

the Rocky Mountains

\$35



in a metal case. This helps to keep strong local signals from break-ing through, but it is even more important to keep them where they belong after you get them the proper way from the antenna.

A set has tubes, condensers and doils. Here is a coil. The lines around it are the magnetic field. You know the earth's magnetic field will work a com-pass down in a mine, or up in a plane (it certainly worked for Lindbergh) and the fields around unshield-ed coils get all mixed up and the set howles and squeals and has to be choked off by turning down the filaments in the tubes.

Now if the coils are housed in copper shields the fields can't mess each other up, and the tubes can do a real job of amplity-ing. The coils in Crosley sets have these copper shields, and there isn't anything better.

Then there are the condensers, and if it wasn't for the shield around them, the fields would act like those in the coils, and the results would be just as bad, or worse.

TWO COILS

It isn't enough to shield the coils and the condensers, because even the wiring of the set has fields around it. This too is shielded, as it isn all real-by high grade over sets. Of course, it's all in know-it, but that's why Crosley sets can be as good as the best without costing half as much.

东美东美东 Croeley is licensed to manufacture under patents of the Radio Corporation of America and associate companies, also The Haseline Corporation and Lateur Corporation. DENSERS PROPERLY HOUSED





66

1 M P ROVED M USICONES MUSICONES Musicones improve the reception of any perfect affinities in beauty and re-productive effec-tiveness for Crooley Radios. A (ill-table model, with broom mahogany finish stands 86 inches high. 87.50 — Jé-inch Super-Musicones as pic-tured abore with "Bandbor", \$12.76 — 12-inch Ultra-Musicone, 89.76.